

City Research Online

City, University of London Institutional Repository

Citation: Anand, S.S., Hawkes, C., de Souza, R., Mente, A., Dehghan, M., Nugent, R., Zulyniak, M.A., Weis, T., Bernstein, A.M., Krauss, R.M., et al (2015). Food Consumption and its Impact on Cardiovascular Disease: Importance of Solutions Focused on the Globalized Food System A Report From the Workshop Convened by the World Heart Federation. Journal of The American College of Cardiology, 66(14), pp. 1590-1614. doi: 10.1016/j.jacc.2015.07.050

This is the accepted version of the paper.

This version of the publication may differ from the final published version.

Permanent repository link: https://openaccess.city.ac.uk/id/eprint/14588/

Link to published version: https://doi.org/10.1016/j.jacc.2015.07.050

Copyright: City Research Online aims to make research outputs of City, University of London available to a wider audience. Copyright and Moral Rights remain with the author(s) and/or copyright holders. URLs from City Research Online may be freely distributed and linked to.

Reuse: Copies of full items can be used for personal research or study, educational, or not-for-profit purposes without prior permission or charge. Provided that the authors, title and full bibliographic details are credited, a hyperlink and/or URL is given for the original metadata page and the content is not changed in any way.

 City Research Online:
 http://openaccess.city.ac.uk/
 publications@city.ac.uk



HHS Public Access

Author manuscript *J Am Coll Cardiol*. Author manuscript; available in PMC 2016 April 06.

Published in final edited form as:

J Am Coll Cardiol. 2015 October 6; 66(14): 1590–1614. doi:10.1016/j.jacc.2015.07.050.

Food Consumption and its impact on Cardiovascular Disease: Importance of Solutions focused on the globalized food system:

A Report from the Workshop convened by the World Heart Federation

Sonia S. Anand^{1,2,*}, Corinna Hawkes^{3,*}, Russell J. de Souza⁴, Andrew Mente², Mahshid Dehghan², Rachel Nugent⁵, Michael A. Zulyniak¹, Tony Weis⁶, Adam M. Bernstein⁷, Ronald Krauss⁸, Daan Kromhout⁹, David J.A. Jenkins^{10,11}, Vasanti Malik¹², Miguel A. Martinez-Gonzalez¹³, Dariush Mozafarrian¹⁴, Salim Yusuf², Walter C. Willett¹², and Barry M Popkin¹⁵

¹Department of Medicine, McMaster University, Hamilton, Ontario, Canada ²Population Health Research Institute, Hamilton Health Sciences and McMaster University, Hamilton Ontario ³Centre for Food Policy, City University, London ⁴Department of Clinical Epidemiology and Biostatistics, McMaster University, Hamilton, Ontario, Canada ⁵Department of Global Health, University of Washington, Seattle ⁶Department of Geography, University of Western Ontario ⁷Center for Lifestyle Medicine, Cleveland Clinic, Lyndhurst, Ohio ⁸Children's Hospital Oakland Research

No funding and conflicts of interest exist among the authors related to this paper.

DUALITY OF INTEREST STATEMENT

Dr. Ronald Krauss reports holding grants from the US National Dairy Council and the Almond Board of California. Dr. Miguel Martinez reports a research contract with Danone to support research on yogurt in the SUN cohort, and a departmental grant from the International Nut Council

Dr. Russell de Souza reports serving as an external resource person on *trans* and saturated fats to the World Health Organization's Nutrition Guidelines Advisory Group.

Dr. David Jenkins reports serving on the Scientific Advisory Board of Unilever, Sanitarium Company, California Strawberry Commission, Loblaw Supermarket, Herbal Life International, Nutritional Fundamental for Health, Pacific Health Laboratories, Metagenics, Bayer Consumer Care, Orafti, Dean Foods, Kellogg's, Quaker Oats, Procter & Gamble, Coca-Cola, NuVal Griffin Hospital, Abbott, Pulse Canada, Saskatchewan Pulse Growers, and Canola Council of Canada; receiving honoraria for scientific advice from the Almond Board of California, International Tree Nut Council Nutrition Research and Education Foundation, Barilla, Unilever Canada, Solae, Oldways, Kellogg's, Quaker Oats, Procter & Gamble, Coca-Cola, NuVal Griffin Hospital, Abbott, Canola Council of Canada, Dean Foods, California Strawberry Commission, Haine Celestial, and Alpro Foundation; being on the speakers panel for the Almond Board of California; receiving research grants from Loblaw Brands Ltd, Unilever, Barilla, Almond Board of California, Solae, Haine Celestial, Sanitarium Company, Orafti, International Tree Nut Council, and Peanut Institute; and receiving travel support to attend meetings from the Almond Board of California, Unilever, Alpro Foundation, and International Tree Nut Council, Canadian Institutes for Health Reseach, Canada Foundation for Innovation, and the Ontario Research Fund. Dr. Jenkins receives salary support as a Canada Research Chair from the federal government of Canada. Dr Jenkins' wife is a director of Glycemic Index Laboratories, Toronto, Ontario, Canada.

Corresponding author: Barry M. Popkin, W. R. Kenan, Jr. Distinguished Professor, School of Public Health, Carolina Population Center, University of North Carolina, 137 E. Franklin St., Chapel Hill, NC 27516, Phone: 919-962-6139, Fax: 919-966-9159, popkin@unc.edu.

^{*}Contributed equally to this manuscript

The 2014 Consensus Conference on Nutrition was held May 14–16, 2014 at The Population Health Research Institute - 20 Copeland Avenue, Hamilton, Ontario, Canada.

Dr. Dariush Mozzafarrian reports being on the scientific advisory board of Unilever North America; and ad hoc honoraria or consulting from Bunge, Nutrition Impact, Amarin, Astra Zeneca, and Life Sciences Research Organization.

Dr. Barry Popkin has received funding to speak on SSB behaviors globally from Danome water research center at two international conferences in the past 5 years and was a co-investigator to a water vs SSB RCT funded by this same organization to the Mexican National Institute of Public Health in Cuernevaca.

Drs. Sonia Anand, Adam Bernstein, Vasanti Malik, Walter Willett, Salim Yusuf, Andrew Mente, Corrina Hawkes, Rachel Nugent, Tony Weis, Michael Zulyniak, Daan Kromhout, and Mahshid Deghan declare no duality of interest in relation to the contents of this paper..

Institute, Oakland, California ⁹Division of Human Nutrition, Wageningen University, The Netherlands ¹⁰Department of Nutritional Sciences, Faculty of Medicine, University of Toronto ¹¹Clinical Nutrition & Risk Factor Modification Center, St. Michael's Hospital, Toronto, Ontario, Canada ¹²Department of Nutrition, Harvard School of Public Health, Boston, Massachusetts ¹³Departmento de Medicina Preventiva y Salud Publica, Universidad de Navarra, Spain ¹⁴Friedman School of Nutrition, Science & Policy, Tufts University, Boston, Massachusetts ¹⁵Department of Nutrition, School of Public Health, University of North Carolina Chapel Hill

Abstract

Major scholars in the field, based on a 3-day consensus, created an in-depth review of current knowledge on the role of diet in CVD, the changing global food system and global dietary patterns, and potential policy solutions. Evidence from different countries, age/race/ethnicity/ socioeconomic groups suggest the health effects studies of foods, macronutrients, and dietary patterns on CVD appear to be far more consistent though regional knowledge gaps are highlighted. There are large gaps in knowledge about the association of macronutrients to CVD in low- and middle-income countries (LMIC), particularly linked with dietary patterns are reviewed. Our understanding of foods and macronutrients in relationship to CVD is broadly clear; however major gaps exist both in dietary pattern research and ways to change diets and food systems. Based on the current evidence, the traditional Mediterranean-type diet, including plant foods/ emphasizing plant protein sources, provides a well-tested healthy dietary pattern to reduce CVD.

Keywords

diet; food consumption; low and middle income countries; food system; cardiovascular disease; climate change

I. INTRODUCTION

There is much controversy surrounding the optimal diet for cardiovascular (CV) health. Data relating diet to cardiovascular diseases (CVDs) has predominantly been generated from high-income countries (HIC), but over 80% of CVD deaths occur in low- and middle-income countries (LMIC). Relatively sparse data on diet and CVD exist from these countries though new data sources are rapidly emerging (1,2). Non-communicable diseases (NCDs) are forecasted to increase substantially in LMIC because of lifestyle transitions associated with increasing urbanization, economic development and globalization. The Global Burden of Disease study cites diet as a major factor behind the rise in hypertension, diabetes, obesity, and other CVD components (3). There are an estimated over 500 million obese (4,5) and close to 2 billion overweight or obese individuals worldwide (6). Furthermore, unhealthy dietary patterns have negative environmental impacts, notably on climate change.

Poor quality diets are high in refined grains and added sugars, salt, unhealthy fats and animal-source foods; and low in whole grains, fruits, vegetables, legumes, fish and nuts. They are often high in processed food products – typically packaged and often ready to consume – and light on whole foods and freshly-prepared dishes. These unhealthy diets are

In this paper, we summarize the evidence relating food to CVD, and the powerful forces that underpin the creation of modern food environments -- what we call the global food system -to emphasize the importance of identifying systemic solutions to diet-related health outcomes. We do this in the context of increasing global attention to the importance of improving food systems by the international development and nutrition community (9–11). While the "food system" may feel remote to a clinician sitting in an office seeing a patient, its impacts on the individuals they are trying to treat are very real. The paper is based on a World Heart Federation international workshop to review the state of knowledge on this topic. This review of diet, dietary patterns and CVD is not based on new systematic reviews or meta-analyses but represents a careful review of many published meta-analyses, seminal primary studies, and recent research by the scholars who participated in the Consensus conference.

The paper presents: 1) an overview of the development of the modern, globalized food system and its implications for the food supply; 2) a consensus on the evidence relating various macronutrients and foods to CVD and its related comorbidities, and 3) an outline of how changes to the global food system can address current diet-related public health problems, and simultaneously have beneficial impacts on climate change.

II. THE CHANGING FOOD SYSTEM AND FOOD SUPPLY AND IMPLICATIONS FOR DIETS AND THE ENVIRONMENT

The development of the modern, globalized food system

Food systems were once dominated by local production for local markets, with relatively little processing before foods reached the household (see Supplementary Box 1) (12). In contrast, the modern food system is characterized by a global web of interactions between multiple actors from farm to fork, geared towards maximizing efficiency to reduce costs and increase production (Figure 1). The major actors who control this system have changed dramatically in HIC and LMIC, as described below (13).

The shift to a global food system started in the US and other high income industrialized countries, and was driven initially by government investment and intervention in markets, infrastructure and research intended to raise farm-sector productivity. Building on actions taken in the late 19th century (14), policies on agricultural research and supporting on-farm production introduced in the 1930–60 period in the US (14) and Europe focused on few major crops, particularly grains (e.g., wheat, corn, rice), oilseeds (e.g., soybeans), livestock (e.g., pigs, poultry, and cattle) and critical cash crops, especially sugar cane and other sources of sugar (15–18). State intervention in most LMICs, took a different form, such as policies to subsidize food, taxes on agricultural producers; and systems to control the supply and marketing of key commodities (19–22). The 1960s also saw the start of significant agricultural transformation in LMIC, with the "Green Revolution" in which focused on increasing productivity of corn, rice and wheat.

These investments and changes in production systems were designed to make calories from staples (e.g., wheat, corn, rice) cheaply available, in order to simultaneously address hunger in LMIC and national food insecurity in HICs (23). In addition to vastly increasing the calorie supply, the ensuing productivity boom also provided the basis of cheap feed for livestock and cheap inputs for processed foods, in turn creating incentives for the growth of manufacturers of processed foods (24). This coincided with huge technological innovations in food processing, (24–28), the rise of to mass marketing to persuade consumers to eat more, supermarket retailing and fast food (29) (30), As a result of these changes, the transformation of raw commodities into food and the distribution of consumable food items beyond the farm gate has become far more important (31). Today integration and control of our farm to fork food supply by major agribusinesses, food manufacturers, retailers, food service companies is more the rule that the exception (13). Meanwhile, production of less processed foods such as coarse grains (e.g., millet, sorghum), roots, tubers, and legumes has declined (32,33) while animal source food production grown dramatically (34).

Figure 2 sets out the stages of change involved in leading to this modern food system. This model has spread unevenly to most LMIC (35–37). Many countries retain various forms of state intervention in agriculture and food systems (18,38–41), but policies to liberalize trade and private sector investment have revolutionized the entire sector in many regions (13,42). Retailing has been transformed in LMIC through the growth of supermarkets (18,38–41). While this process originated with companies in industrialized countries looking for growth in foreign markets, companies based in LMICs are now also investing back into HICs.

Dietary impacts

The way people eat has changed greatly across the globe; moreover the pace of change in LMIC's is quickening. Snacking and snack foods have grown in frequency and number (43–48); eating frequency has increased; away-from-home-eating in restaurants, in fast food outlets, and from take-out meals is increasing dramatically in LMIC; both at home and away-from-home-eating increasingly involve fried and processed food (47,49); and the overall proportion of highly processed food in diets has grown (50,51).

These changes in the global food system coupled with these food behavior shifts have enabled some critical changes to the global food supply, all with dietary implications. First is the shift to refined carbohydrates – refined grains and added sugars. Rapidly increasing production of starchy staples combined with processing technologies mean that refined flour is increasingly dominant in diets. White bread, for example, once rarely consumed in Latin America, became widespread after the introduction of high-yield wheat varieties. In Asia, white rice became dominant as a staple over legumes and coarse grains, with a more recent trend being rapidly rising consumption of instant noodles as a staple (52,53). Since 1964, average total carbohydrate intake in the US has increased from about 375 g/d to 500 g/d (from 2 to 6 kg/year of ready-to-eat cereals), but the percent of carbohydrate that is fiber has not substantially changed over this time, reflecting increased refined carbohydrates and sugar sweetened beverages (SSBs) is high in HIC (54). In the 1985 to 2005 period extensive added sugar intake occurred across HIC (55) but more recently large increases have occurred in LMIC, particularly in consumption of sugar-sweetened beverages and processed

foods (56–59). Today in the US packaged and processed food supply over 75% of foods have some form of added sugar (60). With urbanization there is some evidence to show that refined carbohydrate consumption is increasing, whereas consumption of traditional grains (i.e. millet, maize) is decreasing in LMIC (61,62).

A second key change has been the increasing intake of vegetable oils, including processed vegetable oils, and a decline in consumption of animal fats (2,63). This was initially driven by rising production of soybeans in the US, later in Argentina and Brazil, and then palm oil in East Asia. Oilseeds are now among the most widely traded crops, and are also processed to create margarines and vegetable shortenings and into partially hydrogenated fats and bleached deodorized oils for use in processed foods, (see also Supplementary Box 2). Between 1958 and 1996, a major global shift occurred in the amount and types of available fats, with soybean, palm, and rapeseed/canola oils replacing butter, tallow, and lard. In 1958–1962, soybean, palm, and rapeseed/canola oils represented 20% of the 29 million metric tons of fat produced globally/year, while butter, lard, and tallow represented 37%. By 1996–2001, these oils accounted for 52% of the 103 million metric tons of fat produced globally/year, while butter, lard, and tallow contributed 20% (64). This has implications for consumption of fatty acids. Palm oil (deodorized) has become an increasing source of saturated fatty acids; and partially hydrogenated fats are the main source of trans-fatty acids Between 1990 and 2010, global saturated fat, dietary cholesterol, and trans-fat intakes remained stable (trans-fats going down in HIC and up in LMIC), while n-6, seafood n-3, and plant n-3 fat intakes each increased (65). Vegetable oil consumption remains two times higher in HIC than in LMIC. However, *trans*-fat consumption is very high in many LMIC while decreasing markedly in HIC. In India, for example, vanaspati, a vegetable ghee used in bakery products, fried snacks and foods sold by street vendors is a leading source of trans-fats, as is bakery shortening. In 75 countries representing 61.8% of the world's adult population, global saturated fat consumption was $\approx 9\%$ of energy; though considerable variation existed across countries (range: 2 to 28%). Country-specific omega 6 consumption ranged from ≈ 1 to 13% (global mean: 6%) of energy; *trans*-fat consumption ranged from ≈ 0.2 to 6.5% (global mean: 1%) of energy; dietary cholesterol consumption ranged from \approx 97 to 440 mg (global mean: 228 mg) per day; seafood n-3 ranged from \approx 35 to 3,886 mg (global mean: 163 mg) per day; and plant n-3 ranged from $< \approx 100$ to 5,542 mg (global mean: 1,371 mg) per day (65).

A third key change has been the increasing global consumption of meat, which has been made economically feasible by subsidized production of crops for animal feed – most importantly corn and soybeans (soybean oil is a byproduct of soymeal production for animals) (66–69). At very low levels of intake animal food consumption may not induce harm, providing high quality protein and iron, whereas excess animal food intake in HIC may be linked to adverse health outcomes, particularly from processed meats (70). Meat consumption has increased considerably worldwide, and there is substantially greater production of meat in HIC than in LMIC (71). North and South America, Europe, and Australia/New Zealand have the highest meat intake, whereas Asia and Africa have the lowest (72,73). Processed meats (which refers to post-butchering modifications of foods

such as curing, smoking, or addition of sodium nitrate), account for a modest proportion of all meat consumed in HIC (unpublished data from the PURE study) (71).

Dietary consumption patterns of other protein sources have been mixed. Between 1973 and 1997, dairy consumption per capita (kg) increased in LMIC by ~48% and is projected to almost double (93% increase) by 2020. On average, fish consumption is 2 to 3 times higher in HIC than LMIC (74), although with marked heterogeneity within income categories. China has the highest per capita consumption of fish in the world, followed by Oceania, North America, and Europe (74). Globally, although there has been little or no increase in sea fish consumption per capita since the 1960s, catches per year have risen exponentially (75) and freshwater fish intake has intake has increased during this time (71). Eggs are similarly consumed in higher quantities (2–6 times) in HIC relative to LMIC, with a 14% decline in consumption in HIC observed between 1980-2000, and no change was observed in LMIC (76). The consumption of legumes declined in the US from 1960 and into the 1980's, with reduced consumption patterns observed globally (8). Relatively, HIC such as Canada, US, and Western Europe, tend to consume the lowest quantities of legumes per capita in the world, whereas LMIC within Africa and India consume the greatest quantities of legumes, along with certain South American countries where beef is uncommon, such as Colombia and Peru (77-79). Globally, pulse consumption has decreased since 1961, from \approx 9.5 kg/person/year in 1961 to 6.5 kg/person/year in 2006. In LMIC countries pulses contributed $\approx 4\%$ of energy to the diets, and just 1% of energy to diets of HIC (80). Total production of tree nuts in 2012 was 3.5 million metric tons, a 5.5% increase from 2011. World consumption of tree nuts in 2011 exceeded 3 million metric tons (81).

A fourth key change is the marked growth of purchases of all packaged foods and beverages (all categories of processing). This process is accelerating across all LMIC markets (13,82,83). For example, 58% of calories consumed by Mexicans come from packaged foods and beverages, which is similar throughout the Americas (83) and even with the US (66%) (65,84). The proportion for China is 28.5% and rising rapidly (36,82,83). The component that is "ultra-processed" – ready to eat, of snack, foods – varies depending on the method of measurement but is increasing wherever it is studied at all income levels (50,85,86). The shift to ultra-processed foods has not just affected the food available for consumption but also the way food is consumed (87). The way people eat has changed greatly across the globe and the pace of change is quickening. Snacking and snack foods have grown in frequency and number (43–48); eating frequency has increased; away-fromhome-eating in restaurants, in fast food outlets, and from take-out meals is increasing dramatically in LMIC; both at home and away-from-home-eating increasingly involve fried and processed food (47); and the overall proportion of highly processed food in diets has grown (50,51).

A fifth trend noted above in relation to the added sugar change is the shift in the way LMIC are experiencing a marked increase in added sugar in beverages. In the 1985 to 2005 period extensive added sugar intake occurred across HIC (55) but more recently large increases have occurred in LMIC's, particularly in consumption of sugar-sweetened beverages and ultra-processed foods (56–59). Today in the US packaged and processed food supply over 75% of foods have some form of added sugar (60).

In addition, fruit and vegetable intake has remained inadequate. Fruit and vegetable consumption is substantially higher in HIC compared to LMIC (88). Analysis of 52 LMIC countries taking part in the World Health Survey (2002–2003) (89) found that low fruit and vegetable consumption (i.e., less than 5 fruits and vegetables per day) prevalence ranged from 36.6% (Ghana) to 99.2% (Pakistan) for men and from 38.0% (Ghana) to 99.3% (Pakistan) for women. Overall, 77.6% of men and 78.4% of women consumed less than the minimum recommended five daily servings of fruits and vegetables. In the US, 32.6% of adults consumed fruit two or more times per day and 27.2% ate vegetables three or more times per day (90). In 2012, 40.6% of Canadians aged 12 and older, reported consuming fruit and vegetables five or more times per day (91).

While all of these changes across LMIC display great heterogeneity (92), the global food system has clearly reached all corners of the LMIC urban and rural sector and major shifts in diets appear to be accelerating.

Implications for environmental impacts

The modern food system is a major force in a range of serious environmental problems, including climate change [as a leading source of greenhouse gas (GHG) emissions, including carbon dioxide, methane, and nitrous oxide], the loss of biodiversity, the strain on freshwater resources, and the release of persistent toxins, excess nitrates and phosphates (from fertilizer and concentrated livestock operations, causing widespread problems of eutrophication), and animal pharmaceutical residues into waterways (12,93–95).

The major causes are beef and other large animals for GHG and the metabolic losses associated with shifting the product of nearly one third of the world's arable land to concentrated animals, which effectively magnifies the resource budgets and pollution loads of industrial monocultures (34). The expansion of low-input agriculture and extensive ranching are also major factors in deforestation, which bear heavily on both climate change (as carbon is released from vegetation and soils and sequestration capacity diminishes) and biodiversity loss.

In addition to being a major force in many environmental problems, world agriculture is also extremely vulnerable to climate change, biodiversity loss, declining freshwater availability, and the inevitable limits of non-renewable resources (e.g., fossil energy, high grade phosphorous) although vulnerability is highly uneven on a world scale (96). Many of the world's poorest regions are poised to be most adversely affected by rising average temperatures, aridity, and water stress, as well as through increasingly severe extreme weather events like drought or flooding; in fact some feel this is already occurring (97–99).

It is also noteworthy that the FAO estimates that one-third of all food produced for human consumption globally is wasted before it is consumed, which has both social and environmental costs that have been precisely measured in the US (100–102). Waste affects the entire food system from production to post harvest (including inside the home) (102). Hall's estimate to home food waste of about 1400 kcal/capita for the US adds up to 25–45% waste of total food for some HIC (101).

Carbohydrates

Refined Carbohydrates

a) CVD Risk Factors: Ecological evidence from the US demonstrates an association of refined carbohydrate (as corn syrup) with type 2 diabetes (T2DM) and obesity (54). Robust data from systematic reviews and high-quality RCTs support a harmful effect of highlyrefined, high-glycemic-load carbohydrates. A meta-analysis of observational studies indicated that high-glycemic index (GI) foods are associated with T2DM (103). Proof-ofconcept studies have used alpha-glucosidase inhibitors, such as acarbose, to lower the glycemic index of the foods consumed; for example, in the STOP-NIDDM trial, acarbose reduced progression to T2DM by 25% compared with placebo (104). T2DM risk in individuals with the highest glycemic load (GL) and lowest cereal fiber is 2.5-fold that of those with the lowest GL and highest cereal fiber diet (105). A large Danish prospective cohort study of the impact of replacing saturated fats with high-GI carbohydrates found that when high-GI carbohydrates replace saturated fat, myocardial infarction (MI) risk increases 33% (106). A meta-analysis of 10 prospective cohort studies (n=296,849) (107) found increased GL associated with a 27% increased coronary heart disease (CHD) and MI risk (108). In controlled-feeding studies, replacing saturated fat with carbohydrates lowers lowdensity lipoprotein (LDL) and high-density lipoprotein (HDL) cholesterol and increases triglycerides (109). Dietary interventions which raise HDL-C may not necessarily translate into CVD risk reduction, as serum HDL-c has recently been called into question regarding its role in the causal pathway of CVD (110). However, in a 5-week controlled-feeding trial of 163 generally healthy but overweight adults, low compared with high-glycemic index diets did not improve insulin sensitivity, lipid levels, or systolic blood pressure in the context of a healthy, DASH-like dietary pattern, and a low compared with high-glycemic index diet increased LDL-C when the carbohydrate content of the diet was high (109). This study suggests that the adverse effect on CHD risk may not be mediated by short term effects on classical risk factors, but that postprandial hyperglycemia and hyperinsulinemia or hyperlipidemia may play a mediating role; further work is needed to clarify the effect of the glycemic index on LDL-C and related lipid risk factors.

b) LMIC: Highly refined carbohydrates include polished white rice, cornstarch, and white wheat flour with reduced fiber content. Carbohydrate refinement is common in HICs and increasing in LMIC (111,112). Traditional diets in LMIC, once rich in whole grains and dietary fiber, now include highly refined carbohydrates, such as polished white rice and refined flours. In East Asian countries, white rice consumption is associated with a 55% higher T2DM risk (111,112). In the cross-sectional CURES 57 study, higher refined grain intake was associated with higher waist circumference, systolic and diastolic blood pressure (SBP and DBP), fasting glucose, triglycerides, and insulin resistance and lower HDL-C levels (61). Replacing white with brown rice (50 grams/day) reduced T2DM risk by 16% (113), and substituting beans for white rice reduced the odds of metabolic syndrome by 35% (108). However, a 16-week randomized trial of replacing white with brown rice in middle-aged Chinese men and women with or at high risk for T2DM only improved HDL-C and reduced DBP in the brown rice group. Data from the international Prospective Urban and

Rural Epidemiological Study (PURE; 138,926 individuals in 628 communities 17 countries) suggest a need to consider the context and availability of specific foods before making food choice recommendations (114). Increasing whole grain and cereal fiber consumption, while decreasing total and high-GI carbohydrate, are helpful strategies to prevent T2DM and CVD in the general population (115). Furthermore, low-glycemic index diets improve glycemic control and serum lipids in RCTs of participants with T2DM with major implications for CHD risk reduction in this vulnerable segment of the population whose numbers are increasing rapidly globally (116–119).

Sugar-Sweetened Beverages

a) SSB and CV Risk Factors: Sugar-sweetened beverage (SSB) consumption accounts for up to 50% of added sugar in the American diet (120,121). The epidemiological relationships between SSB consumption, overweight, obesity, hypertension, and T2DM are strong (122). In a meta-analysis of prospective studies of SSB and hypertension, CHD, and stroke, the RR for a 1-serving increase in SSB/d was 1.17 (95 % CI 1.10, 1.24) for CHD and 1.08 (95% CI: 1.04 to 1.12) for incident hypertension, but no clear effect was seen for total stroke (RR 1.06, 95 % CI 0.97, 1.15) (123). A meta-analysis of seven cohort studies and five randomized controlled trials (RCTs) found SSB's increased weight by 0.12 kg/serving/year (95% confidence interval [CI]: 0.10–0.14) in adults (124). A World Health Organization (WHO) systematic review reported similar positive associations (125). In a pooled analysis of Nurses' Health (NHS) and Health Professionals Follow-up Study (HPFS) data, a one SSB serving/day increment is associated with a 1-kg weight gain over a four-year period (126), possibly due to incomplete compensation for this energy at other meals. After adjusting for important potential confounders, including body mass index (BMI), 1/d versus < 1 SSB/mo increased T2DM by 39% (127). A meta-analysis of 310,819 participants and 15,043 cases of T2DM reported a 26% increased T2DM risk among those consuming 1-2 SSB servings/day compared to non-consumers (128). A meta-analysis of 4 cohort studies reported a linear association between SSB and hypertension risk [RR: 1.08 (95 % CI: 1.04, 1.12) per serving/d] (129). The Framingham Offspring Study reported a 22% higher incidence of hypertension among those consuming 1 SSB serving/day compared with nonconsumers (130). A potential explanation of the SSB-T2DM association is the high content of rapidly-absorbed sugar from corn syrup, which increases blood glucose and insulin and de novo lipogenesis -which may contribute to pancreatic beta cell dysfunction and eventually T2DM (131). In the National Health and Nutrition Examination Survey III (NHANES III), with 831 CVD deaths during 163,039 person-years of follow-up, consumption of 7 SSB servings/week was associated with a 29% increased CVD mortality risk compared with < 1 serving/week (120), with no increased risk up to 6 drinks/week. Few studies have investigated the association between SSBs and CVD events. Those that have report increased CHD and stroke risk with SSB consumption. A 2015 meta-analysis reported a relative risk for incident CHD of 1.17 (95 % CI: 1.10, 1.24) per serving/d increase in SSB consumption (129). Both the HPFS and the NHS find a $\approx 20\%$ increased CHD risk in the highest category of SSB consumption compared with the lowest category (132,133); and, after adjusting for dietary and non-dietary cardiovascular risk factors, a 16% increased stroke risk (134). Similarly, two Swedish prospective cohort studies in women and men

reported a relative risk (RR) of 1.19 (95% CI: 1.04 and 1.36) for stroke among those consuming 2 SSB servings/day (135).

b) LMIC: Facing health concerns, the beverage industry is shifting from full-calorie carbonated soft drinks (CSDs) to lower-calorie CSDs, coffees, and teas. According to the NHANES, between 1999 and 2006 the average US full-calorie CSD intake decreased, while intake of diet CSDs, low-calorie fruit drinks, and other sweetened beverages increased (122). These products will gradually enter the markets in China, Brazil, and other LMICs. However, there are practically no data on the effects of SSBs on health outcomes from LMIC (136,137).

Fats and Oils

a) CVD Risk Factors: Vegetable oils that are primarily comprised of mono- (e.g., olive oil) and polyunsaturated fatty acids appear to reduce CHD risk, and sources of the n-3 polyunsaturated fat alpha-linolenic acid (ALA), such as rapeseed or canola oil, are cardioprotective. Replacing saturated fat with monounsaturated or polyunsaturated fat reduces low-density lipoprotein cholesterol (LDL-C) and preserves HDL-C (109). Further, canola oil, as part of a low-glycemic index diet, improves glycemic control and blood lipids in type 2 diabetes (138). *Trans*-fatty acids increase CHD risk compared with other macronutrients, with strong evidence of adverse effects of small amounts of *trans*-fats on lipids (109,139) and CVD risk (140,141).

Though total fat (142), and specifically saturated fats, have generally been considered to be deleterious to insulin sensitivity (143), in large cohort studies, saturated fat is not associated with development of T2DM, after adjustment for BMI, total dietary fiber, or magnesium intake (144–149). Macronutrient exchange generally does not influence markers of glucose homeostasis, though in two relatively large trials, replacing SFA with either MUFA or carbohydrate improved indices of glucose homeostasis (150,151). Associations have been seen between major food sources of saturated fat, such as red and processed meat, and development of T2DM (152,153), though dairy products, notably fermented dairy, may be protective (154,155).

b) CVD: Saturated fats have not been consistently associated with CVD in meta-analyses of cohort studies (odds ratio [OR]: 1.07; 95% CI: 0.96–1.19) of higher compared with lower intakes (156). However, in most of these studies the association of high saturated fat intake largely represents replacing highly refined carbohydrates. Replacing saturated fat with highly refined carbohydrate is not associated with lower CHD risk, whereas replacing saturated fat includes the primary n-6 polyunsaturated fatty acid, linoleic acid (158,159). Replacing saturated fat with high-GI carbohydrate increases MI risk by 33%, whereas replacing with low- and medium-GI carbohydrates appears neutral (106). Emerging evidence suggests that the effect of a saturated fat on CHD may depend on the type of fatty acid and the specific food source (i.e., dairy vs. meat) (160,161). Consumption of non-hydrogenated vegetable oils appears to be superior to consumption of animal fats (162). Consumption of plant oils in a Mediterranean diet reduced CVD in two RCTs. The Lyon

Diet Heart Study found regular consumption of ALA (canola oil) significantly reduced cardiac deaths and nonfatal CHD (163), while the PREDIMED RCT found that a Mediterranean diet (50 grams/d extra virgin olive oil) reduced CVD events by 30% in over a five-year period (164).

Palm oil is the dominant fat globally and is relatively high in saturated fat. Based on controlled-feeding studies examining changes in blood lipids, replacing palm oil with unsaturated fatty acids would be expected to lower CHD risk (109), but palm oil would be preferred to partially hydrogenated oils high in *trans*-fatty acids. Few studies have directly compared palm oil with other oils for CHD risk. One large case-control study in Costa Rica found that soybean oil consumption was associated with lower acute MI risk compared to palm oil consumption (165).

Summary of Fats and Oils: compared to saturated fat, vegetable oils rich in polyunsaturated fats reduce the TC:HDL-C ratio and CHD incidence; inclusion of n-3 fatty acids (ALA) with the vegetable oils is important for CHD prevention. The effect of replacing saturated fat with carbohydrate on CHD risk appears to depend on the quality of the carbohydrate. Prospective studies consistently indicate adverse effects of *trans*-fats on CHD. Effects of monounsaturated fat from plant sources require further study; extra virgin olive oil appears to reduce CVD.

Protein sources

Meats

a) Nutrients and CVD Risk Factors: Meat is rich in protein, iron, zinc, and B-vitamins, but can also contain significant amounts of cholesterol and saturated fatty acids, which raise LDL-C and lower triglyceride (157). A high red meat intake (rich in heme iron), increases endogenous formation of *N-nitroso* compounds in the gastrointestinal tract that are associated with increased epithelial proliferation, oxidative stress, and iron-induced hypoxia signaling (166–168).

In a meta-analysis of 17 cohort studies (16 from Western countries), consumption of red and processed meat increased T2DM and CHD risk; but few included studies examined unprocessed red meat (169). Intake of red or processed meat was not associated with stroke, but only three studies evaluated these relationships (169). In more recent analyses, red meats, particularly processed red meats, were associated with increased CVD, CHD, stroke, and cancer mortality, while poultry was not (170–172). Potential mechanisms linking unprocessed red meat with CVD include saturated fat, cholesterol, iron, phosphatidylcholine, and carnitine; and cooking methods (e.g., barbecuing), that increase heterocyclic amine content and *N-nitroso* compounds, also implicated in colorectal cancer (167). The evidence suggests that processed meat consumption increases CHD risk, while unprocessed meat consumption has a small or no association with CHD, mainly when compared to refined starch and sugar. Both unprocessed and processed red meats are associated with higher T2DM risk, although gram-for-gram the effect size is notably larger for processed meats.

b) LMIC: Data relating meat consumption to CVD risk in LMICs is limited. A recent pooled analysis of data from 296,721 individuals from Asian countries (i.e., Bangladesh, mainland China, Japan, Korea, and Taiwan) found no association between red meat and poultry consumption and CVD, cancer mortality, or all-cause mortality (173). Red meat intake is generally much lower in these areas than in HICs however, and current consumption does not likely reflect long-term patterns.

Dairy

a) CVD Risk Factors: The consumption of dairy products has been associated with weight loss in small studies (174), but the overall literature does not confirm an important effect on body weight. However, increased low-fat dairy consumption is associated with lower LDL-C, triglycerides, plasma insulin, insulin resistance, waist circumference, BMI, possibly blood pressure (BP); and reduced diabetes risk (174–182). In a large meta-analysis of cohort studies (13,000 incident cases), and the EPIC InterAct case-cohort study (12,000 incident cases), fermented dairy (i.e., yogurt, cheese, and thick fermented milk), but not total dairy, was inversely associated with T2DM (155,183). In a meta-analysis of prospective cohort studies, milk consumption was inversely associated with total CVD in a small subset of studies with few cases, but using a larger body of data with more specific endpoints, milk was not associated with CHD or stroke (173). In a prospective cohort study of 53,387 Japanese men and women, higher dairy calcium (173 mg/d vs. none) reduced risk for hemorrhagic stroke, ischemic stroke, and stroke mortality by \approx 50% over a 10-year follow-up (184). Collectively, these studies do not suggest a strong or consistent relationship between consumption of dairy products and T2DM and CVD risk.

b) LMIC: Data on dairy consumption and CVD in LMICs are limited. In a prospective cohort of 2,091 middle-aged Chinese men and women monitored for six years, individuals who reported consuming > 1 dairy serving/day were 35% less likely to develop T2DM (RR: 0.65; 95% CI: 0.49 and 0.85) than nonconsumers (185).

Egg

a) CVD Risk Factors: Eggs are a relatively inexpensive and low-calorie source of protein, folate, and B vitamins (186). Eggs are also a source of dietary cholesterol (a medium egg contains ~225 milligrams of cholesterol) (187). A meta-analysis showed that eggs increase TC, HDL-C, and TC:HDL-C,(188) but five RCTs subsequently reported that egg consumption did not significantly alter these parameters (189–191) or endothelial function (192,193). No RCT has tested the effect of egg consumption on CVD events. In a meta-analysis (194) of 16 prospective cohort studies (90,735 participants) (191), egg consumption was not associated with overall CVD or CHD, stroke, or CHD or stroke mortality; but was associated with T2DM. Overall, consumption of eggs in moderation (one egg/day) is likely neutral for CVD. However, relative to other protein-rich foods that lower LDL cholesterol, such as whole grains and nuts, eggs would likely increase CVD risk.

b) LMIC: Unpublished data from three large international studies, PURE, ONTARGET, and INTERHEART, with collectively 200,000 individuals and 22,000 CVD events from regions including China, India, and Africa, show that moderate egg consumption appears to

be neutral or protective against CVD. However, significant variations exist across regions, with a benefit of daily egg consumption in China but possible harm in South Asia.

Fish

a) CVD Risk Factors: Fish are a source of protein, vitamin D, multiple B vitamins, essential amino acids, and trace elements; and the long-chain omega-3 (n-3) fatty acids docosahexaenoic acid (DHA) and eicosapentaenoic acid (EPA) (195,196), though amounts vary over tenfold across seafood species. Fatty fish, such as salmon, sardines, trout, white tuna, anchovies, and herring, have the highest concentrations. In clinical trials and meta-analyses of these trials the long-chain omega-3 polyunsaturated fatty acids in fish reduced multiple CVD risk factors, including vascular resistance, BP, inflammation, serum lipids, and endothelial function (197).

Some prospective cohort studies find an inverse association between fish intake and CVD mortality, whereas others do not (198). Available evidence suggests cardiovascular benefits with fish consumption in secondary prevention, but the evidence is inconsistent regarding primary prevention. Possible explanations include differences in the amounts and types of fish consumed, cooking methods, and background fish consumption. Fifteen of the 16 cohort studies [exception (199)] were conducted in North America and European countries, where deep-frying fish is common. The Diet and Reinfarction Trials (DART-1), a secondary prevention trial and DART-2, in men with stable angina, are the only randomized trial of fish intake and CVD outcomes. They arrive at opposite conclusions. In DART-1, fish lowered all-cause mortality and trended towards reducing CVD events after 2 y (194). In DART-2 oily fish did not affect all-cause mortality or CVD events after 3–9y, and increased sudden cardiac death, largely confined to the subgroup given fish oil capsules (200). Differential behavioral change or CVD stage may explain the discrepancy (201). Follow-up of DART-1 at 5y also showed increased rates of CVD in the fish/fish oil group that did not persist through the 10y assessment (202). We know of no primary prevention trial on fish intake and CVD outcomes, but a meta-analysis of fish oil supplement RCTs is neutral (203).

b) Low-income Countries and HICs: Most of the data indicating that fish is protective comes from studies in HICs (204–208). (204,205). Unpublished data from three large international studies (PURE, ONTARGET, and INTERHEART) reflect considerable heterogeneity in the association between fish intake and CVD outcomes. In the PURE study fish intake was inversely associated with CVD outcomes in South America, China, North America, and Europe (RR: 0.76–0.84) but positively associated in South Asia (RR: 1.97). However, no associations between fish consumption and CVD outcomes were observed in a high-risk secondary population in ONTARGET. INTERHEART found fish intake beneficial in North America and Europe (RR: 0.73; 95% CI: 0.62–0.87) but harmful in the Middle East (RR: 1.59; 95% CI: 1.32–1.93). More work is needed in China and India to understand the effects of regional types and preparation methods of fish a.

Nuts

<u>a) CVD Risk Factors:</u> In clinical trials nuts improve serum lipids (209) (210,211). In observational studies, nuts lower CHD (196,212,213) and hypertension risk (213); but not

stroke (207, (213). In one meta-analysis of prospective cohorts, nuts were not associated with T2DM (214), but in another, they were protective (207). Despite their high energy density, nuts do not contribute to weight gain, changes in waist circumference, or obesity perhaps owing to their satiating effects and increased fecal energy losses. (215,216). In observational studies (133,217–220) and RCTs (164,221–223) a Mediterranean diet including nuts lowers CVD risk. However, no RCTs have assessed the effects of nut consumption alone on CVD events. Taken together, the published data from observational studies and clinical trials support nuts for lowering CVD risk.

b) LMIC: Unpublished data from the PURE cohort indicate that nut consumption is very low in LMIC (60% of individuals consume 1 nut serving/week). No associations between nut consumption and CVD outcomes is seen at this low level.

Legumes

<u>a) CVD Risk Factors:</u> In observational studies and RCTs consumption of legumes improves CVD risk factors, such as waist circumference, cholesterol, BP, C-reactive protein, glucose; and is protective against T2DM (224–231). A meta-analysis of 26 RCTs (1,037 participants) finds that 130 grams legumes/d (~1 serving) reduced LDL-C by 0.17 mmol/L (95% CI: -0.25, -0.09) (228). Legumes also reduce SBP (by 2 mmHg) and lowered mean arterial pressure(231) in a meta-analysis of eight RCTs. A legume-rich diet reduced HbA1c (-0.3%; 95% CI: -1.4, -0.1%) in an RCT in participants with diabetes (226).

b) CVD: In a meta-analysis of five observational studies, 100 grams of legumes four times/ week is inversely associated with CHD (RR: 0.86; 95% CI: 0.78–0.94) (232). However, that study and another meta-analysis of eight prospective cohort studies found no association between legumes and diabetes (207) or stroke (232,233). A large prospective study of two cohorts of US health professionals found a 45% increased risk of ischemic stroke per daily serving of legumes (RR: 1.45; 95% CI: 1.06–2.00) (234). This suggests that while legumes are valuable to reduce CHD risk, more research is required to understand their impact on total stroke risk.

c) LMIC: In a cohort of Chinese men and women, soy (the primary legume consumed in China) was negatively correlated with TC and LDL-C (235). A population-based cross-sectional study in India found that women consuming legumes once/day were less likely to develop T2DM (OR: 0.55; 95% CI: 0.34–0.88; n=99,574). A similar but non-significant trend was observed in men (OR: 0.70; 95% CI: 0.39–1.26; n=56,742) (236). In a prospective cohort study of middle-aged Shanghai women, a ~50 gram/day increase in legume consumption over 4.6 years reduced T2DM risk by 38% (RR: 0.62; 95% CI: 0.51–0.74) (237). A prospective cohort study of 64,915 Chinese women aged 40 to 70 (n=62 cases; follow-up 2 y) found that individuals consuming 11.2 grams/day of soy protein were less likely to develop CHD (RR: 0.25; 95% CI: 0.10 to 0.63) than those consuming 4.5 grams/day (238).

<u>Summary of major protein sources:</u> Reducing red meats, especially processed meats, and increasing fish, nuts, legumes, and possibly fermented dairy products are likely beneficial.

Sustainability issues discussed in this paper must also be addressed specifically in relation to meat, fish, and dairy foods (12,34,239–241).

Fruits and Vegetables

a) CVD Risk Factors: In the Dietary Approaches to Stop Hypertension (DASH) RCT, higher intake of fruits and vegetables, either as part of a typical Western diet or the DASH eating plan, reduced BP, TC, LDL-C, and HDL-C without affecting triglycerides (242). A meta-analysis of three prospective cohorts (3,415 cases) found high adherence to the DASH eating reduced T2DM risk by 27% (243). A strong evidence base from observational studies indicates that high consumption of vegetables and fruits reduces CHD and stroke (196).

b) CVD in HIC and LMIC: Large global studies and systematic reviews of prospective cohorts generally support a protective role of fruits and vegetables against CVD (244–246). In the global INTERSTROKE study (3,000 stroke cases and 3,000 controls), compared with fewer than 1 serving per day, 1 serving of fruit was protective against stroke (OR: 0.61, 95% CI: 0.50 to 0.73), but the benefits were not clear with higher consumption of up to 3 servings/d of vegetables was not t (OR: 0.91; 95% CI: 0.75 to 1.10) (244). A meta-analysis of 20 prospective cohort studies (16,981 stroke events) found that fruit and vegetable consumption was associated with decreased stroke risk (RR: 0.79; 95% CI: 0.75-0.84 for highest vs. lowest categories), as were fruits (RR: 0.77; 95% CI: 0.71–0.84) and vegetables (RR: 0.86; 95% CI: 0.79-0.93) separately (245). In unpublished INTERHEART data a oneserving/day increase in fruit decreased MI risk by 12% (RR: 0.88; 95% CI: 0.84-0.92); a one-serving/day increase in vegetables decreased MI risk by 5% (RR: 0.95; 95% CI: 0.92-0.97). Large meta-analyses of observational studies support a $\approx 5-10\%$ reduction in CVD mortality per serving per day (246), and a protective association of green leafy vegetables with T2DM (RR per 0.2 servings/day: 0.87; 95% CI: 0.81–0.93) (247). The beneficial effects of fruits and vegetables appear consistent across regions of the world. A major issue has been the lack of success in encouraging increased fruit and vegetable consumption by the citizens of western nations (248).

Overall Summary: Increased refined grains, starches, and added sugar (i.e., carbohydrates of lower quality) has paralleled the rise in obesity and T2DM. Collectively, the data support emphasizing low-GI whole grains, legumes, fruits, and vegetables and minimizing high-GI refined grains and foods with added sugars, including SSBs.

Dietary Sodium

Sodium is an essential nutrient required for normal physiological function (249) (250,251). Increasing sodium intake well beyond physiological requirements increases BP (241–243) and CVD mortality (95–97). In LMIC sodium sources include table salt and salt additives and spices; while processed foods are the primary source in HICs. Sodium consumption has declined slightly in LMIC as refrigeration has replaced salted-preserved foods. RCTs have reported reductions in BP with reduced sodium intake to < 1.5 grams/day. Population-recommendations for low sodium intake (252–254) (< 2.0 grams/day) have been achieved in short-term feeding clinical trials (254), but not sustained in longer-term clinical trials (> 6 months) (255) (256,257). No RCTs have determined whether low sodium intake reduces

CVD events or deaths compared with moderate intake (249). Meta-analyses of CVD event trials did not report a significant reduction in CVD with lower sodium intake, but the included trials were underpowered to detect moderate risk reductions (258). Prospective cohort studies suggest a J-shaped association between sodium intake and CVD events, consistent across methods of sodium estimation (259–265). In a recent Cochrane Review (266) of 23 epidemiological studies (n=274,683), the lowest risk of CVD events and deaths occurs at an intake between 2.7 and 5.0 grams/day. PURE study findings (263) are consistent with this evidence, with both high (> 6 grams/day) and low (< 3 grams/day) sodium excretion associated with higher mortality and CVD events compared to average (4.00–5.99 grams/day) sodium excretion despite a positive association between sodium intake (> 5 grams/day) was most prominent in those with hypertension (263). However, methodological issues make studies of sodium intake particularly challenging (267). Large RCTs are needed for definitive evidence on optimal sodium intake for preventing CVD events (249,268–270).

Alcohol

a) Consumption patterns: Greater amounts of alcohol are consumed *per capita* by adults in HIC (9.6 litres/y) than in LMIC (4.1 litres/y), or LIC (3.1 litres/y), although this may be an underestimate in LMIC and LIC due to the use of homemade or unsafe alcohol products (e.g., industrial or medical) (271). In the PURE study, 31% of participants identified as current drinkers, with considerable variation across income regions (13–80%). In all regions, men were more likely to be current drinkers than women (272).

b) CVD Risk Factors: In a meta-analysis of randomized controlled intervention studies of 2–8 weeks' duration (273), moderate alcohol consumption (up to one drink or 15 g/d in women; or up to 2 drinks or 30 g/d in men) compared with no alcohol: raised HDL-C, Apo-A1, and adiponectin and reduced LDL-C and fibrinogen. Total cholesterol, triglycerides, and lp(a) were not significantly affected. Results stratified by beverage type (wine/beer/spirits) were similar to the pooled analyses. The changes in lipid and hemostatic risk factors align with lower cardiovascular risk.

c) CVD: The European Prospective Investigation on Cancer and nutrition (EPIC) study monitored 380,395 participants for 13 years (4,187 CVD deaths) (274). Female neverdrinkers were at increased risk of CVD death (RR: 1.31; 95% CI: 1.13 to 1.53) compared with moderate drinkers (0.1 to 4.9 g/d); but the association was not significant for male never-drinkers (RR: 1.20; 95% CI: 0.89 to 1.62). In a dose-response meta-analysis of 24 prospective cohort studies (275), the association of drinking with CHD was J-shaped: nondrinkers were at slightly increased risk; in men the greatest protection was at 31 g/d with a trend for increased risk beginning at 63 g/d; for women, the greatest protection was at 11 g/d with a trend for increased risk beginning at 14 g/d. In a meta-analysis of 27 prospective studies of alcohol and stroke, no association was found between light or moderate alcohol use and stroke, but heavy alcohol use (>45 g/d) was shown to increase total stroke risk (RR: 1.20; 95% CI: 1.01 to 1.43), particularly hemorrhagic stroke (RR: 1.29; 95% CI: 0.98 to 1.71) (275). Patterns of alcohol consumption may be a particularly important determinant of

the magnitude of the association—in a meta-analysis of 10 prospective cohort and 4 casecontrol studies, irregular "binge" drinking (>60 g of pure alcohol or >=5 drinks per occasion at least monthly) increased CHD risk by 45% (RR: 1.45; 95% CI: 1.24 to 1.70) (276). In summary, small and inconsistent cardiovascular benefit is seen in moderate drinkers, but a strong increase in CVD and stroke risk is seen with regular heavy alcohol consumption and binge drinking.

d) LMIC: In HIC/UMIC in the PURE study (272), current drinking was protective against MI, but not in LIC/LMIC (p=0.02 for interaction); a similar trend was seen for stroke, but the between-region difference was not significant (P=0.15 for interaction). In LIC and LMIC, heavy episodic drinking pattern and higher intakes of alcohol were associated with a composite outcome of mortality, MI, stroke, cancer, injury, and hospitalization. Current drinking was associated with an increased risk of alcohol-related cancers.

Summary of alcohol: The CVD risk benefits of moderate alcohol consumption (up to 5 g/d) compared with abstinence are small but consistent within individual study populations. Higher levels of consumption increase CVD risk, beginning at 30 g/d in women and 45 g/d in men. Therefore, recommendations for moderate alcohol consumption for CVD prevention in people who already drink must consider individual preferences, population-specific responses, and risk of comorbid conditions, such as addiction and cancers. It not recommended that non-drinkers take up drinking.

Dietary Patterns

Dietary pattern analysis assesses overall diet quality and is easier to translate into dietary recommendations than recommendations for single foods or nutrients (277). The U.S. Dietary Guidelines Advisory Committee modeled 3 dietary patterns--the Healthy-US type Pattern, the Healthy Mediterranean style Pattern and the Healthy Vegetarian Pattern--for healthfulness and nutritional adequacy. All 3 include components of a dietary pattern associated with health benefits (277). The DASH diet emphasizes fruits, vegetables, whole grains, low-fat dairy products and discourages sugar-sweetened foods and beverages, red meat, and added fats (254). The DASH diet was associated with lower SBP, DBP, and cholesterol. However, the DASH trials were not designed to evaluate the impact of this diet on CVD clinical events. Further improvements in cardiovascular risk factors were seen when part of the carbohydrate in DASH was replaced with either monounsaturated fat or protein (278). In prospective cohort studies, a higher adherence to a DASH dietary pattern is associated with reduced stroke, as well as all-cause, CVD, and cancer mortality (279,280). The Portfolio Diet (281), which includes 30 grams/day of nuts, 20 grams/day of viscous fiber (i.e., oats, barley, legumes), 80 grams/day of vegetable protein (soy, beans, chickpeas, lentils), and 2 grams/day of plant sterols (plant sterol margarine) from plant foods lowers LDL-C by up to 30% within four weeks, similar to statins (281). Reductions of 13–23% are maintained when this diet was extended to 12 months (282,283). However, no RCT has evaluated the impact of this diet on CVD clinical events. Strong evidence from prospective cohort studies and randomized trials shows reduced CHD with the consumption of a higherfat Mediterranean diet (196). In the PREDIMED randomized trial a plant-based diet high in nuts or extra virgin olive oil, vegetables, fruits, legumes, fish, and poultry but low in red

meats, sweets, and whole-fat dairy was superior to the control group assigned to a low-fat Western diet in preventing CVD (164). It bears mention that low-fat diets have not been particularly effective for long-term CVD risk reduction, partly due to the difficulty sustaining such a diet long-term (284,285). Table S1 translates the essence of the Mediterranean diet to other regions and cultures, suggesting replacement foods that maintain the major food groups in particular regions. Randomized trials of CVD outcomes are needed in different regions of the world. Supplementary table 1 provides a Mediterranean Style Diet adapted to various regions of the world. Figure 3 provides an overview of all the components of the food system and the summary of the dietary changes that need to come from food system changes.

IV. HEALTHIER FOOD SYSTEMS

If more people made healthier choices, the food systems would have greater incentives to produce healthier them. At the same time, a healthier food supply enables individuals to make healthier choices. Developing food systems that underpin healthier dietary patterns based on our consensus noted above involves improving the food supply by producing more heart-healthy foods and fewer foods associated with CVD. It extends beyond merely growing and raising these foods to ensuring they reach people everywhere in a still healthy form in a way that is accessible and acceptable, including groups of lower-socioeconomic status. Changing food systems thus extends beyond agricultural production to what happens between farm and fork (31). This is challenging in the modern global food system given the often extensive distance between production and consumption; multiple and complex transformations in ingredients and foods between farm and fork; and a multitude of other forces discouraging diversity and freshness. Producing more poultry, for example, may be seen as a way to enhance the quality of the food supply since it is healthier relative to red meat, but much chicken is transformed into fast food and other calorie-rich, ultra-processed, heavily-advertised presentations (286). Additional public health impacts of industrial poultry production are also well-reported, such as food borne disease (e.g., e coli, salmonella, listeria), antimicrobial residues, and avian flu (287). Clearly families and individuals also play a major role in selecting the quality of their diet, particularly in HIC and among middleand higher-income LMIC, but our focus herein is on the broader environmental factors affecting this system.

There are also huge political, economic and environmental challenges to changing the food system, not least the capacity of governments to implement change (288). Yet change is possible. It can start with a wider understanding of how the modern food system shapes dietary patterns and eating behaviors, as supported by education that makes clear the interrelationship between food systems, food environments, diets and adverse public health and environmental outcomes, and the potential for better diets to lead to major improvements in public health and environmental sustainability. The pace and effectiveness of improvements will largely depend on political will, encouraged and reinforced by the work of civil society, with health-related professionals having important contributions to make and Dietary Guidelines sensitive to these issues playing a major role to play.

The task may be daunting, but there are many ways to move towards healthier food systems. There is no one solution but a multitude of both top-down and bottom-up starting points. Many changes need not be drastic and costly, and small modifications can improve nutritional intakes and overall diet quality (see Box 2 for the *trans*-fat story).

The first "top down" step is to undertake rigorous analytical work at the global level in order to identify the main levers for change for each of the food groups and provide a framework more conducive to the success of bottom-up approaches (289). The bottom up approach starts with engaging communities in finding their own solutions to food system related problems with an emphasis on overall dietary patterns (277,290–292).

Experience indicates actions by the following key actors have potential to improve food systems, many of which can simultaneously have health and environmental benefits:

- Governments can review policies in various sectors which influence food systems for coherence with dietary objectives and realign policies so they "do no harm" (293–296); explore fiscal incentives from farm to fork to realign food and agricultural systems; and set a coherent framework of standards and regulations for large transnational food companies to disincentivize the production, sale and marketing of foods high in refined carbohydrates and low in heart-healthy elements, including clear standards for promotional marketing (297,298). Continued efforts are needed to develop a systems-oriented, mutually reinforcing approach to reduce excessive consumption of SSBs (299).
- **Communities** can identify community-based solutions to poor food access, such as through engaging local/small/family farmers and/or innovative community-oriented production and marketing of wholegrains, fruits, vegetables legumes and nuts in low income communities, and developing local food policy councils (300).
- Farmers and food producers can leverage the potential of traditional/indigenous crops as part of biodiverse food systems, and support urban food production. Low-input, biodiverse farming systems are more sustainable than high-input monocultures and tend to be more productive per land area, making greater use of ecological space.
- Agricultural and rural development agencies and programs can, where wholegrains, fruits, vegetables, legumes and nuts are in short supply in LMIC, invest in transportation, distribution networks, procurement logistics and price information systems to remove supply bottlenecks.
- **Investors in agriculture and food research and development** can shift investments and research toward the production, distribution and consumption of healthier, more diverse sources of nutrients and agricultural programs; make national and international investments in food research aligned with a healthy food supply; and invest in pre- and post-harvest systems to reduce food waste and focusing on recycling in home food waste (101,301).

- Food processors and manufacturers of all scales can ensure food processing does not strip fiber and positive nutrients from foods; direct research and marketing to enhance the desirability of nutritious foods to consumers.
- Educational institutions can improve curricula and build capacity among nutrition and public health students and professionals to identify and implement multi-sectorial, food systems solutions to unhealthy diets.

In addition, middle- and high-income countries have introduced measures to improve food environments, summarized at www.wcrf.org/NOURISHING. Actions in key countries, mainly introduced in the context of obesity, include (302):

- Taxation of sugar-sweetened beverages (SSB's) and unessential foods (junk foods in general) in Mexico. A number of other LMIC's are considering these taxes, and several European countries have introduced taxes on different food groups.
- Front-of-pack labels (FOP) on packaged food products considered healthy (303) or unhealthy (304). Several Latin American countries have regulated FOP labels, including Ecuador's traffic light label (implemented in 2014), and Chile's warning label (being implemented over the next 4 years). Several Asian countries are developing a healthier choices option.
- Mandatory School food standards are the most widely implemented action, in around 11 middle-income countries and 15 high-income countries. However the direction of the mandate must be appropriate.
- Effective marketing controls of unhealthy foods and beverages have not been widely implemented. Chile's new program is the most extensive (implemented over the 2015–19 period). Mexico, South Korea, the UK and Ireland present rare exceptions, but the regulations have loopholes and do not comprehensively restrict marketing. Efforts to restrict marketing in other countries through regulation have been met with strong opposition from the food and advertising industries. A critical issue is to go beyond marketing focused at children's TV to all TV viewed during key hours or full time and also to consider all other media. A second issue is linking marketing controls with the FOP labeling efforts so either only healthy foods are marketed or all unhealthy foods are not allowed to be marketed.
- Encouraging food processers to produce vegetable-protein rich foods as meat and dairy alternatives with subsidies/tax incentives, etc.

While the evidence base for these policy option is growing, more, and more rigorous, evaluation of these actions are needed, Econometric evaluations of the Mexican 10% SSB tax and 8% junk food taxes are underway using longitudinal nationally representative scanned food purchase data at the household level. A critical need is much more evaluation of all these options, including to assessments of how they feedback to effect the food system (302,305). Nutrition labels, for example, have been shown to have a clear impact on reformulation (303,306).

V. CONCLUSIONS

This paper has provided a state-of-the-art review of the link between specific macronutrients and foods and CVD and summarized how the global food system contributes to dietary patterns that greatly increase the risks for the population to experience ill health. While many perceive food consumption as an individual choice driven by the desires of consumers for tasty food, linked with rising incomes and urbanization, we have shown that the food system and all the stakeholders within it should play a major role (307).

Short term controlled-feeding studies with CVD risk factors as outcomes, long term prospective cohort studies with CHD, stroke and T2DM as outcomes, and a limited number of RCTs with CVD as the outcome collectively show that multiple aspects of diet substantially influence CVD risk. However, similar data are needed from LMIC as dietary patterns differ in various regions of the world and the context in which foods are accessed differs markedly.

Based on the current evidence, the optimal dietary pattern to reduce CVD is one that emphasizes whole grains, fruits and vegetables, legumes, nuts, fish, poultry, and moderate dairy and heart-healthy vegetable oil intake; this pattern will likely reduce the CVD risk by about a third. This healthy dietary pattern needs also to be low in refined grains, added sugars, trans-fats, SSBs, and red and processed meats. The traditional Mediterranean-type diet provides a well-tested prototype for this healthy dietary pattern. Given that we now understand the components of this diet sufficiently, it may be possible to translate this pattern to other regions, with appropriate similar food replacements based on food availability and preferences (see attached Table S1). Despite significant advances in our understanding of optimal dietary patterns to prevent CVD, additional research including large cohort studies and RCTs of dietary patterns are needed in different regions of the world to address existing knowledge gaps. This includes evaluation of the impact of specific fruits and vegetables, types of dairy foods, types and amount of carbohydrate, optimal cooking oils, regional specific dietary patterns, and cooking methods. Finally, we acknowledge that while this paper is focused on CVD, dietary choices and recommendations should also be made with consideration of the environmental implications of food choice (i.e., the environmental impact of poultry, livestock/cattle production, and diminishing wild fish stocks), and the role of diet in other disease processes. Human health must be linked to environmental health-the basis of the new Sustainable Development Goals (241). Additionally, modifications to our recommendations may provide improved protection against cancer or neurodegenerative or auto-immune diseases.

Policy actions and interventions that improve food supplies and dietary patterns have social, cultural and environmental benefits. There are many opportunities to increase access to healthy food that are also likely to have significant environmental benefits. Health providers throughout the world can lead by advocating for action in the food system, as well as in food environments and behavior change communication. So too can other professionals, civil society and public interest organizations, influential writers and journalists, and organizations of chefs and gastronomes. A synergistic systems approach is essential. The challenge to create and sustain what is healthy and change what is unhealthy is compelling

because improving the nourishment that goes into our bodies can have wide-ranging benefits in improving the health of societies and environments. A second major challenge is to identify and implement effective food systems and solutions and evaluate the national and local level policy actions underway to improve our diets.

Supplementary Material

Refer to Web version on PubMed Central for supplementary material.

Acknowledgments

This review comes out of a World Heart Federation consensus conference health held May 14–16 at the Population Health Research Institute, Hamilton Health Sciences and McMaster University in Hamilton, Ontario, Canada. We thank all participants and presenters for their thoughtful discussion.

Abbreviations

CVD	cardiovascular disease
LMIC	low and middle income countries
HIC	high income country
GI	glycemic index
GL	glycemic load
T2DM	type 2 diabetes
MI	myocardial infarction
HDL	high-density lipoprotein
LDL	low-density lipoprotein
HDL-C	high-density lipoprotein cholesterol
LDL-C	low-density lipoprotein cholesterol
ТС	total cholesterol
CURES 57	Chennai Urban Rural Epidemiology Study 57
BP	blood pressure
SBP	diastolic blood pressure
DBP	diastolic blood pressure
PURE	Prospective Urban and Rural Epidemiological Study
SSB	sugar-sweetened beverage
NHANES	National Health and Nutrition Examination Survey
RCT	randomized controlled trial
CI	confidence interval
WHO	World Health Organization

BMI	body mass index
mm Hg	millimeters of mercury
CHD	coronary heart disease
NHS	Nurses' Health Study
HPFS	Health Professionals Follow-up Study
RR	risk ratio
CSD	carbonated soft drink
OR	odds ratio
HR	hazard ratio
DHA	docosahexaenoic acid
EPA	eicosapentaenoic acid
ALA	alpha-linolenic acid
DART	Diet and Reinfarction Trial
DART-2	Diet and Angina Randomized Trial
mmol/L	milimol/liter
HbA1c	glycated hemoglobin

References

- Imamura F, Micha R, Khatibzadeh S, et al. Dietary quality among men and women in 187 countries in 1990 and 2010: a systematic assessment. Lancet Global Health. 2015; 3:e132–e142. [PubMed: 25701991]
- 2. Micha R, Khatibzadeh S, Shi P, et al. Global, regional, and national consumption levels of dietary fats and oils in 1990 and 2010: a systematic analysis including 266 country-specific nutrition surveys. 2014
- Lim SS, Vos T, Flaxman AD, et al. A comparative risk assessment of burden of disease and injury attributable to 67 risk factors and risk factor clusters in 21 regions, 1990–2010: a systematic analysis for the Global Burden of Disease Study 2010. Lancet. 2012; 380:2224–2260. [PubMed: 23245609]
- 4. World Health Organization. Fact Sheet No. 311. 2014. Obesity and overweight.
- 5. Fund WCR, editor. WCRF-AICR. Food, Nutrition, Physical Activity, and the Prevention of Cancer: a Global Perspective. London: World Cancer Research Fund; 2007. p. 517
- Ng M, Fleming T, Robinson M, et al. Global, regional, and national prevalence of overweight and obesity in children and adults during 1980–2013: a systematic analysis for the Global Burden of Disease Study 2013. Lancet. 2014; 384:766–781. [PubMed: 24880830]
- 7. World Health Organization. Global status report on noncommunicable diseases 2010. Geneva, Switzerland: World Health Organization; 2010.
- 8. Popkin BM, Adair LS, Ng SW. Global nutrition transition and the pandemic of obesity in developing countries. Nutr Rev. 2012; 70:3–21. [PubMed: 22221213]
- 9. Food and Agricultural Organization of the United Nations. Second International Conference on Nutrition (ICN2). Rome: FAOUN; 2014.
- 10. Fan, S.; Brzeska, J. Building a resilient global food system by lowering food price spikes and volatility. Washington DC: International Food Policy Research Institute; 2014. p. 4

- 11. Babu, SC.; Blom, S. Resilience Conference Brief. Washington DC: International Food Policy Research Institute; 2014. Strengthening capacity for resilient food systems.
- 12. Weis, T. The Global Food Economy: The Battle for the Future of Farming. London: Zed Books; 2007.
- Reardon T, Chen KZ, Minten B, et al. The quiet revolution in Asia's rice value chains. Ann NY Acad Sci. 2014; 1331:106–118. [PubMed: 24735399]
- 14. Gardner, BL. American agriculture in the twentieth century: how it flourished and what it cost. Cambridge, MA: Harvard University Press; 2002.
- 15. Yudkin, J. Sweet and Dangerous: The New Facts About the Sugar You Eat As a Cause of Heart Disease, Diabetes, and Other Killers. New York City: Bantam Books; 1972.
- Mintz, S. Sweetness and Power: The Place of Sugar in Modern History. New York City: Penguin; 1986.
- Galloway, J. Sugar. In: Kiple, K.; Ornelas, K., editors. The Cambridge World History of Food 2000. New York, NY: Cambridge University Press; 2000. p. 437-49.
- 18. Popkin, B. The World Is Fat: The Fads, Trends, Policies, and Products That Are Fattening the Human Race. New York: Avery-Penguin Group; 2008.
- 19. Rashid, S.; Gulati, A.; Cummings, R. From Parastatals to Private Trade: Lessons from Asian Agriculture. Baltimore: Johns Hopkins University Press; 2008.
- Anderson, K. The Political Economy of Agricultural Price Distortions. Cambridge University Press; 2010.
- 21. World Bank. World development report 2008. Agriculture for development; World Bank; 2007.
- 22. Pinstrup-Andersen, P. Food Subsidies in Developing Countries: Costs, Benefits, and Policy Options. Johns Hopkins University Press; 1988.
- 23. Lang, T.; Heasman, M. Food Wars: The Global Battle for Mouths Minds and Market. London: Routledge; 2003.
- 24. Connor, J.; Schiek, W. Food Processing: An Industrial Powerhouse in Transition. NYC: John Wiley and Sons; 1997.
- Wilkinson J. The food processing industry, globalization and developing countries. Electron J Agr Dev Econ. 2004; 1:184–201.
- 26. Welch R, Mitchell P. Food processing: a century of change. Br Med Bull. 2000; 56:1–17. [PubMed: 10885101]
- 27. Fellows, P. Food Processing Technology: Principles and Practic. 3. Cambridge, UK: Woodhead Publishing; 2009.
- 28. Moss, M. Salt Sugar Fat: How the Food Giants Hooked Us. New York City: Random House; 2013.
- 29. Packard, V. The Hidden Persuaders. New York: David McKay Company; 1957.
- Burch, D.; Lawrence, G. Supermarkets and Agri-Food Supply Chains: Transformations in the Production and Consumption of Foods. Cheltenham UK: Edward Elgar Publishing Ltd; 2007.
- Hawkes C, Friel S, Lobstein T, Lang T. Linking agricultural policies with obesity and noncommunicable diseases: A new perspective for a globalising world. Food Policy. 2012; 37:343–353.
- 32. Starmer, E.; Witteman, A.; Wise, TA. GDAE Working Paper. Medford, MA: Tufts University; 2006. Feeding the Factory Farm: Implicit Subsidies to the Broiler Chicken Industry.
- Schaffer, HD.; Hunt, DB.; Ray, DE. US Agricultural Commodity Policy and its Relationship to Obesity. Agricultural Policy Analysis Center University of Tennessee; Knoxville: 2007. p. 31
- 34. Weis, T. The Ecological Hoofprint: The Global Burden of Industrial Livestock. London: Zed Books; 2013.
- Neven D, Odera M, Reardon T, Wang H. Kenyan supermarkets, emerging middle-class horticultural farmers, and employment impacts on the rural poor. World Dev. 2009; 37:1802– 1811.
- Reardon T, Chen KZ, Minten B, et al. The quiet revolution in Asia's rice value chains. Ann NY Acad Sci. 2014:106–118. [PubMed: 24735399]
- 37. Reardon T, Timmer CP. The economics of the food system revolution. Ann Rev Res Econ. 2012; 4:225–264.

- Khandelwal S, Reddy K. Eliciting a policy response for the rising epidemic of overweight-obesity in India. Obes Rev. 2013; 14:114–125. [PubMed: 24103051]
- 39. Wilde, PE. Food Policy in the United States: An Introduction. New York: Routledge/Earthscan; 2013.
- 40. Institute for Agriculture and Trade Policy. Food without Thought: How US Farm Policy Contributes to Obesity. Minneapolis: The Institute for Agriculture and Trade Policy; 2006. p. 14
- Hawkes, C.; Murphy, S. An overview of global food trade. In: Hawkes, C.; Blouin, C.; Henson, S.; Drager, N.; Dubé, L., editors. Trade, Food, Diet and Health: Perspectives and Policy Options. Wiley-Blackwell; 2010. p. 16-32.
- Bruinsma, J. World agriculture: towards 2015/2030 Summary Report. Rome: Food and Agriculture Organization; 2003. p. 97
- Adair LS, Popkin BM. Are child eating patterns being transformed globally? Obes Res. 2005; 13:1281–99. [PubMed: 16077000]
- 44. Duffey K, Pereira R, Popkin B. Prevalence and energy intake from snacking in Brazil: analysis of the first nationwide individual survey. Eur J Clin Nutr. 2013; 67:868–74. [PubMed: 23486510]
- 45. Ng S, Zaghloul S, Ali H, et al. Nutrition transition in the United Arab Emirates. Eur J Clin Nutr. 2011
- 46. Popkin B, Duffey K. Does hunger and satiety drive eating anymore? Increasing eating occasions and decreasing time between eating occasions in the United States. Am J Clin Nutr. 2010; 91:1342–7. [PubMed: 20237134]
- Wang Z, Zhai F, Du S, Popkin B. Dynamic shifts in Chinese eating behaviors. Asia Pac J Clin Nutr. 2008; 17:123–30. [PubMed: 18364337]
- 48. Duffey KJ, Rivera J, Popkin B. Snacking is prevalent in Mexico. J Nutr. 2014:144.
- 49. Monteiro C, Gomes F, Cannon G. The snack attack. Am J Public Health. 2010; 100:975–981. [PubMed: 20395566]
- 50. Monteiro C, Moubarac J, Cannon G, Ng S, Popkin BM. Ultra-processed products are becoming dominant in the global food system. Obes Rev. 2013; 14:21–28. [PubMed: 24102801]
- Poti JM, Mendez MA, Ng SW, Popkin BM. Is the degree of food processing and convenience linked with the nutritional quality of foods purchased by US households? Am J Clin Nutr. 2015:101.
- Reddy KS. Cardiovascular diseases in the developing countries: dimensions, determinants, dynamics and directions for public health action. Public Health Nutr. 2002; 5:231–7. [PubMed: 12027289]
- Reddy S, Katan M. Diet, nutrition and the prevention of hypertension and cardiovascular diseases. Public Health Nutr. 2004; 7:167–86. [PubMed: 14972059]
- 54. Gross LS, Li L, Ford ES, Liu S. Increased consumption of refined carbohydrates and the epidemic of type 2 diabetes in the United States: an ecologic assessment. Am J Clin Nutr. 2004; 79:774–9. [PubMed: 15113714]
- Duffey KJ, Popkin BM. High-fructose corn syrup: is this what's for dinner? Am J Clin Nutr. 2008; 88:1722S–1732S. [PubMed: 19064537]
- 56. Basu S, Yoffe P, Hills N, Lustig R. The relationship of sugar to population-level diabetes prevalence: an econometric analysis of repeated cross-sectional data. Plos One. 2013; 8:e57873. [PubMed: 23460912]
- 57. Kleiman S, Ng SW, Popkin B. Drinking to our health: can beverage companies cut calories while maintaining profits? Obes Rev. 2012; 13:258–74. [PubMed: 22070346]
- Monteiro CA, Moubarac JC, Cannon G, Ng SW, Popkin B. Ultra-processed products are becoming dominant in the global food system. Obes Rev. 2013; 14:21–28. [PubMed: 24102801]
- Monteiro CA, Levy RB, Claro RM, de Castro IR, Cannon G. Increasing consumption of ultraprocessed foods and likely impact on human health: evidence from Brazil. Public Health Nutr. 2011; 14:5–13. [PubMed: 21211100]
- Ng SW, Slining MM, Popkin BM. Use of caloric and noncaloric sweeteners in US consumer packaged foods, 2005–2009. J Acad Nutr Diet. 2012; 112:1828–1834. [PubMed: 23102182]

- Radhika G, Van Dam RM, Sudha V, Ganesan A, Mohan V. Refined grain consumption and the metabolic syndrome in urban Asian Indians (Chennai Urban Rural Epidemiology Study 57). Metabolism. 2009; 58:675–681. [PubMed: 19375591]
- 62. Wang, L. Report of China nationwide nutrition and health survey 2002 (1): summary report. Beijing: People's Medical Publishing House; 2005. p. 18-45.
- 63. Drewnowski A, Popkin BM. The nutrition transition: new trends in the global diet. Nutr Rev. 1997; 55:31–43. [PubMed: 9155216]
- 64. Aldersey, C. Consumer Trends & Usage of Fats & Oils. 14th Biennial Sunflower Conference June 2003; Australia. 2003;
- 65. Micha R, Khatibzadeh S, Shi P, et al. Global, regional, and national consumption levels of dietary fats and oils in 1990 and 2010: a systematic analysis including 266 country-specific nutrition surveys. Br Med J. 2014:348.
- 66. Delgado, C.; Rosegrant, M.; Steinfield, H.; Ehui, S.; Courbois, C. Livestock to 2020: The Next Food Revolution. Food, Agriculture, and the Environment; Washington, D.C: International Food Policy Research Institute; 1999.
- 67. Delgado CL. Rising consumption of meat and milk in developing countries has created a new food revolution. J Nutr. 2003; 133:3907S–3910S. [PubMed: 14672289]
- Popkin BM, Du S. Dynamics of the nutrition transition toward the animal foods sector in China and its implications: a worried perspective. J Nutr. 2003; 133:3898S–3906S. [PubMed: 14672288]
- Food and Agricultural Organization of the United Nations. Livestock's long shadow: environmental issues and options. Rome: Food and Agricultural Organization United Nations; 2007.
- 70. Sinha R, Cross AJ, Graubard BI, Leitzmann MF, Schatzkin A. Meat intake and mortality: A prospective study of over half a million people. Arch Intern Med. 2009; 169:562–571. [PubMed: 19307518]
- Kearney J. Food consumption trends and drivers. Philos Trans R Soc Lond B Biol Sci. 2010; 365:2793–2807. [PubMed: 20713385]
- Anand, SS.; Dehghan, M.; de Souza, R., et al. Dietary Patterns and Macronutrients and CVD A Summary Statement. The World Heart Federation Nutrition Conference; Ontario, Canada. 2014;
- 73. Food and Agriculture Organization of the United Nations. The State of Food and Agriculture, 2009. Rome: 2009.
- 74. Food and Agriculture Organization of the United Nations. The State of World Fisheries and Aquaculture. Rome: 2012.
- Watson R, Pauly D. Systematic distortions in world fisheries catch trends. Nature. 2001; 414:534– 536. [PubMed: 11734851]
- 76. Economic Research Service/USDA. International Agriculture and Trade Outlook. 2003. p. 47
- Schneider AVC. Overview of the market and consumption of puises in Europe. Br J Nutr. 2002; 88:243–250. [PubMed: 12207834]
- Oniang O, Mutuku J, Malaba SJ. Contemporary African food habits and their nutritional and health implications. Asia Pac J Clin Nutr. 2003; 12:331–336. [PubMed: 14505997]
- 79. Aykroyd, WR.; Doughty, J.; Walker, A. Legumes in Human Nutrition. Food & Agriculture Organization; 1982.
- 80. Maredia M. Global pulse production and consumption trends: the potential of pulses to achieve 'feed the future' food and nutritional security goals. 2012
- 81. International Nutrition & Dried Fruit Council. Global Statistical Review 2007–2012. 2012.
- 82. Zhou Y, Du S, Su C, Zhang B, Wang H, Popkin B. The food retail revolution in China and its association with diet and health. Food Policy. In Press.
- Popkin BM. Nutrition, agriculture and the global food system in low and middle income countries. Food Policy. 2014; 47:91–96. [PubMed: 24932059]
- Slining MM, Ng SW, Popkin BM. Food companies' calorie-reduction pledges to improve U.S. diet. Am J Prev Med. 2013; 44:174–84. [PubMed: 23332336]
- 85. Monteiro CA, Cannon G. The impact of transnational "Big Food" cmpanies on the south: A view from Brazil. PLoS Med. 2012; 9:e1001252. [PubMed: 22802732]

- Monteiro C, Levy R, Claro R, de Castro I, Cannon G. Increasing consumption of ultra-processed foods and likely impact on human health: evidence from Brazil. Public Health Nutr. 2011; 14:5– 13. [PubMed: 21211100]
- Ng SW, Popkin BM. The Healthy Weight Commitment Foundation Marketplace Commitment and Consumer Packaged Goods purchased by US households with children. Am J Prev Med. 2014; 47:508–519. [PubMed: 25240967]
- 88. Blisard, WN.; Stewart, H.; Jolliffe, D. Agriculture UDo. Low-income households' expenditures on fruits and vegetables. Washington, DC: Economic Research Service; 2004.
- 89. Hall K, Guo J, Dore M, Chow C. The progressive increase of food waste in America and its environmental impact. Plos One. 2009; 4:e7940. [PubMed: 19946359]
- Centers for Disease Control and Prevention. Fruit and vegetable consumption among adults--United States, 2005. Morb Mortal Wkly Rep. 2007; 56:213–7.
- 91. Wang Y, Ge K, Popkin BM. Why do some overweight children remain overweight, whereas others do not? Public Health Nutr. 2003; 6:549–58. [PubMed: 14690036]
- 92. Imamura F, Micha R, Khatibzadeh S, et al. Dietary quality among men and women in 187 countries in 1990 and 2010: a systematic assessment. The Lancet Global Health. 2015; 3:e132– e142. [PubMed: 25701991]
- McMichael AJ, Powles JW, Butler CD, Uauy R. Food, livestock production, energy, climate change, and health. Lancet. 2007; 370:1253–1263. [PubMed: 17868818]
- 94. Hoekstra, A.; Chapagain, A. Globalization of Water: Sharing the Planet's Freshwater Resources. New York City: Wiley-Blackwell; 2008.
- 95. Hoekstra AY, Chapagain AK. Water footprints of nations: Water use by people as a function of their consumption pattern. Water Resour Manage. 2007; 21:35–48.
- 96. McIntyre, B.; Herren, H.; Wakhungu, J.; Watson, R. International Assessment of Agricultural Knowledge, Science and Technology for Development: Agriculture at a Crossroads. Washington DC: Island Press; 2009.
- Hertel TW, Burke MB, Lobell DB. The poverty implications of climate-induced crop yield changes by 2030. Global Environ Change. 2010; 20:577–585.
- Cline, WR. Global Warming and Agriculture: Impact Estimates by Country. Washington DC: Peter G. Peterson Institute for International Economics; 2007.
- Pachauri, R.; Meyer, L., editors. Intergovernmental Panel on Climate Change, Working Groups I IaIttFARotIPoCC. Climate Change 2014: Synthesis Report. Geneva, Switzerland: 2014. p. 151
- 100. Food and Agricultural Organization. Food wastage footprint: Impacts on natural resources: Summary Report. Rome: Food and Agricultural Organization of the United Nations; 2013. p. 61
- 101. Hall KD, Guo J, Dore M, Chow CC. The progressive increase of food waste in America and its environmental impact. Plos One. 2009; 4:e7940. [PubMed: 19946359]
- 102. Parfitt J, Barthel M, Macnaughton S. Food waste within food supply chains: quantification and potential for change to 2050. Phil Trans R Soc B: Bio Sci. 2010; 365:3065–3081.
- 103. Bhupathiraju SN, Tobias DK, Malik VS, et al. Glycemic index, glycemic load, and risk of type 2 diabetes: results from 3 large US cohorts and an updated meta-analysis. Am J Clin Nutr. 2014; 100:218–232. [PubMed: 24787496]
- 104. Chiasson JL, Josse RG, Gomis R, et al. Acarbose for prevention of type 2 diabetes mellitus: the STOP-NIDDM randomised trial. Lancet. 2002; 359:2072–7. [PubMed: 12086760]
- 105. Salmeron J, Manson JE, Stampfer MJ, Colditz GA, Wing AL, Willett WC. Dietary fiber, glycemic load, and risk of non-insulin-dependent diabetes mellitus in women. JAMA. 1997; 277:472–7. [PubMed: 9020271]
- 106. Jakobsen MU, Dethlefsen C, Joensen AM, et al. Intake of carbohydrates compared with intake of saturated fatty acids and risk of myocardial infarction: importance of the glycemic index. Am J Clin Nutr. 2010; 91:1764–8. [PubMed: 20375186]
- 107. Mirrahimi A, de Souza RJ, Chiavaroli L, et al. Associations of glycemic index and load with coronary heart disease events: a systematic review and meta-analysis of prospective cohorts. J Am Heart Assoc. 2012; 1:e000752. [PubMed: 23316283]

- 108. Mattei J, Hu FB, Campos H. A higher ratio of beans to white rice is associated with lower cardiometabolic risk factors in Costa Rican adults. Am J Clin Nutr. 2011; 94:869–76. [PubMed: 21813808]
- 109. Mensink RP, Zock PL, Kester AD, Katan MB. Effects of dietary fatty acids and carbohydrates on the ratio of serum total to HDL cholesterol and on serum lipids and apolipoproteins: a metaanalysis of 60 controlled trials. Am J Clin Nutr. 2003; 77:1146–55. [PubMed: 12716665]
- 110. Voight B, Peloso G, Orho-Melander M, et al. Plasma HDL cholesterol and risk of myocardial infarction: a mendelian randomisation study. Lancet. 2012; 380:572–80. [PubMed: 22607825]
- 111. Hu EA, Pan A, Malik V, Sun Q. White rice consumption and risk of type 2 diabetes: metaanalysis and systematic review. BMJ. 2012; 344:e1454. [PubMed: 22422870]
- 112. Aune D, Norat T, Romundstad P, Vatten LJ. Whole grain and refined grain consumption and the risk of type 2 diabetes: a systematic review and dose–response meta-analysis of cohort studies. Eur J Epidemiol. 2013; 28:845–858. [PubMed: 24158434]
- 113. Sun Q, Spiegelman D, van Dam RM, et al. White rice, brown rice, and risk of type 2 diabetes in US men and women. Arch Intern Med. 2010; 170:961–9. [PubMed: 20548009]
- 114. Yusuf S, Rangarajan S, Teo K, et al. Cardiovascular risk and events in 17 low-, middle-, and high-income countries. N Engl J Med. 2014; 371:818–27. [PubMed: 25162888]
- 115. Mattei J, Malik V, Wedick NM, et al. A symposium and workshop report from the Global Nutrition and Epidemiologic Transition Initiative: nutrition transition and the global burden of type 2 diabetes. Br J Nutr. 2012; 108:1325–1335. [PubMed: 22863082]
- 116. Brand-Miller J, Hayne S, Petocz P, Colagiuri S. Low–Glycemic Index Diets in the Management of Diabetes: A meta-analysis of randomized controlled trials. Diabetes Care. 2003; 26:2261– 2267. [PubMed: 12882846]
- 117. Livesey G, Taylor R, Hulshof T, Howlett J. Glycemic response and health—a systematic review and meta-analysis: relations between dietary glycemic properties and health outcomes. Am J Clin Nutr. 2008; 87:258S–268S. [PubMed: 18175766]
- 118. Jenkins DA, Kendall CC, McKeown-Eyssen G, et al. Effect of a low-glycemic index or a highcereal fiber diet on type 2 diabetes: A randomized trial. JAMA. 2008; 300:2742–2753. [PubMed: 19088352]
- 119. Goff LM, Cowland DE, Hooper L, Frost GS. Low glycaemic index diets and blood lipids: A systematic review and meta-analysis of randomised controlled trials. Nutr Metab Cardiovasc Dis. 2013; 23:1–10. [PubMed: 22841185]
- 120. Yang Q, Zhang Z, Gregg EW, Flanders WD, Merritt R, Hu FB. Added sugar intake and cardiovascular diseases mortality among US adults. JAMA Intern Med. 2014; 174:516–24. [PubMed: 24493081]
- National Cancer Institute. Sources of calories from added sugars among the US population, 2005– 06. 2014.
- 122. Kleiman S, Ng SW, Popkin B. Drinking to our health: can beverage companies cut calories while maintaining profits? Obes Rev. 2012; 13:258–274. [PubMed: 22070346]
- 123. Xi B, Huang Y, Reilly KH, et al. Sugar-sweetened beverages and risk of hypertension and CVD: a dose-response meta-analysis. Br J Nutr. 2015; 113:709–17. [PubMed: 25735740]
- 124. Malik VS, Pan A, Willett WC, Hu FB. Sugar-sweetened beverages and weight gain in children and adults: a systematic review and meta-analysis. Am J Clin Nutr. 2013; 98:1084–1102. [PubMed: 23966427]
- 125. Te Morenga L, Mallard S, Mann J. Dietary sugars and body weight: systematic review and metaanalyses of randomised controlled trials and cohort studies. Br Med J. 2013:346.
- 126. Mozaffarian D, Hao T, Rimm EB, Willett WC, Hu FB. Changes in diet and lifestyle and longterm weight gain in women and men. N Engl J Med. 2011; 364:2392–404. [PubMed: 21696306]
- 127. Schulze MB, Manson JE, Ludwig DS, et al. Sugar-sweetened beverages, weight gain, and incidence of type 2 diabetes in young and middle-aged women. JAMA. 2004; 292:927–934. [PubMed: 15328324]
- 128. Malik VS, Popkin BM, Bray GA, Despres JP, Willett WC, Hu FB. Sugar-sweetened beverages and risk of metabolic syndrome and type 2 diabetes: a meta-analysis. Diabetes Care. 2010; 33:2477–83. [PubMed: 20693348]

- 129. Xi B, Huang Y, Reilly KH, et al. Sugar-sweetened beverages and risk of hypertension and CVD: a dose–response meta-analysis. Br J Nutr. 2015; 113:709–717. [PubMed: 25735740]
- 130. Dhingra R, Sullivan L, Jacques PF, et al. Soft drink consumption and risk of developing cardiometabolic risk factors and the metabolic syndrome in middle-aged adults in the community. Circulation. 2007; 116:480–488. [PubMed: 17646581]
- 131. Janssens JP, Shapira N, Debeuf P, et al. Effects of soft drink and table beer consumption on insulin response in normal teenagers and carbohydrate drink in youngsters. Eur J Cancer Prev. 1999; 8:289–296. [PubMed: 10493303]
- 132. De Koning L, Malik VS, Kellogg MD, Rimm EB, Willett WC, Hu FB. Sweetened beverage consumption, incident coronary heart disease, and biomarkers of risk in men. Circulation. 2012; 125:1735–1741. [PubMed: 22412070]
- Fung TT, Rexrode KM, Mantzoros CS, Manson JE, Willett WC, Hu FB. Mediterranean diet and incidence of and mortality from coronary heart disease and stroke in women. Circulation. 2009; 119:1093–1100. [PubMed: 19221219]
- 134. Bernstein AM, de Koning L, Flint AJ, Rexrode KM, Willett WC. Soda consumption and the risk of stroke in men and women. Am J Clin Nutr. 2012; 95:1190–9. [PubMed: 22492378]
- 135. Larsson SC, Åkesson A, Wolk A. Sweetened beverage consumption is associated with increased risk of stroke in women and men. J Nutr. 2014; 144:856–860. [PubMed: 24717367]
- 136. Odegaard AO, Koh W-P, Arakawa K, Yu MC, Pereira MA. Soft drink and juice consumption and risk of physician-diagnosed incident type 2 diabetes: The Singapore Chinese Health Study. Am J Epidemiol. 2010; 171:701–708. [PubMed: 20160170]
- 137. Hernández-Cordero S, Barquera S, Rodríguez-Ramírez S, et al. Substituting water for sugarsweetened beverages reduces circulating triglycerides and the prevalence of metabolic syndrome in obese but not in overweight Mexican women in a randomized controlled trial. J Nutr. 2014; 144:1742–1752. [PubMed: 25332472]
- 138. Jenkins DJA, Kendall CWC, Vuksan V, et al. Effect of lowering the glycemic load with canola oil on glycemic control and cardiovascular risk factors: A randomized controlled trial. Diabetes Care. 2014; 37:1806–14. [PubMed: 24929428]
- 139. Brouwer IA, Wanders AJ, Katan MB. Effect of animal and industrial trans fatty acids on HDL and LDL cholesterol levels in humans--a quantitative review. Plos One. 2010; 5:e9434. [PubMed: 20209147]
- 140. Bendsen NT, Christensen R, Bartels EM, Astrup A. Consumption of industrial and ruminant trans fatty acids and risk of coronary heart disease: a systematic review and meta-analysis of cohort studies. Eur J Clin Nutr. 2011; 65:773–783. [PubMed: 21427742]
- 141. Mozaffarian D, Katan MB, Ascherio A, Stampfer MJ, Willett WC. Trans fatty acids and cardiovascular disease. N Engl J Med. 2006; 354:1601–13. [PubMed: 16611951]
- 142. Marshall JA, Hamman RF, Baxter J. High-fat, low-carbohydrate diet and the etiology of noninsulin-dependent diabetes mellitus: the San Luis Valley Diabetes Study. Am J Epidemiol. 1991; 134:590–603. [PubMed: 1951264]
- 143. Riserus U. Fatty acids and insulin sensitivity. Curr Opin Clin Nutr Metab Care. 2008; 11:100–5. [PubMed: 18301083]
- 144. Lindstrom J, Peltonen M, Eriksson JG, et al. High-fibre, low-fat diet predicts long-term weight loss and decreased type 2 diabetes risk: the Finnish Diabetes Prevention Study. Diabetologia. 2006; 49:912–20. [PubMed: 16541277]
- 145. Meyer K, Kushi L, Jacobs D, Folsom A. Dietary fat and incidence of type 2 diabetes in older Iowa women. Diabetes Care. 2001; 24:1528–1535. [PubMed: 11522694]
- 146. Salmerón J, Hu FB, Manson JE, et al. Dietary fat intake and risk of type 2 diabetes in women. Am J Clin Nutr. 2001; 73:1019–1026. [PubMed: 11382654]
- 147. Simila ME, Kontto JP, Valsta LM, Mannisto S, Albanes D, Virtamo J. Carbohydrate substitution for fat or protein and risk of type 2 diabetes in male smokers. Eur J Clin Nutr. 2012; 66:716–21. [PubMed: 22378225]
- 148. Song Y, Manson JE, Buring JE, Liu S. A prospective study of red meat consumption and type 2 diabetes in middle-aged and elderly women: The Women's Health study. Diabetes Care. 2004; 27:2108–2115. [PubMed: 15333470]

- 149. van Dam RM, Willett WC, Rimm EB, Stampfer MJ, Hu FB. Dietary fat and meat intake in relation to risk of type 2 diabetes in men. Diabetes Care. 2002; 25:417–424. [PubMed: 11874924]
- 150. Vessby B, Uusitupa M, Hermansen K, et al. Substituting dietary saturated for monounsaturated fat impairs insulin sensitivity in healthy men and women: The KANWU Study. Diabetologia. 2001; 44:312–9. [PubMed: 11317662]
- 151. Perez-Jimenez F, Lopez-Miranda J, Pinillos MD, et al. A Mediterranean and a high-carbohydrate diet improve glucose metabolism in healthy young persons. Diabetologia. 2001; 44:2038–43. [PubMed: 11719836]
- 152. Pan A, Sun Q, Bernstein AM, Manson JE, Willett WC, Hu FB. Changes in red meat consumption and subsequent risk of type 2 diabetes mellitus: three cohorts of US men and women. JAMA Intern Med. 2013; 173:1328–35. [PubMed: 23779232]
- 153. Micha R, Michas G, Mozaffarian D. Unprocessed red and processed meats and risk of coronary artery disease and type 2 diabetes--an updated review of the evidence. Curr Atheroscler Rep. 2012; 14:515–24. [PubMed: 23001745]
- 154. Gao D, Ning N, Wang C, et al. Dairy products consumption and risk of type 2 diabetes: systematic review and dose-response meta-analysis. Plos One. 2013; 8:e73965. [PubMed: 24086304]
- 155. Sluijs I, Forouhi NG, Beulens JW, et al. The amount and type of dairy product intake and incident type 2 diabetes: results from the EPIC-InterAct Study. Am J Clin Nutr. 2012; 96:382–390. [PubMed: 22760573]
- 156. Siri-Tarino PW, Sun Q, Hu FB, Krauss RM. Meta-analysis of prospective cohort studies evaluating the association of saturated fat with cardiovascular disease. Am J Clin Nutr. 2010; 91:535–46. [PubMed: 20071648]
- 157. Mozaffarian D, Micha R, Wallace S. Effects on coronary heart disease of increasing polyunsaturated fat in place of saturated fat: a systematic review and meta-analysis of randomized controlled trials. PLoS Med. 2010; 7:e1000252. [PubMed: 20351774]
- 158. Jakobsen MU, O'Reilly EJ, Heitmann BL, et al. Major types of dietary fat and risk of coronary heart disease: a pooled analysis of 11 cohort studies. Am J Clin Nutr. 2009; 89:1425–32. [PubMed: 19211817]
- 159. Farvid MS, Ding M, Pan A, et al. Dietary Linoleic Acid and Risk of Coronary Heart Disease: A Systematic Review and Meta-Analysis of Prospective Cohort Studies. Circulation. 2014
- 160. de Oliveira Otto MC, Mozaffarian D, Kromhout D, et al. Dietary intake of saturated fat by food source and incident cardiovascular disease: the Multi-Ethnic Study of Atherosclerosis. Am J Clin Nutr. 2012; 96:397–404. [PubMed: 22760560]
- 161. Hu FB, Stampfer MJ, Manson JE, et al. Dietary saturated fats and their food sources in relation to the risk of coronary heart disease in women. Am J Clin Nutr. 1999; 70:1001–8. [PubMed: 10584044]
- Halton TL, Willett WC, Liu S, et al. Low-carbohydrate-diet score and the risk of coronary heart disease in women. N Engl J Med. 2006; 355:1991–2002. [PubMed: 17093250]
- 163. de Lorgeril M, Renaud S, Salen P, et al. Mediterranean alpha-linolenic acid-rich diet in secondary prevention of coronary heart disease. Lancet. 1994; 343:1454–1459. [PubMed: 7911176]
- 164. Estruch R, Ros E, Salas-Salvado J, et al. Primary prevention of cardiovascular disease with a Mediterranean diet. N Engl J Med. 2013; 368:1279–90. [PubMed: 23432189]
- 165. Kabagambe EK, Baylin A, Ascherio A, Campos H. The type of oil used for cooking is associated with the risk of nonfatal acute myocardial infarction in Costa Rica. J Nutr. 2005; 135:2674–2679. [PubMed: 16251629]
- 166. Bingham SA, Hughes R, Cross AJ. Effect of white versus red meat on endogenous N-nitrosation in the human colon and further evidence of a dose response. J Nutr. 2002; 132:3522S–3525S. [PubMed: 12421881]
- 167. Bastide NM, Pierre FHF, Corpet DE. Heme iron from meat and risk of colorectal cancer: a metaanalysis and a review of the mechanisms involved. Cancer Prev Res. 2011; 4:177–184.
- 168. Joosen AMCP, Kuhnle GGC, Aspinall SM, et al. Effect of processed and red meat on endogenous nitrosation and DNA damage. Carcinogenesis. 2009; 30:1402–1407. [PubMed: 19498009]

- 169. Micha R, Wallace SK, Mozaffarian D. Red and processed meat consumption and risk of incident coronary heart disease, stroke, and diabetes mellitus a systematic review and meta-analysis. Circulation. 2010; 121:2271–2283. [PubMed: 20479151]
- 170. Rohrmann S, Overvad K, Bueno-de-Mesquita HB, et al. Meat consumption and mortality--results from the European prospective investigation into cancer and nutrition. BMC Med. 2013; 11:63. [PubMed: 23497300]
- 171. Pan A, Sun Q, Bernstein AM, et al. Red meat consumption and mortality: results from 2 prospective cohort studies. Arch Intern Med. 2012; 172:555–63. [PubMed: 22412075]
- 172. Bernstein AM, Sun Q, Hu FB, Stampfer MJ, Manson JE, Willett WC. Major dietary protein sources and risk of coronary heart disease in women. Circulation. 2010; 122:876–83. [PubMed: 20713902]
- 173. Lee JE, McLerran DF, Rolland B, et al. Meat intake and cause-specific mortality: a pooled analysis of Asian prospective cohort studies. Am J Clin Nutr. 2013; 98:1032–1041. [PubMed: 23902788]
- 174. Chen M, Pan A, Malik VS, Hu FB. Effects of dairy intake on body weight and fat: a metaanalysis of randomized controlled trials. Am J Clin Nutr. 2012; 96:735–747. [PubMed: 22932282]
- 175. Kai SHY, Bongard V, Simon C, et al. Low-fat and high-fat dairy products are differently related to blood lipids and cardiovascular risk score. Eur J Prev Cardiol. 2013; 21:1557–67. [PubMed: 24002126]
- 176. Pereira MA, Jacobs DR Jr, Van Horn L, Slattery ML, Kartashov AI, Ludwig DS. Dairy consumption, obesity, and the insulin resistance syndrome in young adults: the CARDIA Study. JAMA. 2002; 287:2081–2089. [PubMed: 11966382]
- 177. Fumeron F, Lamri A, Khalil CA, et al. Dairy consumption and the incidence of hyperglycemia and the metabolic syndrome results from a French prospective study, Data from the Epidemiological Study on the Insulin Resistance Syndrome (DESIR). Diabetes Care. 2011; 34:813–817. [PubMed: 21447660]
- 178. Rideout TC, Marinangeli C, Martin H, Browne RW, Rempel CB. Consumption of low-fat dairy foods for 6 months improves insulin resistance without adversely affecting lipids or bodyweight in healthy adults: a randomized free-living cross-over study. Nutr J. 2013; 12:1–9. [PubMed: 23282226]
- 179. Choi HK, Willett WC, Stampfer MJ, Rimm E, Hu FB. Dairy consumption and risk of type 2 diabetes mellitus in men: A prospective study. Arch Internal Med. 2005; 165:997–1003. [PubMed: 15883237]
- 180. Liu S, Choi HK, Ford E, et al. A prospective study of dairy intake and the risk of type 2 diabetes in women. Diabetes Care. 2006; 29:1579–1584. [PubMed: 16801582]
- 181. Elwood PC, Pickering JE, Givens DI, Gallacher JE. The consumption of milk and dairy foods and the incidence of vascular disease and diabetes: an overview of the evidence. Lipids. 2010; 45:925–939. [PubMed: 20397059]
- 182. Tong X, Dong JY, Wu ZW, Li W, Qin LQ. Dairy consumption and risk of type 2 diabetes mellitus: a meta-analysis of cohort studies. Eur J Clin Nutr. 2011; 65:1027–1031. [PubMed: 21559046]
- 183. Chen M, Sun Q, Giovannucci E, et al. Dairy consumption and risk of type 2 diabetes: 3 cohorts of US adults and an updated meta-analysis. BMC Med. 2014; 12:215. [PubMed: 25420418]
- 184. Umesawa M, Iso H, Date C, et al. Dietary intake of calcium in relation to mortality from cardiovascular disease the JACC Study. Stroke. 2006; 37:20–26. [PubMed: 16339476]
- 185. Zong G, Sun Q, Yu D, et al. Dairy consumption, type 2 diabetes and changes in cardiometabolic traits-a prospective cohort study of middle-aged and older Chinese in Beijing and Shanghai. Diabetes Care. 2013; 37:56–63. [PubMed: 24026553]
- 186. Qureshi AI, Suri MFK, Ahmed S, Nasar A, Divani AA, Kirmani JF. Regular egg consumption does not increase the risk of stroke and cardiovascular diseases. Med Sci Monit. 2006; 13:CR1– CR8. [PubMed: 17179903]
- 187. McCance, RA.; Widdowson, EM. Medical Research Council. The composition of foods. 1960.

- Weggemans RM, Zock PL, Katan MB. Dietary cholesterol from eggs increases the ratio of total cholesterol to high-density lipoprotein cholesterol in humans: a meta-analysis. Am J Clin Nutr. 2001; 73:885–891. [PubMed: 11333841]
- 189. Reaven GM, Abbasi F, Bernhart S, et al. Insulin resistance, dietary cholesterol, and cholesterol concentration in postmenopausal women. Metabolism. 2001; 50:594–597. [PubMed: 11319723]
- 190. Goodrow EF, Wilson TA, Houde SC, et al. Consumption of one egg per day increases serum lutein and zeaxanthin concentrations in older adults without altering serum lipid and lipoprotein cholesterol concentrations. J Nutr. 2006; 136:2519–2524. [PubMed: 16988120]
- 191. Wenzel AJ, Gerweck C, Barbato D, Nicolosi RJ, Handelman GJ, Curran-Celentano J. A 12-wk egg intervention increases serum zeaxanthin and macular pigment optical density in women. J Nutr. 2006; 136:2568–2573. [PubMed: 16988128]
- 192. Katz DL, Evans MA, Nawaz H, et al. Egg consumption and endothelial function: a randomized controlled crossover trial. Int J Cardiol. 2005; 99:65–70. [PubMed: 15721501]
- 193. Njike V, Faridi Z, Dutta S, Gonzalez-Simon AL, Katz DL. Daily egg consumption in hyperlipidemic adults-Effects on endothelial function and cardiovascular risk. Nutr J. 2010:9. [PubMed: 20187960]
- 194. Shin JY, Xun P, Nakamura Y, He K. Egg consumption in relation to risk of cardiovascular disease and diabetes: a systematic review and meta-analysis. Am J Clin Nutr. 2013; 98:146–59. [PubMed: 23676423]
- 195. Zheng J, Huang T, Yu Y, Hu X, Yang B, Li D. Fish consumption and CHD mortality: an updated meta-analysis of seventeen cohort studies. Public Health Nutr. 2012; 15:725–737. [PubMed: 21914258]
- 196. Mente A, de Koning L, Shannon HS, Anand SS. A systematic review of the evidence supporting a causal link between dietary factors and coronary heart disease. Arch Intern Med. 2009; 169:659–69. [PubMed: 19364995]
- 197. Mozaffarian D, Wu JHY. Omega-3 fatty acids and cardiovascular disease: Effects on risk factors, molecular pathways, and clinical events. J Am Coll Cardiol. 2011; 58:2047–2067. [PubMed: 22051327]
- 198. Mozaffarian D, Rimm EB. Fish intake, contaminants, and human health: evaluating the risks and the benefits. JAMA. 2006; 296:1885–1899. [PubMed: 17047219]
- 199. Yuan J-M, Ross RK, Gao Y-T, Mimi CY. Fish and shellfish consumption in relation to death from myocardial infarction among men in Shanghai, China. Am J Epidemiol. 2001; 154:809– 816. [PubMed: 11682363]
- 200. Ness AR, Gallacher JEJ, Bennett PD, et al. Advice to eat fish and mood: a randomised controlled trial in men with angina. Nutr Neurosci. 2003; 6:63–65. [PubMed: 12608739]
- 201. Burr ML. Secondary prevention of CHD in UK men: the Diet and Reinfarction Trial and its sequel. Proceedings of the Nutrition Society. 2007; 66:9–15. [PubMed: 17343767]
- 202. Ness ARHJ, Elwood PC, Whitley E, Smith GD, Burr ML. The long-term effect of dietary advice in men with coronary disease: follow-up of the Diet and Reinfarction trial (DART). Eur J Clin Nutr. 2002; 56:512–8. [PubMed: 12032650]
- 203. Rizos EC, Ntzani EE, Bika E, Kostapanos MS, Elisaf MS. Association between omega-3 fatty acid supplementation and risk of major cardiovascular disease events: a systematic review and meta-analysis. JAMA. 2012; 308:1024–1033. [PubMed: 22968891]
- 204. Wallin A, Di Giuseppe D, Orsini N, Patel PS, Forouhi NG, Wolk A. Fish Consumption, Dietary Long-Chain n-3 Fatty Acids, and Risk of Type 2 Diabetes Systematic review and meta-analysis of prospective studies. Diabetes Care. 2012; 35:918–929. [PubMed: 22442397]
- 205. Wu JHY, Micha R, Imamura F, et al. Omega-3 fatty acids and incident type 2 diabetes: a systematic review and meta-analysis. Br J Nutr. 2012; 107:S214–S227. [PubMed: 22591895]
- 206. Yamagishi K, Iso H, Date C, et al. Fish, ω-3 polyunsaturated fatty acids, and mortality from cardiovascular diseases in a nationwide community-based cohort of Japanese men and women: The JACC (Japan Collaborative Cohort Study for Evaluation of Cancer Risk) Study. J Am Coll Cardiol. 2008; 52:988–996. [PubMed: 18786479]

- 207. Iso H, Kobayashi M, Ishihara J, et al. Intake of fish and n3 fatty acids and risk of coronary heart disease among Japanese the Japan Public Health Center-Based (JPHC) Study Cohort I. Circulation. 2006; 113:195–202. [PubMed: 16401768]
- 208. Nakamura Y, Ueshima H, Okamura T, et al. Association between fish consumption and all-cause and cause-specific mortality in Japan: NIPPON DATA80, 1980–99. Am J Med. 2005; 118:239– 245. [PubMed: 15745721]
- 209. Kris-Etherton PM, Hu FB, Ros E, Sabaté J. The role of tree nuts and peanuts in the prevention of coronary heart disease: multiple potential mechanisms. J Nutr. 2008; 138:1746S–1751S. [PubMed: 18716180]
- 210. Sabaté J, Oda K, Ros E. Nut consumption and blood lipid levels: a pooled analysis of 25 intervention trials. Arch Intern Med. 2010; 170:821–827. [PubMed: 20458092]
- 211. Banel DK, Hu FB. Effects of walnut consumption on blood lipids and other cardiovascular risk factors: a meta-analysis and systematic review. Am J Clin Nutr. 2009; 90:56–63. [PubMed: 19458020]
- 212. Kris-Etherton PM, Zhao G, Binkoski AE, Coval SM, Etherton TD. The effects of nuts on coronary heart disease risk. Nutr Rev. 2001; 59:103–11. [PubMed: 11368503]
- 213. Zhou D, Yu H, He F, et al. Nut consumption in relation to cardiovascular disease risk and type 2 diabetes: a systematic review and meta-analysis of prospective studies. Am J Clin Nutr. 2014; 100:270–7. [PubMed: 24808491]
- 214. Guo K, Zhou Z, Jiang Y, Li W, Li Y. Meta-analysis of prospective studies on the effects of nut consumption on hypertension and type 2 diabetes mellitus. J Diabetes. 2015; 7:202–12. [PubMed: 24893671]
- 215. Flores-Mateo G, Rojas-Rueda D, Basora J, Ros E, Salas-Salvado J. Nut intake and adiposity: meta-analysis of clinical trials. Am J Clin Nutr. 2013; 97:1346–55. [PubMed: 23595878]
- 216. Smith JD, Hou T, Ludwig DS, et al. Changes in intake of protein foods, carbohydrate amount and quality, and long-term weight change: results from 3 prospective cohorts. Am J Clin Nutr. 2015; 101:1216–24. [PubMed: 25854882]
- 217. Trichopoulou A, Costacou T, Bamia C, Trichopoulos D. Adherence to a Mediterranean diet and survival in a Greek population. New Engl J Med. 2003; 348:2599–2608. [PubMed: 12826634]
- 218. Dilis V, Katsoulis M, Lagiou P, Trichopoulos D, Naska A, Trichopoulou A. Mediterranean diet and CHD: the Greek European prospective investigation into cancer and nutrition cohort. Br J Nutr. 2012; 108:699–709. [PubMed: 22894912]
- 219. Mitrou PN, Kipnis V, Thiébaut ACM, et al. Mediterranean dietary pattern and prediction of allcause mortality in a US population: results from the NIH-AARP Diet and Health Study. Arch Intern Med. 2007; 167:2461–2468. [PubMed: 18071168]
- 220. Buckland G, González CA, Agudo A, et al. Adherence to the Mediterranean diet and risk of coronary heart disease in the Spanish EPIC Cohort Study. Am J Epidemiol. 2009; 170:1518–29. [PubMed: 19903723]
- 221. de Lorgeril M, Salen P, Martin J-L, Monjaud I, Delaye J, Mamelle N. Mediterranean diet, traditional risk factors, and the rate of cardiovascular complications after myocardial infarction. Heart Failure. 1999; 11:6.
- 222. Barzi F, Woodward M, Marfisi RM, Tavazzi L, Valagussa F, Marchioli R. Mediterranean diet and all-causes mortality after myocardial infarction: results from the GISSI-Prevenzione trial. Eur J Clin Nutr. 2003; 57:604–611. [PubMed: 12700623]
- 223. Singh RB, Dubnov G, Niaz MA, et al. Effect of an Indo-Mediterranean diet on progression of coronary artery disease in high risk patients (Indo-Mediterranean Diet Heart Study): a randomised single-blind trial. Lancet. 2002; 360:1455–1461. [PubMed: 12433513]
- 224. Venn BJ, Perry T, Green TJ, et al. The effect of increasing consumption of pulses and wholegrains in obese people: a randomized controlled trial. J Am Coll Nutr. 2010; 29:365–372. [PubMed: 21041811]
- 225. Hermsdorff HHM, Zulet MÁ, Abete I, Martínez JA. A legume-based hypocaloric diet reduces proinflammatory status and improves metabolic features in overweight/obese subjects. Eur J Nutr. 2011; 50:61–69. [PubMed: 20499072]

- 226. Jenkins DJA, Kendall CWC, Augustin LSA, et al. Effect of legumes as part of a low glycemic index diet on glycemic control and cardiovascular risk factors in type 2 diabetes mellitus: a randomized controlled trial. Arch Internal Med. 2012; 172:1653–1660. [PubMed: 23089999]
- 227. Mollard RC, Luhovyy BL, Panahi S, Nunez M, Hanley A, Anderson GH. Regular consumption of pulses for 8 weeks reduces metabolic syndrome risk factors in overweight and obese adults. Br J Nutr. 2012; 108:S111–S122. [PubMed: 22916807]
- 228. Liu J, Mazzone PJ, Cata JP, et al. Serum free fatty acid biomarkers of lung cancer. Chest. 2014; 146:670–679. [PubMed: 24743744]
- 229. Anderson JW, Major AW. Pulses and lipaemia, short-and long-term effect: potential in the prevention of cardiovascular disease. Br J Nutr. 2002; 88:263–271.
- 230. Bazzano LA, Thompson AM, Tees MT, Nguyen CH, Winham DM. Non-soy legume consumption lowers cholesterol levels: a meta-analysis of randomized controlled trials. Nutr Metab Cardiovasc Dis. 2011; 21:94–103. [PubMed: 19939654]
- 231. Jayalath VH, de Souza RJ, Sievenpiper JL, et al. Effect of dietary pulses on blood pressure: a systematic review and meta-analysis of controlled feeding trials. Am J Hypertens. 2013; 27:56– 64. [PubMed: 24014659]
- 232. Afshin A, Micha R, Khatibzadeh S, Mozaffarian D. Consumption of nuts and legumes and risk of incident ischemic heart disease, stroke, and diabetes: a systematic review and meta-analysis. Am J Clin Nutr. 2014:101.
- 233. Shi ZQ, Tang JJ, Wu H, Xie CY, He ZZ. Consumption of nuts and legumes and risk of stroke: A meta-analysis of prospective cohort studies. Nutr Metab Cardiovas Dis. 2014; 24:1262–71.
- 234. Bernstein AM, Pan A, Rexrode KM, et al. Dietary protein sources and the risk of stroke in men and women. Stroke. 2012; 43:637–44. [PubMed: 22207512]
- 235. Ho SC, Woo JLF, Leung SSF, Sham ALK, Lam TH, Janus ED. Intake of soy products is associated with better plasma lipid profiles in the Hong Kong Chinese population. J Nutr. 2000; 130:2590–2593. [PubMed: 11015494]
- 236. Agrawal S, Ebrahim S. Association between legume intake and self-reported diabetes among adult men and women in India. BMC Public Health. 2013; 13:706–19. [PubMed: 23915141]
- 237. Villegas R, Gao Y-T, Yang G, et al. Legume and soy food intake and the incidence of type 2 diabetes in the Shanghai Women's Health Study. Am J Clin Nutr. 2008; 87:162–167. [PubMed: 18175751]
- 238. Zhang X, Shu XO, Gao Y-T, et al. Soy food consumption is associated with lower risk of coronary heart disease in Chinese women. J Nutr. 2003; 133:2874–2878. [PubMed: 12949380]
- 239. Worm B, Barbier EB, Beaumont N, et al. Impacts of biodiversity loss on ocean ecosystem services. Science. 2006; 314:787–790. [PubMed: 17082450]
- 240. Jenkins DJA, Sievenpiper JL, Pauly D, Sumaila UR, Kendall CWC, Mowat FM. Are dietary recommendations for the use of fish oils sustainable? Canadian Med Assoc J. 2009; 180:633– 637.
- 241. Hawkes C, Popkin BM. Can the sustainable development goals reduce the burden of nutritionrelated non-communicable diseases without truly addressing major food system reforms? BMC Med. 2015; 13:1–3. [PubMed: 25563062]
- 242. Appel LJ, Moore TJ, Obarzanek E, et al. A clinical trial of the effects of dietary patterns on blood pressure. DASH Collaborative Research Group. N Engl J Med. 1997; 336:1117–24. [PubMed: 9099655]
- 243. Esposito K, Chiodini P, Maiorino MI, Bellastella G, Panagiotakos D, Giugliano D. Which diet for prevention of type 2 diabetes? A meta-analysis of prospective studies. Endocrine. 2014:1–10.
- 244. O'Donnell MJ, Xavier D, Liu L, et al. Risk factors for ischaemic and intracerebral haemorrhagic stroke in 22 countries (the INTERSTROKE study): a case-control study. Lancet. 2010; 376:112– 123. [PubMed: 20561675]
- 245. Hu D, Huang J, Wang Y, Zhang D, Qu Y. Fruits and vegetables consumption and risk of stroke a meta-analysis of prospective cohort studies. Stroke. 2014; 45:1613–1619. [PubMed: 24811336]
- 246. Wang X, Ouyang Y, Liu J, et al. Fruit and vegetable consumption and mortality from all causes, cardiovascular disease, and cancer: systematic review and dose-response meta-analysis of prospective cohort studies. Br Med J. 2014; 349:g4490. [PubMed: 25073782]

- 247. Nerbass FB, Pecoits-Filho R, McIntyre NJ, McIntyre CW, Willingham FC, Taal MW. Demographic associations of high estimated sodium intake and frequency of consumption of high-sodium foods in people with chronic kidney disease stage 3 in England. J Renal Nutr. 2014; 24:236–242.
- 248. Krebs-Smith SM, Guenther PM, Subar AF, Kirkpatrick SI, Dodd KW. Americans do not meet federal dietary recommendations. J Nutr. 2010; 140:1832–1838. [PubMed: 20702750]
- Kotchen TA, Cowley AW Jr, Frohlich ED. Salt in health and disease--a delicate balance. N Engl J Med. 2013; 368:2531–2. [PubMed: 23802533]
- 250. Powles J, Fahimi S, Micha R, et al. Global, regional and national sodium intakes in 1990 and 2010: a systematic analysis of 24 h urinary sodium excretion and dietary surveys worldwide. BMJ Open. 2013:3.
- 251. Mente A, O'Donnell MJ, Rangarajan S, et al. Association of urinary sodium and potassium excretion with blood pressure. N Engl J Med. 2014; 371:601–11. [PubMed: 25119606]
- 252. Graudal NA, Hubeck-Graudal T, Jurgens G. Effects of low sodium diet versus high sodium diet on blood pressure, renin, aldosterone, catecholamines, cholesterol, and triglyceride. Cochrane Database Syst Rev. 2011:CD004022. [PubMed: 22071811]
- 253. He FJ, Li J, Macgregor GA. Effect of longer-term modest salt reduction on blood pressure. Cochrane Database Syst Rev. 2013; 4:CD004937. [PubMed: 23633321]
- 254. Sacks FM, Svetkey LP, Vollmer WM, et al. Effects on blood pressure of reduced dietary sodium and the Dietary Approaches to Stop Hypertension (DASH) diet. DASH-Sodium Collaborative Research Group. N Engl J Med. 2001; 344:3–10. [PubMed: 11136953]
- 255. TOHP Investigators. Effects of weight loss and sodium reduction intervention on blood pressure and hypertension incidence in overweight people with high-normal blood pressure. The Trials of Hypertension Prevention, phase II. The Trials of Hypertension Prevention Collaborative Research Group. Arch Intern Med. 1997; 157:657–67. [PubMed: 9080920]
- 256. Bibbins-Domingo K, Chertow GM, Coxson PG, et al. Projected effect of dietary salt reductions on future cardiovascular disease. N Engl J Med. 2010; 362:590–9. [PubMed: 20089957]
- 257. Coxson PG, Cook NR, Joffres M, et al. Mortality benefits from US population-wide reduction in sodium consumption: projections from 3 modeling approaches. Hypertension. 2013; 61:564–70. [PubMed: 23399718]
- 258. Aburto NJ, Ziolkovska A, Hooper L, Elliott P, Cappuccio FP, Meerpohl JJ. Effect of lower sodium intake on health: systematic review and meta-analyses. BMJ. 2013; 346:f1326. [PubMed: 23558163]
- 259. Ekinci EI, Clarke S, Thomas MC, et al. Dietary salt intake and mortality in patients with type 2 diabetes. Diabetes Care. 2011; 34:703–9. [PubMed: 21289228]
- 260. O'Donnell MJ, Yusuf S, Mente A, et al. Urinary sodium and potassium excretion and risk of cardiovascular events. JAMA. 2011; 306:2229–38. [PubMed: 22110105]
- 261. Stolarz-Skrzypek K, Kuznetsova T, Thijs L, et al. Fatal and nonfatal outcomes, incidence of hypertension, and blood pressure changes in relation to urinary sodium excretion. JAMA. 2011; 305:1777–85. [PubMed: 21540421]
- 262. Thomas MC, Moran J, Forsblom C, et al. The association between dietary sodium intake, ESRD, and all-cause mortality in patients with type 1 diabetes. Diabetes Care. 2011; 34:861–6. [PubMed: 21307382]
- 263. O'Donnell M, Mente A, Rangarajan S, et al. Urinary sodium and potassium excretion, mortality, and cardiovascular events. N Engl J Med. 2014; 371:612–23. [PubMed: 25119607]
- 264. Pfister R, Michels G, Sharp SJ, Luben R, Wareham NJ, Khaw KT. Estimated urinary sodium excretion and risk of heart failure in men and women in the EPIC-Norfolk study. Eur J Heart Fail. 2014; 16:394–402. [PubMed: 24464931]
- 265. Saulnier PJ, Gand E, Hadjadj S, Group SS. Sodium and cardiovascular disease. N Engl J Med. 2014; 371:2135–6. [PubMed: 25427120]
- 266. Graudal N, Jurgens G, Baslund B, Alderman MH. Compared with usual sodium intake, low- and excessive-sodium diets are associated with increased mortality: a meta-analysis. Am J Hypertens. 2014; 27:1129–37. [PubMed: 24651634]

- 267. Cobb LK, Anderson CA, Elliott P, et al. Methodological issues in cohort studies that relate sodium intake to cardiovascular disease outcomes: a science advisory from the American Heart Association. Circulation. 2014; 129:1173–86. [PubMed: 24515991]
- 268. Mitka M. IOM report: Evidence fails to support guidelines for dietary salt reduction. JAMA. 2013; 309:2535–6. [PubMed: 23800912]
- 269. O'Donnell M, Mente A, Yusuf S. Sodium intake and cardiovascular health. Circ Res. 2015; 116:1046–57. [PubMed: 25767289]
- 270. Oparil S. Low sodium intake--cardiovascular health benefit or risk? N Engl J Med. 2014; 371:677–9. [PubMed: 25119614]
- 271. World Health Organization. World Health Organization. Global Status Report on Alcohol and Health 2014. 2014.
- 272. Smyth A, Teo K, Rangarajan S, et al. Alcohol consumption and cardiovascular disease, cancer, injury, hospitalization, and mortality. Lancet. 2015 In Press.
- 273. Brien SE, Ronksley PE, Turner BJ, Mukamal KJ, Ghali WA. Effect of alcohol consumption on biological markers associated with risk of coronary heart disease: systematic review and metaanalysis of interventional studies. BMJ. 2011; 342:d636. [PubMed: 21343206]
- 274. Ferrari P, Licaj I, Muller DC, et al. Lifetime alcohol use and overall and cause-specific mortality in the European Prospective Investigation into Cancer and nutrition (EPIC) study. BMJ Open. 2014; 4:e005245.
- 275. Zhang C, Qin YY, Chen Q, et al. Alcohol intake and risk of stroke: a dose-response meta-analysis of prospective studies. Int J Cardiol. 2014; 174:669–77. [PubMed: 24820756]
- 276. Roerecke M, Rehm J. Irregular heavy drinking occasions and risk of ischemic heart disease: a systematic review and meta-analysis. Am J Epidemiol. 2010; 171:633–44. [PubMed: 20142394]
- 277. U.S. Department of Health and Human Services and the US Department of Agriculture. Promotion OoDPaH. Scientific Report of the 2015 Dietary Guidelines Advisory Committee. Washington DC: Office of Disease Preventio and Health Promotion USDHHS; 2015. p. 571
- 278. Appel LJ, Sacks FM, Carey VJ, et al. Effects of protein, monounsaturated fat, and carbohydrate intake on blood pressure and serum lipids: results of the OmniHeart randomized trial. JAMA. 2005; 294:2455–64. [PubMed: 16287956]
- 279. Reedy J, Krebs-Smith SM, Miller PE, et al. Higher diet quality is associated with decreased risk of all-cause, cardiovascular disease, and cancer mortality among older adults. J Nutr. 2014; 144:881–9. [PubMed: 24572039]
- 280. Struijk EA, May AM, Wezenbeek NL, et al. Adherence to dietary guidelines and cardiovascular disease risk in the EPIC-NL cohort. Int J Cardiol. 2014; 176:354–9. [PubMed: 25107447]
- 281. Jenkins DJ, Kendall CW, Marchie A, et al. Effects of a dietary portfolio of cholesterol-lowering foods vs lovastatin on serum lipids and C-reactive protein. JAMA. 2003; 290:502–10. [PubMed: 12876093]
- 282. Jenkins DJ, Jones PJ, Lamarche B, et al. Effect of a dietary portfolio of cholesterol-lowering foods given at 2 levels of intensity of dietary advice on serum lipids in hyperlipidemia: a randomized controlled trial. JAMA. 2011; 306:831–9. [PubMed: 21862744]
- 283. Jenkins DJ, Kendall CW, Faulkner DA, et al. Assessment of the longer-term effects of a dietary portfolio of cholesterol-lowering foods in hypercholesterolemia. Am J Clin Nutr. 2006; 83:582– 91. [PubMed: 16522904]
- 284. Howard BV, Van Horn L, Hsia J, et al. Low-fat dietary pattern and risk of cardiovascular disease: the Women's Health Initiative Randomized Controlled Dietary Modification Trial. JAMA. 2006; 295:655–66. [PubMed: 16467234]
- 285. Look ARG, Wing RR, Bolin P, et al. Cardiovascular effects of intensive lifestyle intervention in type 2 diabetes. N Engl J Med. 2013; 369:145–54. [PubMed: 23796131]
- 286. Hawkes, C. The influence of trade liberalization on global dietary change: the case of vegetable oils, meat and highly processed foods. In: Hawkes, C.; Blouin, C.; Henson, S.; Drager, N.; Dubé, L., editors. Trade, Food, Diet and Health: Perspectives and Policy Options. New York, NY: Wiley-Blackwell; 2010. p. 36-59.
- 287. Davis, M. The Monster at Our Door: The Global Threat of Avian Flu. New York, NY: Holt Paperbacks; 2006.

- 288. Babu, SC.; Blom, S. 2020 Conference Brief 6. Washington DC: International Food Policy Research Institute; 2014. Building resilience for food and nutrition security; p. 1-4.
- Hawkes C, Thow A, Downs S, et al. Identifying effective food systems solutions for nutrition and noncommunicable diseases: creating policy coherence in the fats supply chain. SCN News. 2013; 40:39–47.
- 290. Winne, M. Closing the Food Gap: Resetting the Table in the Land of Plenty. New York City: Beacon Press; 2009.
- 291. Chavasit V, Kasemsup V, Tontisirin K. Thailand conquered under-nutrition very successfully but has not slowed obesity. Obes Rev. 2013; 14:96–105. [PubMed: 24102927]
- 292. Coitinho D, Monteiro C, Popkin B. What Brazil is doing to promote healthy diets and active lifestyles. Public Health Nutr. 2002; 5:263–7. [PubMed: 12027293]
- 293. Unit for Policy Coherence for Development. Secretary-General OOot. Working Paper No 1. Paris: Organization for Economic Cooperation and Development; 2012. Policy Framework For Policy Coherence For Development; p. 46
- 294. Blouin C. Trade policy and health: from conflicting interests to policy coherence. Bull World Health Org. 2007; 85:169–173. [PubMed: 17486206]
- 295. Blouin C, Chopra M, Hoeven R. Trade and health 3: trade and the social determinants of health. Lancet. 2009; 373:502–507. [PubMed: 19167058]
- 296. Nilsson M, Zamparutti T, Petersen JE, Nykvist B, Rudberg P, McGuinn J. Understanding policy coherence: Analytical framework and examples of sector–environmental policy interactions in the EU. Envir Policy Governance. 2012; 22:395–423.
- 297. Igumbor EU, Sanders D, Puoane TR, et al. "Big Food," the consumer food environment, health, and the policy response in South Africa. PLoS Med. 2012; 9:e1001253. [PubMed: 22802733]
- 298. Swinburn BA, Sacks G, Hall KD, et al. The global obesity pandemic: shaped by global drivers and local environments. Lancet. 2011; 378:804–814. [PubMed: 21872749]
- 299. Thow AM, Hawkes C. Global sugar guidelines: an opportunity to strengthen nutrition policy. Public Health Nutr. 2014; 17:2151–2155. [PubMed: 25791503]
- 300. Burgan, M.; Winne, M. Doing food policy councils eight: A guide to development and action. Santa Fe: Mark Winne Associaties; 2012.
- 301. Parfitt J, Barthel M, Macnaughton S. Food waste within food supply chains: quantification and potential for change to 2050. Phil Trans R Soc B: Bio Sci. 2010; 365:3065–3081.
- 302. Popkin B, Monteiro C, Swinburn B. Overview: Bellagio conference on program and policy options for preventing obesity in the low- and middle-income countries. Obes Rev. 2013; 14:1–8. [PubMed: 24102826]
- 303. Roodenburg A, Popkin B, Seidell J. Development of international criteria for a front of package nutrient profiling system: international Choices Programme. Eur J Clin Nutr. 2011; 65:1190– 1200. [PubMed: 21697817]
- 304. Corvalán C, Reyes M, Garmendia ML, Uauy R. Structural responses to the obesity and noncommunicable diseases epidemic: The Chilean law of food labeling and advertising. Obes Rev. 2013; 14:79–87. [PubMed: 24102671]
- 305. Hawkes C, Smith TG, Jewell J, et al. Smart food policies for obesity prevention. Lancet. 2015
- 306. Vyth EL, Steenhuis IH, Roodenburg AJ, Brug J, Seidell JC. Front-of-pack nutrition label stimulates healthier product development: a quantitative analysis. Int J Behav Nutr Phys Act. 2010; 7:65. [PubMed: 20825645]
- 307. Godfray H, Crute IR, Haddad L, et al. The future of the global food system. Phil Trans R Soc B: Bio Sci. 2010; 365:2769–2777.

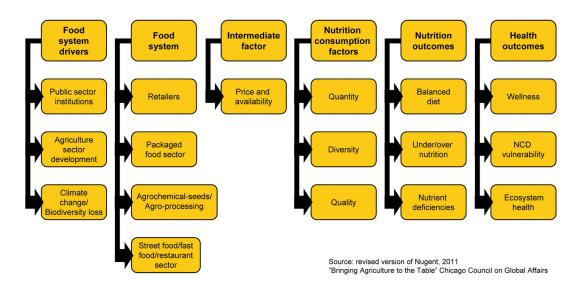


Figure 1.

Food System Impact on Nutrition-Related Non-Communicable Diseases

Anand et al.

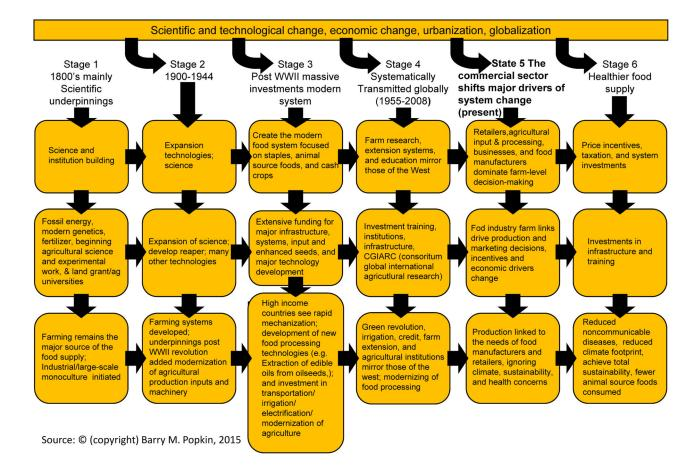
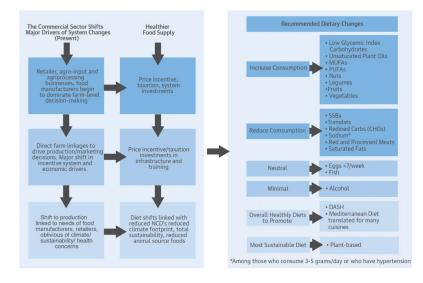
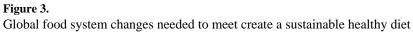
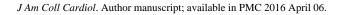


Figure 2.

Stages of Global Agricultural System's Development







Food	HIC			L/MIC			Sustainability
	Definitely Known	Suggested	Strength of Evidence	Definitely	Suggested	Strength of Evidence	
Refined carbohydrates (solid foods)	Refined, high-glycemic carbohydrates are associated with T2DM and CHD	Refined, high- glycemic carbohydrates adversely affect the lipid profile	High (Prospective cohort, RCT, SRMA of both RCT and Prospective cohorts)	None	Refined, high- glycemic index carbohydrates are associated with T2DM, markers of central adiposity, blood pressure, insulin, and lipids.	Moderate (cross sectional, RCT)	Moderate
Sugar-sweetened beverages	Excessive sugar- sweetened beverage consumption is associated with CVD mortality, stroke, obesity, hypertension, and T2DM.	None	High (Prospective cohort, RCT, SRMA of both RCT and prospective cohorts)	None	None	Absent	Low
Saturated fais	None	Replacement of saturated fats with unsaturated plant fats or low-glycemic carbohydrates reduces the risk of cardiovascular disease, and reduces LDL-cholesterol, without adversely affecting HDL-C.	High (Prospective cohort, RCT, SRMA of both RCT and prospective cohorts)	None	None	None	Low; higher saturated fat from palm oil is unsustainable
<i>Trans</i> fatty acids	Replacement of trans fatty acids with unsaturated plant fats or low-glycemic carbohydrates reduces the risk of CVD, and reduces LDL-cholesterol, without adversely affecting HDL- C.	None	High (Prospective cohort, RCT, SRMA of both RCT and prospective cohorts)	None	None	None	low
Unsaturated fatty acids (MUFA, PUFA)	Diets higher in unsaturated plant fats (mono-unsaturated and polyunsaturated fats from plants and fish) reduce risk of CVD, and improve the lipid profile.	None	High (Prospective cohort, RCT, SRMA of both RCT and prospective cohorts)	None	None	None	Low
Red and processed meat	Red and processed meats are associated with CHD and T2DM	Red and processed meats are associated with stroke.	Moderate (SRMA of prospective cohorts, prospective cohorts)	None	No association between red meat	Low (one pooled analysis)	Very HighMeat production is

Author Manuscript

Anand et al.

Table 1

Summary of evidence of associations between major foods and cardiovascular disease.

Author Manus	
uscript	

=
<u> </u>
Z
0
<
_
B
=
<u> </u>
S
Õ
¥
0
÷.

Food	HIC			L/MIC			Sustainability
	Definitely Known	Suggested	Strength of Evidence	Definitely	Suggested	Strength of Evidence	
					consumption and CVD in LMIC. consumption and CVD in LMIC.	'D in LMIC. 'D in LMIC.	harmful to the environment
Dairy	None	Higher low-fat and fermented dairy products are inversely associated with CVD, blood pressure, and improved serum lipids.	Moderate (SRMA of prospective cohorts, prospective cohorts, RCTs, SRMA of RCTs)	None	Consuming dairy is associated with reduced risk of T2DM	Low (single prospective cohort)	Very High Cow's milk production is harmful to the environment; resource - intensive
Eggs	None	Consuming <7 eggs per week does not increase risk of CVD, nor do they affect the lipid profile	Low (SRMA of prospective cohorts, SRMA of RCTS on lipids)	None	Moderate egg consumption appears protective against CVD	Low (unpublished case- control data from 3 large international studies)	Moderate
Fish	None	Long chain omega-3 fats from fish reduce multiple CVD risk factors	Low (SRMA of prospective cohorts, large RCTs that conflict)	None.	Considerable heterogeneity in the association between fish and CVD outcomes	Low (unpublished case- control data from 3 large international studies)	Sustainability of fish is challenging
Nuts	Many varieties of nuts show beneficial effects on LDL-C, the LDL-C:HDL- C ratio, TC, and triglycerides; and nuts reduce CFID risk and hypertension, but not stroke.	Nuts may reduce risk of T2DM	High (Prospective cohort, RCT, SRMA of both RCT and prospective cohorts)	None	Nuts are not associated with CVD outcomes	Weak (single observational study)	Sustainable alternative protein source to meat
Legumes	Legumes show beneficial effects on LDL-C, the LDL-C:HDL-C ratio, TC, and triglycerides; and nuts reduce CHD risk and hypertension, but not stroke.	Legumes reduce CHD risk, but not stroke risk	High (Prospective cohort, RCT, SRMA of both RCT and prospective cohorts)	None	Legume consumption reduces risk of CHD, type 2 diabetes.	Weak (small number of prospective cohort studies, cross sectional association)	Sustainable alternative protein source to meat
Fruits and vegetables	Diets high in fruits and vegetables reduce BP, TC, LDL-C, and HDL-C and protect against CVD.	None	High (Prospective cohort, RCT, SRMA of both RCT and prospective cohorts)	None	Protective role of fruits and vegetables against CVD	Weak (small number of prospective studies)	Sustainable source of carbohydrate energy and micronutrients
Sodium	None	Lower sodium diets reduce blood pressure, but the association between lower sodium and CVD is unclear.	Low (conflicting observational and RCT data)	None	Excessive or low-sodium diets are associated with CVD	Low (single multi- country study)	Low

Author Manuscript

Food	HIC			L/MIC			Sustainability
	Definitely Known	Suggested	Strength of Evidence	Definitely	Suggested	Strength of Evidence	
Alcohol	Compared with non- alcoholic beverages, alcoholic beverages raise HDL-C.	Compared with not drinking, moderate drinking (up to 5 g ethanol/d) may reduce risk of CVD; but higher intakes(>30 g/d and above) increase risk of hemorrhagic stroke and cancers	Low (Prospective cohort, SRMA of prospective cohorts, SRMA of RCT)	None	Alcohol does not reduce risk of MI in LMIC	Low (single multi- country study)	Low
DASH Dietary Pattern	Following a DASH dietary pattern lowers blood pressure and serum lipid risk factors for CVD.	Higher DASH diet scores are associated with reduced all- cause mortality, CVD, and cancer mortality.	Moderate (RCT data, prospective cohorts, but no long-term event trials)	None	None	None	Low if only plant-based; Moderate when uses low-fat dairy as key aspect
Dietary Portfolio	Following the Dietary Portfolio approach lowers blood pressure and serum lipid risk factors for CVD.	none	Moderate (strong RCT data, but no event trials)	None	None	None	Focus on plant foods enhances sustainability
Mediterranean Diet	Following a Mediterranean Diet is associated with reduced CVD, blood pressure and serum lipid risk factors for CVD.	none	High (SRMA of both RCT and prospective cohorts, prospective cohorts, RCTs)	None	None	None	Low

Anand et al.

J Am Coll Cardiol. Author manuscript; available in PMC 2016 April 06.