

# **City Research Online**

# City, University of London Institutional Repository

**Citation:** Liu, X. & Banerjee, J. R. (2016). Free vibration analysis for plates with arbitrary boundary conditions using a novel spectral-dynamic stiffness method. Computers and Structures, 164, pp. 108-126. doi: 10.1016/j.compstruc.2015.11.005

This is the accepted version of the paper.

This version of the publication may differ from the final published version.

Permanent repository link: https://openaccess.city.ac.uk/id/eprint/14353/

Link to published version: https://doi.org/10.1016/j.compstruc.2015.11.005

**Copyright:** City Research Online aims to make research outputs of City, University of London available to a wider audience. Copyright and Moral Rights remain with the author(s) and/or copyright holders. URLs from City Research Online may be freely distributed and linked to.

**Reuse:** Copies of full items can be used for personal research or study, educational, or not-for-profit purposes without prior permission or charge. Provided that the authors, title and full bibliographic details are credited, a hyperlink and/or URL is given for the original metadata page and the content is not changed in any way.

 City Research Online:
 http://openaccess.city.ac.uk/
 publications@city.ac.uk

## Free vibration analysis for plates with arbitrary boundary conditions using a novel spectral-dynamic stiffness method

X. Liu\*, J.R. Banerjee

School of Mathematics, Computer Science & Engineering, City University London, London ECIV 0HB, UK

#### Abstract

An exact method for free vibration analysis of plates with arbitrary boundary conditions is presented. This is achieved by integrating the spectral method into the classical dynamic stiffness method. The formulation satisfies the governing differential equation exactly and any arbitrary boundary conditions are satisfied in a series sense. The Wittrick-Williams algorithm is enhanced with several elegant techniques to obtain solutions. The exactness and computational efficiency of the method are demonstrated by comparing results obtained from other methods. Finally, mathematical and physical insights are gained and significant conclusions are drawn for various analytical methods for free vibration analysis of plates.

*Keywords:* spectral-dynamic stiffness method, free vibration of plates, arbitrary boundary conditions, Wittrick-Williams algorithm, analytical methods

### 1. Introduction

The free vibration of rectangular plates is a historical problem [1] for over two centuries which has given birth to many fundamental methods like the Rayleigh [2] and the Ritz [3] methods. This problem has also been a standard benchmark <sup>5</sup> for many other analytical and numerical methods. However, the exact solutions for the problem are available only for Navier or Levy-type plates where at least one pair of opposite edges must be simply [4] and/or guided [5] supported. For more general boundary conditions, one needs to resort to approximate methods leading to approximate results.

Preprint submitted to Computers & Structures

<sup>\*</sup>Corresponding author *Email address:* xiangliu06@gmail.com(X.Liu)

<sup>10</sup> The purpose of this paper is to develop a novel spectral-dynamic stiffness method (S-DSM) for free vibration analysis of plates with arbitrary boundary conditions to arrive at the exact solution. The superiority of the S-DSM also enables a comparative discussion on a wide range of analytical methods for free vibration analysis of plates.

Before embarking on the proposed method, some of the widely used typical analytical methods are reviewed first. These can be classified into two categories: weak-form based methods and strong-form based methods. The weak-form based methods have been frequently used, including for example, Rayleigh [2], Ritz [3] and Kantorovich [6] methods. In these methods, the governing differential equation (GDE) and sometimes boundary conditions (BC) are satisfied in a variational sense. On the other hand, strong-form based methods obtain solutions satisfying both the GDE and BC in a strong manner, e.g., superposition method [7–9], generalised Koialovich's limitant theory based on superposition method [10], Fourier series based analytical method [11, 12] and dynamic stiffness method [13].
<sup>25</sup> Clearly, the proposed S-DSM belongs to the latter category.

The Rayleigh [2] and the Ritz [3] methods have been extensively used in the free vibration analysis of plates due to their flexibility and conceptual simplicity. These types of methods assume a superposition (linear combination) of admissible (or named as basis/trial/shape) functions. The geometric boundary conditions are satisfied by the chosen admissible functions or by using the penalty method.

- <sup>30</sup> are satisfied by the chosen admissible functions or by using the penalty method. Then the unknown coefficients of the admissible functions are to be determined by minimising the energy functional of the system. The admissible functions including for example, beam characteristic functions [14, 15], boundary characteristic orthogonal polynomials [16–18], orthogonal plate functions (sometimes
- called pb 2 polynomials) [19–22] and many others. However, the above methods may become numerically unstable when the admissible functions are evaluated at higher orders [23] creating ill-conditioned mass and stiffness matrices. To cope with this problem, Beslin and Nicolas [23] proposed a set of hierarchical trigonometric functions which was applied by Dozio [24] for free vibration anal-
- 40 ysis of rectangular plates with various boundary condition. Also, the combination of trigonometric function and lower-order polynomials [25–29] have been used to avoid the aforementioned numerical problem. However, it appears that these methods have comparatively slow convergence rate and the analysis is only limited to low to medium frequency ranges. The Kantorovich method [6] together
- <sup>45</sup> with its derivatives [30–33] belong to another type of weak-form based methods. This type of methods approximate the deformation as the product of an unknown function in one spatial variable and an assumed function of both variables. In this way the original partial differential equation (PDE) is reduced into an ordinary differential equation (ODE) in the unknown function. The Kantorovich method
- <sup>50</sup> [6] was extended by Kerr [30] by considering the original Kantorovich method to

be just the first step in the iterative process. The extended method was applied by Jones and Milne [31] and Sakata *et al.* [32] for free vibration analysis of rectangular plates. Then the extended version was further modified [33] by replacing the iterative process with two simultaneous ODEs which can be solved analytically. The authors of Ref. [33] emphasised that the method is simpler than their con-

temporary methods such as the Ritz method. However, the results of all versions of Kantorovich method always have discrepancy with accurate solutions. This is due to the nature of the method which will be explained later.

It should be recognised that even though different strong-form based methods have different procedures, they are all somehow based on superposition method which was pioneered by Lamé [34] and then used by Iguchi [35] to discuss free vibration of a completely free plate. Gorman [7, 8] developed an accurate and systematic superposition method for plates to perform modal analysis of plates with different boundary conditions. The method essentially decomposes classical boundary conditions into a set of cases whose analytical solutions are available

- in series form. Kshirsagar and Bhaskar [9] extended the superposition method by using the so-called untruncated infinite series (although the method did use truncated moment series for non-Levy cases) to obtain highly accurate results. However, their formulation seems to be inapplicable to the cases with two adjacent free
- <sup>70</sup> edges. Meleshko and Papkov [10] and Papkov and Banerjee [36] enhanced the superposition method by taking advantage of the regularity of the ensuing infinite algebraic system. By using the generalised Koialovich's limitant theory [37], the upper and lower bounds of the eigenvalues were predicted in [10, 36]. Nevertheless, the formulations given in Refs. [10] and [36] are quite complex even for the
- <sup>75</sup> most specific cases in which all of the plate edges are free [10] or clamped [36]. Sakata and Hosokawa [38] used an iteration method with superposition of double trigonometric series satisfying part of the BC and then GDE, while the rest of the BC led to a linear algebraic equation to obtain very accurate results. The method appears to have been reported only for fully clamped plates but with very slow
- convergence rate. Xing and his coauthors [39–41] proposed a novel separation of variables method for free vibration analysis of rectangular plates with classical boundary conditions. Unfortunately it was later pointed out by Bahrami *et al.*[42] that this method does not give exact solutions for non-Levy type plates. Lim *et al.* used a symplectic elasticity method [43] for exact free vibration of Levy-
- type rectangular plates [44]. However, if this method is applied to non-Levy-type plates [45], inaccuracy many occur due to similar reason that arises from other methods [39–41]. This will be explained later in Section 6. Evidently, in the above mentioned superposition or related methods, different BC require different formulations. Li and his coauthors [11, 12] proposed a Fourier-series based analytical method for plates mithe explained later methods.
- <sup>90</sup> analytical method for plates with general boundary supports. In this method, by using a fictitious Fourier cosine series to satisfy the elastic BC and the GDE, the

final eigenvalue system is expressed by separate stiffness and mass matrices. This method uses a complete set of series to deal with plates having elastic boundary conditions. However, there is no guarantee that none of the natural frequencies will be missed in the method. The method is likely to become computationally expensive, numerically unstable and almost impossible to apply to obtain highly accurate results, particularly in the higher frequency range.

95

The dynamic stiffness method (DSM) [13], or sometimes called the spectral element method (SEM) [46] is another type of strong-form based elegant method which provides exact solutions for Levy-type plates and plate assemblies. The 100 DSM is highly computationally efficient and accurate because the dynamic stiffness formulation is based on exact shape function, which has much lower degrees of freedom than that of the FEM. In addition, the application of the Wittrick-Williams algorithm [47] enables one to compute any required natural frequencies at any desired accuracy. In the past decades, numerous exact dynamic stiffness 105 theories have been developed for a wide range of one-dimensional (1D) elements such as rods and beams. For two dimensional elements like plates, the DSM has been developed by using different plate theories [48-53]. Nevertheless, all of these investigations were restricted to cases where at least a pair of opposite edges of the plate are simply supported to enable a Levy solution. This imposed severe 110 limitation to prevent the DSM application for the general case.

The main difficulty encountered in the DS formulation for a 2D plate with arbitrary boundary conditions lies in obtaining the dynamic shape functions. This set of shape functions should capture all possible deformation governed by the GDE,

and also it must be capable of providing accurate representation for arbitrarily prescribed boundary conditions on the plate edges. These arbitrary continuous functions within a 2D domain can not be easily expressed analytically in a simple form because of their arbitrariness. This difficulty is addressed in this paper by using the spectral method (the letter S is justifiably used in the name S-DSM.)
The general idea of spectral method is to represent an arbitrary function by an infinite series of functions (Fourier). In other words, the Fourier series is used to facilitate the choice of any desired freedom to cope with the arbitrariness of plate motion subjected to arbitrary boundary conditions. Mathematically, it provides

- a robust formulation to reduce the differential order of the governing differential equation (GDE) by introducing the corresponding parameters like the frequency and the wavenumbers. Physically, the concept of 'spectral' has built a bridge between the wave propagation and structural vibration, which helps understand the physics behind the vibration problem. Throughout this paper the term 'spectral' is applied in both time and spatial domains. The spectral (Fourier Transform, short
- <sup>130</sup> for FT) of the time coordinate is referred as 'frequency' whilst the spectral (FT) the spatial coordinates is defined as 'wavenumber'. It should be emphasised that the spectral in the current S-DSM is somehow different from the spectral element

4

method (SEM) used by Patera etc [54, 55] and Lee [46]. In [54, 55], 'spectral' of SEM is used only for spatial coordinates and the 'spectral' in the latter [46] is only applied for time coordinate.

135

The current paper is organised as follows. In Section 2, the exact general solution is derived using the spectral method, which is then partitioned into four components with different symmetric or antisymmetric properties. In Section 3.1, the corresponding DS matrices for these four component cases are derived through a mixed-variable formulation procedure. Subsequently in Section 3.2, these DS 140 component matrices are assembled to form the DS matrix for the entire plate. To this end, any prescribed boundary conditions can be transformed to Fourier series whose coefficients are related by the DS matrix. As the solution technique, the Wittrick-Williams algorithm is enhanced by a couple of novel techniques to resolve the sign count problem of a fully clamped plate, see Section 4. In Section 5, exact natural frequencies are computed using the current S-DSM for plates with different boundary conditions which are validated and compared with existing methods. Numerical simulations reveal that the current S-DSM is remarkably efficient and yet it gives exact results. Comprehensive comparisons using a wide range of different methods made it possible to draw some general conclusions on 150 various analytical methods for free vibration analysis of plates, which are included in Section 6. The presentation is completed with conclusions in Section 7.

2. Governing differential equation and general solution

A rectangular Kirchhoff plate of dimension  $2a \times 2b$  undergoing transverse free vibration is shown in Fig. 1. Based on the customary harmonic oscillation




Figure 1: Coordinate system and notations for displacements and forces for a thin plate.

assumption, the transverse displacement W(x, y) is described by the frequency-

dependent GDE as [56]:

$$\frac{\partial^4 W}{\partial x^4} + 2\frac{\partial^4 W}{\partial x^2 \partial y^2} + \frac{\partial^4 W}{\partial y^4} + \chi \left(\frac{\partial^2 W}{\partial x^2} + \frac{\partial^2 W}{\partial y^2}\right) - kW = 0, \qquad (1)$$

where

$$\kappa = \frac{\rho h \omega^2}{D}, \quad \chi = \frac{\rho h^3 \omega^2}{12D}, \quad D = \frac{E h^3}{12(1-\nu^2)}.$$
(2)

In Eq. (1) above,  $\omega$  is the circular frequency, hence both  $\kappa$  and  $\chi$  are frequency dependent parameters:  $\kappa$  is inertia related while  $\chi$  is rotatory inertia related. D is the bending rigidity of the plate, E is the Young's modulus of material,  $\nu$  is the Poisson ratio, h and  $\rho$  are respectively the thickness and mass density of the plate. The natural boundary conditions on the four plate edges can be expressed through Hamilton's principle [56] as

$$\delta W: V_x \quad \text{and} \quad \delta \phi_x: M_x \quad \text{along} \quad x = \pm a \,,$$
 (3a)

$$\delta W: V_y \quad \text{and} \quad \delta \phi_y: M_y \qquad \text{along} \qquad y = \pm b.$$
 (3b)

Here,  $\phi_x$  and  $\phi_y$  are the rotation of the transverse normals on the boundary about y and x axes respectively,  $M_x$ ,  $M_y$  are bending moments and  $V_x$ ,  $V_y$  are effective shear forces on the corresponding boundaries. Following the sign conventions illustrated in Fig. 1, one can write

$$\phi_x = -\frac{\partial W}{\partial x}; \phi_y = -\frac{\partial W}{\partial y}; \tag{4a}$$

$$M_x = -D\left(\frac{\partial^2 W}{\partial x^2} + \nu \frac{\partial^2 W}{\partial y^2}\right); M_y = -D\left(\frac{\partial^2 W}{\partial y^2} + \nu \frac{\partial^3 W}{\partial x^2}\right);$$
(4b)

$$V_x = -D\left(\frac{\partial^3 W}{\partial x^3} + \Gamma^* \frac{\partial^3 W}{\partial x \partial y^2} + \chi \frac{\partial W}{\partial x}\right); V_y = -D\left(\frac{\partial^3 W}{\partial y^3} + \Gamma^* \frac{\partial^3 W}{\partial y \partial x^2} + \chi \frac{\partial W}{\partial y}\right); \quad (4c)$$

where  $\Gamma^* = 2 - \nu$ .

It should be mentioned that the general solution of a plate equation with arbitrary boundary conditions is much more difficult to obtain than that for a beam or a Levy-type plate. This will be evident when looking at the characteristic equation. The general solution of Eq. (1) can be sought by using the method of separation of variables

$$W(x,y) = X(x)Y(y) = Ce^{qx+py},$$
(5)

where C is an arbitrary constant, q and p are wave parameters in the x and y directions respectively. Substituting Eq. (5) into Eq. (1) leads to the following characteristic equation

$$q^{4} + 2q^{2}p^{2} + p^{4} + \chi(q^{2} + p^{2}) - \kappa = 0, \qquad (6)$$

- which gives the dispersion (spectrum) relation by relating the frequency  $\omega$  (in the form of  $\kappa$  and  $\chi$ ) with the wave parameters q and p. There is an interesting parallel with the DSM formulation for one-dimensional (1D) elements such as a beam. For a beam, there is only one wave parameter in the characteristic equation. Therefore, the roots of the characteristic equation for beam problems will have
- only one wave parameter which can be expressed analytically in terms of the frequency. However, for a two dimensional (2D) element like plate, there will be two wave parameters in the characteristic equation as in Eq. (6). Thus, any combination of the wave parameters q, p and frequency ω (in terms of κ and χ) satisfying Eq. (6) represents a solution to the governing equation (1). So there are infinite number of possibilities of such combinations. This is a formidable problem. (For Levy-type plate theories [48, 49, 53], this is simple because one of the wave parameters, which corresponds to the direction where opposite edges are simply supported, can be assumed to be fixed. The roots of the other wave parameter can be expressed in an analytical form just like that of a 1D element.)

As mentioned in the introduction, the difficulty for the plate problems for the general case can be resolved by incorporating the idea of spectral method in terms of discrete Fourier transform. Essentially, the general solution is composed of two infinite series, in each of which the solution in one directions (either X(x) or Y(y)) in Eq. (5) can be expressed by the modified Fourier basis function of Eq. (A.1), see Appendix A

$$X(x) = \sum_{\substack{m \in \mathbb{N} \\ k \in \{0,1\}}} \tilde{C}_{km} \mathcal{T}_k(\alpha_{km} x), \quad Y(y) = \sum_{\substack{n \in \mathbb{N} \\ j \in \{0,1\}}} \tilde{C}_{jn} \mathcal{T}_j(\beta_{jn} y), \tag{7}$$

where  $\tilde{C}_{km}$  and  $\tilde{C}_{jn}$  are unknowns,  $\mathbb{N} = \{0, 1, 2, 3, \cdots\}$  is the non-negative integer set, and  $\mathcal{T}_k$  and  $\mathcal{T}_j$  are trigonometric functions forming a complete orthogonal set defined in Eq. (A.1) with the wavenumbers  $\alpha_{km}$  and  $\beta_{jn}$  taking the carefully chosen forms as shown below

$$\alpha_{km} = \begin{cases} \frac{m\pi}{a} & k = 0\\ (m + \frac{1}{2})\frac{\pi}{a} & k = 1 \end{cases}, \quad \beta_{jn} = \begin{cases} \frac{n\pi}{b} & j = 0\\ (n + \frac{1}{2})\frac{\pi}{b} & j = 1 \end{cases}.$$
 (8)

The above formulation in Eqs. (7) and (8) is the first key step taken in the current S-DSM. Any arbitrary 1D function X(x) or Y(y) with arbitrary boundary conditions at its end ( $x = \pm a$  or  $y = \pm b$ ) is represented by the above complete orthogonal Fourier series with an infinite set of discrete wavenumbers. The series can be further partitioned into two parts, namely, symmetric and antisymmetric components. Then for each wavenumber in one direction, one can solve the solution analytically in the other direction. To this end, summing up the above two infinite series generated from Eq. (7) and based on Euler's formula, the general solution of the GDE of Eq. (1) can be expressed as

$$W(x,y) = \sum_{\substack{m \in \mathbb{N} \\ k \in \{0,1\}}} \mathcal{T}_{k}(\alpha_{km}x) \Big[ \tilde{A}_{km1} \cosh(p_{1km}y) + \tilde{A}_{km2} \cosh(p_{2km}y) \\ + \tilde{A}_{km3} \sinh(p_{1km}y) + \tilde{A}_{km4} \sinh(p_{2km}y) \Big] + \sum_{\substack{n \in \mathbb{N} \\ j = \{0,1\}}} \mathcal{T}_{j}(\beta_{jn}y) \Big[ \tilde{B}_{jn1} \cosh(q_{1jn}x) \\ + \tilde{B}_{jn2} \cosh(q_{2jn}x) + \tilde{B}_{jn3} \sinh(q_{1jn}x) + \tilde{B}_{jn4} \sinh(q_{2jn}x) \Big], \quad (9)$$

in which  $\tilde{A}_{km1} \sim \tilde{A}_{km4}$  and  $\tilde{B}_{jn1} \sim \tilde{B}_{jn4}$  are unknowns. The above wave parameters  $p_{1km}, p_{2km}$  and  $q_{1jn}, p_{2km}$  are obtained by substituting  $q_{km} = i\alpha_{km}$  and  $p_{jn} = i\beta_{jn}$  into the characteristic Eq. (6) to give

either 
$$p_{1km} = \sqrt{\alpha_{km}^2 - \frac{\chi}{2} - \sqrt{\frac{\chi^2}{4} + \kappa}}, \quad p_{2km} = \sqrt{\alpha_{km}^2 - \frac{\chi}{2} + \sqrt{\frac{\chi^2}{4} + \kappa}}, \quad (10a)$$

or 
$$q_{1jn} = \sqrt{\beta_{jn}^2 - \frac{\chi}{2} - \sqrt{\frac{\chi^4}{2}} + \kappa}, \quad q_{2jn} = \sqrt{\beta_{jn}^2 - \frac{\chi}{2} + \sqrt{\frac{\chi^4}{2}} + \kappa}.$$
 (10b)

It should be noted that the general solution of Eq. (9) forms a complete set satisfying the GDE of Eq. (1). This is one of the most important techniques used to make the current method converge to the exact results with a very fast convergence rate with respect to the number of terms used in the series. The discussion of this particular aspect will be made in detail in Section 6 when comparison will be made with the series used in a wide range of other analytical methods. By considering the symmetry/antisymmetry of the hyperbolic and trigonometric functions, the general solution of Eq. (9) can be partitioned into a sum of four solution components  $W^{kj}(x, y)$  as

$$W(x,y) = \sum_{k,j \in \{0,1\}} W^{kj}(x,y) = W^{00} + W^{01} + W^{10} + W^{11}, \qquad (11)$$

where all of the four components of solution take the following concise form:

$$W^{kj} = \sum_{m \in \mathbb{N}} \left[ A_{1km} \mathcal{H}_j(p_{1km}y) + A_{2km} \mathcal{H}_j(p_{2km}y) \right] \mathcal{T}_k(\alpha_{km}x)$$
$$+ \sum_{n \in \mathbb{N}} \left[ B_{1jn} \mathcal{H}_k(q_{1jn}x) + B_{2jn} \mathcal{H}_k(q_{2jn}x) \right] \mathcal{T}_j(\beta_{jn}y) . \quad (12)$$

In Eqs. (11) and (12), indices k and j denote respectively the symmetry relating to x and y axes. For example, k taking '0' or '1' denotes an even or odd function in

x respectively. In Eq. (12),  $A_{1km}$ ,  $A_{2km}$ ,  $B_{1jn}$  and  $B_{2jn}$  are unknown coefficients to be eliminated,  $\mathcal{T}$  is trigonometric functions defined in Eq. (A.1) of Appendix A and  $\mathcal{H}$  stands for hyperbolic functions defined as follows:

$$\mathcal{H}_{l}(\Gamma\xi) = \begin{cases} \cosh(\Gamma\xi) , & l = 0\\ \sinh(\Gamma\xi) , & l = 1 \end{cases}$$
(13)

with

either 
$$\xi = x$$
,  $l = k$ ,  $\Gamma = p_{1km}$  or  $p_{2km}$  (14a)

or 
$$\xi = y, \ l = j, \ \Gamma = q_{1jn} \text{ or } q_{2jn}.$$
 (14b)

Before proceeding with further development, some of the differential properties of the hyperbolic  $\mathcal{H}$  and trigonometric  $\mathcal{T}$  functions are to be made use of. By introducing the notation

$$\mathcal{H}_{l}^{*}(\Gamma\xi) = \frac{\mathrm{d}\mathcal{H}_{l}(\Gamma\xi)}{\Gamma\mathrm{d}\xi},\qquad(15)$$

one has

$$\frac{\mathrm{d}^{i}\mathcal{H}_{l}(\Gamma\xi)}{\mathrm{d}\xi^{i}} = \begin{cases} \Gamma^{i}\mathcal{H}_{l}(\Gamma\xi) & i \text{ is even} \\ \Gamma^{i-1}\mathcal{H}_{l}^{*}(\Gamma\xi) & i \text{ is odd} \end{cases}$$
(16)

and

$$\frac{\mathrm{d}^{i}\mathcal{T}_{l}(\gamma_{ls}L)}{\mathrm{d}\xi^{i}} = \begin{cases} (-1)^{s+i/2}\gamma_{ls}^{i} & i \text{ is even} \\ 0 & i \text{ is odd} \end{cases}$$
(17)

according to the wavenumbers defined in Eq. (8). Also, an inspection on Eq. (10) suggests the following relationships to be valid

$$p_{1km}^2 + p_{2km}^2 = 2\alpha_{km}^2 - \chi, \qquad q_{1jn}^2 + q_{2jn}^2 = 2\beta_{jn}^2 - \chi, \qquad (18a)$$

$$p_{2km}^2 - p_{1km}^2 = \sqrt{\chi^2 + 4\kappa}, \qquad q_{2jn}^2 - q_{1jn}^2 = \sqrt{\chi^2 + 4\kappa}, \qquad (18b)$$

$$p_{1km}^{2}p_{2km}^{2} = \alpha_{km}^{2}(\alpha_{km}^{2} - \chi) - \kappa, \quad q_{1jn}^{2}q_{2jn}^{2} = \beta_{jn}^{2}(\beta_{jn}^{2} - \chi) - \kappa, \quad (18c)$$

$$(p_{1km}^{2} + \beta_{in}^{2})(p_{2km}^{2} + \beta_{in}^{2}) = (q_{1in}^{2} + \alpha_{km}^{2})(q_{2in}^{2} + \alpha_{km}^{2}). \quad (18d)$$

$$(p_{\bar{1}km} + \beta_{\bar{j}n})(p_{\bar{2}km} + \beta_{\bar{j}n}) = (q_{\bar{1}jn} + \alpha_{\bar{k}m})(q_{\bar{2}jn} + \alpha_{\bar{k}m}).$$

<sup>170</sup> The above expressions will be used later.

#### 3. Development of the dynamic stiffness matrix

The general solution obtained previously will serve as the frequency-dependent dynamic shape functions to develop the dynamic stiffness (DS) matrix in this section. In this method, the general solution W(x, y) of Eq. (11) has been partitioned into four components  $W^{kj}$  in Eq. (12). In this section, advantage of the above partitioning is taken by first developing the DS component matrix  $K^{kj}$  based on the expressions of Eq. (12). These  $K^{kj}$  matrices are then assembled to form the overall K for the entire plate. The final DS matrix  $K_f$  is obtained by applying the prescribed boundary conditions onto the DS matrix K, see Section 3.2.

## 180 3.1. Development of the DS component matrix $m{K}^{kj}$

185

The formulation of the DS component matrices  $K^{kj}$  is achieved by substituting the general solution component of Eq. (12) into the corresponding boundary conditions and eliminating the unknown coefficients. Note that the following derivation procedure is general so that it is valid for all of the four kj symmetric/antisymmetric component cases.

For the sake of brevity, the displacement and force boundary conditions on the plate edges can be written in vector form as

$$\begin{bmatrix} W_a^{kj} \\ W_b^{kj} \\ \phi_a^{kj} \\ \phi_b^{kj} \end{bmatrix}, \begin{bmatrix} V_a^{kj} \\ V_b^{kj} \\ M_a^{kj} \\ M_b^{kj} \end{bmatrix}.$$
(19)

The entries in the above vectors  $(W_a^{kj}, V_a^{kj} \text{ etc})$  can be expressed either by substituting the solution components of Eq. (12) into the natural boundary conditions of Eq. (3) or by expressing them using the modified Fourier series of Eq. (A.2). Thus,

$$\begin{bmatrix} W_{a}^{kj} \\ W_{b}^{kj} \\ \phi_{a}^{kj} \\ \phi_{b}^{kj} \\ \phi_{b}^{kj} \end{bmatrix} = \begin{bmatrix} W^{kj}|_{x=a} \\ W^{kj}|_{y=b} \\ -\frac{\partial W^{kj}}{\partial x}|_{x=a} \\ -\frac{\partial W^{kj}}{\partial y}|_{y=b} \end{bmatrix} = \begin{bmatrix} \sum_{n\in\mathbb{N}} W_{ajn} \frac{\mathcal{T}_{j}(\beta_{jn}y)}{\sqrt{\zeta_{jn}b}} \\ \sum_{n\in\mathbb{N}} W_{bkm} \frac{\mathcal{T}_{k}(\alpha_{km}x)}{\sqrt{\zeta_{km}a}} \\ \sum_{n\in\mathbb{N}} \phi_{ajn} \frac{\mathcal{T}_{j}(\beta_{jn}y)}{\sqrt{\zeta_{jn}b}} \\ \sum_{m\in\mathbb{N}} \phi_{bkm} \frac{\mathcal{T}_{k}(\alpha_{km}x)}{\sqrt{\zeta_{km}a}} \end{bmatrix},$$
(20a)  
$$\begin{bmatrix} V_{a}^{kj} \\ V_{b}^{kj} \\ W_{b}^{kj} \\ W_{b}^{kj} \\ M_{a}^{kj} \\ M_{b}^{kj} \end{bmatrix} = D \begin{bmatrix} -\left(\frac{\partial^{3}}{\partial x^{3}} + \Gamma^{*}\frac{\partial^{3}}{\partial x\partial y^{2}} + \chi\frac{\partial}{\partial x}\right) W^{kj}|_{x=a} \\ -\left(\frac{\partial^{2}}{\partial x^{2}} + \nu\frac{\partial}{\partial y^{2}}\right) W^{kj}|_{x=a} \\ -\left(\frac{\partial^{2}}{\partial y^{2}} + \nu\frac{\partial^{2}}{\partial x^{2}}\right) W^{kj}|_{y=b} \end{bmatrix} = D \begin{bmatrix} \sum_{n\in\mathbb{N}} V_{ajn} \frac{\mathcal{T}_{j}(\beta_{jn}y)}{\sqrt{\zeta_{jn}b}} \\ \sum_{n\in\mathbb{N}} V_{bkm} \frac{\mathcal{T}_{k}(\alpha_{km}x)}{\sqrt{\zeta_{km}a}} \\ \sum_{n\in\mathbb{N}} M_{ajn} \frac{\mathcal{T}_{j}(\beta_{jn}y)}{\sqrt{\zeta_{jn}b}} \\ \sum_{n\in\mathbb{N}} M_{bkm} \frac{\mathcal{T}_{k}(\alpha_{km}x)}{\sqrt{\zeta_{km}a}} \end{bmatrix},$$
(20b)

The Fourier coefficients of the boundary conditions (e.g.  $W_{ajn}$  and  $V_{bkm}$  in Eq. (20) were obtained from the modified Fourier series of Eq. (A.2) to give

$$W_{ajn} = \int_{-b}^{b} W_a^{kj} \frac{\mathcal{T}_j(\beta_{jn}y)}{\sqrt{\zeta_{jn}b}} \mathrm{d}y \,, \, V_{bkm} = \int_{-a}^{a} \frac{V_b^{kj}}{D} \frac{\mathcal{T}_k(\alpha_{km}x)}{\sqrt{\zeta_{km}a}} \mathrm{d}x \,.$$
(21)

The  $\sqrt{\zeta_{jn}b}$  and  $\sqrt{\zeta_{km}a}$  appearing in Eqs. (20) and (21) provide the symmetry of the forward and inverse Fourier transformation to eliminate the dependence of the length in the integral ranges [-b, b] or [-a, a]. Therefore, when  $a \neq b$  the ensuing DS component matrices  $\mathbf{K}^{kj}$  will remain symmetric. This is the second key step taken in the method.

190

In view of Eqs. (16) and (17), the expressions for  $\phi_a^{kj}$  in Eq. (20a) and  $V_a^{kj}$  in Eq. (20b) yield

$$-\partial W^{kj}/\partial x\big|_{x=a} = \sum_{n\in\mathbb{N}} \phi_{ajn} \mathcal{T}_j(\beta_{jn} y) / \sqrt{\zeta_{jn} b}, \qquad (22a)$$

$$-\left(\frac{\partial^3}{\partial x^3} + \Gamma^* \frac{\partial^3}{\partial x \partial y^2} + \chi \frac{\partial}{\partial x}\right) W^{kj}|_{x=a} = \sum_{n \in \mathbb{N}} V_{ajn} \frac{\mathcal{T}_j(\beta_{jn} y)}{\sqrt{\zeta_{jn} b}}, \qquad (22b)$$

which give

$$-\phi_{ajn}/\sqrt{\zeta_{jn}b} = q_{1jn}\mathcal{H}_{k}^{*}(q_{1jn}a)B_{1jn} + q_{2jn}\mathcal{H}_{k}^{*}(q_{2jn}a)B_{2jn}, \qquad (23a)$$
$$-V_{ajn}/\sqrt{\zeta_{jn}b} = (q_{1jn}^{2} - \Gamma^{*}\beta_{jn}^{2} + \chi) q_{1jn}\mathcal{H}_{k}^{*}(q_{1jn}a)B_{1jn}$$

$$\chi_n/\sqrt{\zeta_{jn}b} = (q_{1jn}^2 - \Gamma^*\beta_{jn}^2 + \chi) q_{1jn}\mathcal{H}_k(q_{1jn}a)B_{1jn} + (q_{2jn}^2 - \Gamma^*\beta_{jn}^2 + \chi) q_{2jn}\mathcal{H}_k^*(q_{2jn}a)B_{2jn}$$
(23b)

for all  $n \in \mathbb{N}$ . With the help of Eq. (18a), the unknowns coefficients  $B_{1jn}$  and  $B_{2jn}$  can be determined from Eq. (23) for all  $n \in \mathbb{N}$ . These are

$$B_{1jn} = \frac{V_{ajn} - (\nu \beta_{jn}^2 - q_{1jn}^2) \phi_{ajn}}{\sqrt{\zeta_{jn} b} \sqrt{\chi^2 + 4\kappa} q_{1jn} \mathcal{H}_k^*(q_{1jn} a)},$$
(24a)

$$B_{2jn} = -\frac{V_{ajn} - (\nu \beta_{jn}^2 - q_{2jn}^2) \phi_{ajn}}{\sqrt{\zeta_{jn} b} \sqrt{\chi^2 + 4\kappa} q_{2jn} \mathcal{H}_k^*(q_{2jn} a)} \,.$$
(24b)

Following similar procedure and with the help of Eq. (18a), the expressions of  $\phi_b^{kj}$  in Eq. (20a) and  $V_b^{kj}$  in Eq. (20b) yield the unknowns  $A_{1km}$  and  $A_{2km}$  to be

$$A_{1km} = \frac{V_{bkm} - (\nu \alpha_{km}^2 - p_{1km}^2)\phi_{bkm}}{\sqrt{\zeta_{km}a}\sqrt{\chi^2 + 4\kappa}p_{1km}\mathcal{H}_j^*(p_{1km}b)},$$
(25a)

$$A_{2km} = -\frac{V_{bkm} - (\nu \alpha_{km}^2 - p_{2km}^2)\phi_{bkm}}{\sqrt{\zeta_{km}a}\sqrt{\chi^2 + 4\kappa}p_{2km}\mathcal{H}_j^*(p_{2km}b)}.$$
(25b)

So far, all of the unknown coefficients  $A_{1km}$ ,  $A_{2km}$ ,  $B_{1jn}$  and  $B_{1jn}$  in the general solution of Eq. (12) have been determined by using the expressions of  $\phi_a^{kj}$ ,  $\phi_b^{kj}$ ,  $V_a^{kj}$  and  $V_b^{kj}$  of Eq. (20). Then by substituting the already determined unknowns into the rest of the expressions for  $W_a^{kj}$ ,  $W_b^{kj}$ ,  $M_a^{kj}$  and  $M_b^{kj}$  in Eq. (20) and by applying the Fourier series formula (A.2), one can arrive at four infinite sets of algebraic

equations relating all the Fourier coefficients  $(W_{ajn}, W_{bkm} \text{ etc})$  in Eq. (20). The detailed derivation is described in Appendix B. To this end, the four infinite sets of equations can be recast into the following vector form:

$$\begin{bmatrix} \boldsymbol{W}^{kj} \\ \boldsymbol{M}^{kj} \end{bmatrix} = \begin{bmatrix} \boldsymbol{A}^{kj}_{W\Phi} & \boldsymbol{A}^{kj}_{WV} \\ \boldsymbol{A}^{kj}_{M\Phi} & \boldsymbol{A}^{kj}_{MV} \end{bmatrix} \begin{bmatrix} \boldsymbol{\Phi}^{kj} \\ \boldsymbol{V}^{kj} \end{bmatrix}$$
(26)

where

$$\boldsymbol{V}^{kj} = [V_{aj0}, V_{aj1}, \cdots, V_{ajn}, \cdots, V_{bk0}, V_{bk1}, \cdots, V_{bkm}, \cdots]^T, \qquad (27a)$$

$$\mathbf{M}^{kj} = [M_{aj0}, M_{aj1}, \cdots, M_{ajn}, \cdots, M_{bk0}, M_{bk1}, \cdots, M_{bkm}, \cdots]^T,$$
 (27b)

$$\boldsymbol{W}^{kj} = [W_{aj0}, W_{aj1}, \cdots, W_{ajn}, \cdots, W_{bk0}, W_{bk1}, \cdots, W_{bkm}, \cdots]^T, \quad (27c)$$

$$\mathbf{\Phi}^{kj} = [\phi_{aj0}, \phi_{aj1}, \cdots, \phi_{ajn}, \cdots, \phi_{bk0}, \phi_{bk1}, \cdots, \phi_{bkm}, \cdots]^T.$$
(27d)

The explicit expressions for the coefficient matrices  $A_{W\Phi}^{kj}$ ,  $A_{WV}^{kj}$ ,  $A_{M\Phi}^{kj}$  and  $A_{MV}^{kj}$ are given in Appendix C in a surprisingly concise form whose physical meanings are also interpreted. It is worth emphasising that the whole coefficient matrix of the right hand side of Eq. (26) has a symplectic structure:  $A_{WV}^{kj}$  and  $A_{M\Phi}^{kj}$ are symmetric matrices and  $A_{W\Phi}^{kj} = -A_{MV}^{kj}$ . This is owing to the adoption of the modified Fourier series formula (A.2) in the formulation which keeps the symplecticity [57] of the original Hamiltonian system. On the basis of Eq. (26), the dynamic stiffness (DS) matrix  $K^{kj}$  can be constructed in the form

$$\boldsymbol{f}^{kj} = \boldsymbol{K}^{kj} \boldsymbol{d}^{kj} \,, \tag{28}$$

in which

$$\boldsymbol{f}^{kj} = D \begin{bmatrix} \boldsymbol{V}^{kj} \\ \boldsymbol{M}^{kj} \end{bmatrix}, \ \boldsymbol{d}^{kj} = \begin{bmatrix} \boldsymbol{W}^{kj} \\ \boldsymbol{\Phi}^{kj} \end{bmatrix},$$
$$\boldsymbol{K}^{kj} = D \begin{bmatrix} \boldsymbol{A}_{WV}^{kj} & -\boldsymbol{A}_{WV}^{kj} & \boldsymbol{A}_{W\Phi}^{kj} \\ \boldsymbol{A}_{MV}^{kj} & \boldsymbol{A}_{WV}^{kj} & \boldsymbol{A}_{M\Phi}^{kj} - \boldsymbol{A}_{MV}^{kj} \boldsymbol{A}_{WV}^{kj} & \boldsymbol{A}_{W\Phi}^{kj} \end{bmatrix}.$$
(29)

In the above equation, the scalar parameter D is the plate rigidity (recalling the D in Eq. (20b)).

- 3.2. Assembly procedure using the DS component matrix  $\mathbf{K}^{kj}$  to form the complete DS matrix  $\mathbf{K}$
- 195

In this section, the previously formulated DS component matrix  $K^{kj}$  for the four symmetric or anti-symmetric component cases are to be assembled to form the DS matrix K of the entire plate.

Using the Fourier series formula of Eq. (A.2), any arbitrarily prescribed boundary conditions on the four plate boundaries can be transformed into the vector form d and f as

$$\boldsymbol{d} = \begin{bmatrix} \boldsymbol{d}_1^T, \boldsymbol{d}_2^T, \boldsymbol{d}_3^T, \boldsymbol{d}_4^T \end{bmatrix}^T, \quad \boldsymbol{f} = \begin{bmatrix} \boldsymbol{f}_1^T, \boldsymbol{f}_2^T, \boldsymbol{f}_3^T, \boldsymbol{f}_4^T \end{bmatrix}^T, \quad (30)$$

in which

$$\boldsymbol{d}_{i} = \left[\boldsymbol{W}_{i}^{0^{T}}, \boldsymbol{W}_{i}^{1^{T}}, \boldsymbol{\Phi}_{i}^{0^{T}}, \boldsymbol{\Phi}_{i}^{1^{T}}\right]^{T}, \quad \boldsymbol{f}_{i} = \left[\boldsymbol{V}_{i}^{0^{T}}, \boldsymbol{V}_{i}^{1^{T}}, \boldsymbol{M}_{i}^{0^{T}}, \boldsymbol{M}_{i}^{1^{T}}\right]^{T}, \quad (31)$$

where the sub-vectors superscripted by '0' and '1' denote respectively the vectors of the Fourier cosine and sine series coefficients. Following the partition of the general solution into four components as shown in Eq. (11), the displacement and force vectors d and f in Eq. (30) can be split into four symmetric or antisymmetric components. Therefore, the combination of the four sub-vectors in each case represents the total displacement and force vectors on the boundaries of the plate. In this way, one can write

$$\boldsymbol{d} = \boldsymbol{T}[\boldsymbol{d}^{00^{T}}, \boldsymbol{d}^{01^{T}}, \boldsymbol{d}^{10^{T}}, \boldsymbol{d}^{11^{T}}]^{T}, \quad \boldsymbol{f} = \boldsymbol{T}[\boldsymbol{f}^{00^{T}}, \boldsymbol{f}^{01^{T}}, \boldsymbol{f}^{10^{T}}, \boldsymbol{f}^{11^{T}}]^{T}, \quad (32)$$

where T the total transfer matrix is of the form

Here  $I_n$  and  $I_m$  are identity matrices of dimension n and m respectively, and O represents a null matrix. It is interesting to note that T has the following property

$$\boldsymbol{T}^{-1} = \boldsymbol{T}^T/2, \quad \forall \ M, N \in \mathbb{N}.$$
(34)

Applying the property shown in Eq. (34) to Eq. (32) yields

$$T[d^{00^T}, d^{01^T}, d^{10^T}, d^{11^T}]^T = \frac{1}{2}T^T d.$$
 (35)

Finally, putting Eqs. (28), (30), (32) and (35) together leads to the relation:

$$\boldsymbol{f} = \boldsymbol{K}\boldsymbol{d}\,,\tag{36}$$

where

$$\boldsymbol{K} = \frac{1}{2} \boldsymbol{T} \begin{bmatrix} \boldsymbol{K}^{00} & \boldsymbol{O} & \boldsymbol{O} & \boldsymbol{O} \\ \boldsymbol{O} & \boldsymbol{K}^{01} & \boldsymbol{O} & \boldsymbol{O} \\ \boldsymbol{O} & \boldsymbol{O} & \boldsymbol{K}^{10} & \boldsymbol{O} \\ \boldsymbol{O} & \boldsymbol{O} & \boldsymbol{O} & \boldsymbol{K}^{11} \end{bmatrix} \boldsymbol{T}^{T} .$$
(37)

In Eq. (36), K is the DS matrix for the entire plate, which relates the force f and displacement d vectors on the four edges of the plate. Each element of f or dcorresponds to a frequency-wavenumber dependent DOF on the plate boundary 200 (FWDOF). Finally, any arbitrarily prescribed boundary conditions on the four plate edges can be transformed into vectors in the form of Eqs. (30) and (31). The zero elements, if any, in the vector d will be removed yielding  $d_f$  and the corresponding rows and columns of K will be condensed leading to  $K_f$ , and freduced to  $f_f$ .

205

210

#### 4. The Wittrick-Williams algorithm and its enhancements

The final dynamic stiffness (DS) matrix  $K_f$  for a plate with arbitrarily prescribed boundary conditions can now be used to perform an accurate and efficient free vibration analysis. A reliable method of computing the natural frequencies of a structure using the DS method is to apply the well-known Wittrick-Williams (WW) algorithm [47]. Essentially, the algorithm monitors the Sturm sequence condition of  $K_f$  in such a way that there is no possibility of missing any natural frequency of the structure. Moreover, any required natural frequency can be computed to any desired precision even from only a single element.

In the Wittrick-Williams algorithm, the sign count J is a fundamental concept, which defines the number of natural frequencies passed as the frequency  $\omega$  is increased from zero to  $\omega^*$ . The sign count J is given by

$$J = J_0 + s\{\boldsymbol{K}_f\},\tag{38}$$

where  $K_f$ , whose elements all depend on  $\omega$ , is evaluated at  $\omega = \omega^*$ ;  $s\{K_f\}$  is the number of negative elements on the leading diagonal of  $K_f^{\Delta}$  and  $K_f^{\Delta}$  is the upper triangular matrix obtained by applying the Gauss elimination to  $K_f$ ;  $J_0$  is 220

the number of natural frequencies between  $\omega = 0$  and  $\omega = \omega^*$  for the plate with all its ends clamped, namely when d = 0. Thus, it is possible to ascertain how many natural frequencies of a structure lie below an arbitrarily chosen trial frequency  $\omega^*$ . This simple feature of the algorithm (coupled with the fact that successive trial frequencies can be chosen by the user to bracket a natural frequency) can be used to converge on any required natural frequency to any desired accuracy.

It is apparent from above that  $J_0$  count is an essential part of the algorithm, not a peripheral issue. However, computation of  $J_0$  can sometimes be a difficult task and may become a drawback when applying the algorithm. In the literature, many of the previous DS methods on plates [49, 50, 53] used a sufficiently fine mesh to ensure that  $J_0 \equiv 0$  at the frequency range of interest. However, this will no doubt increase the computation time. This is especially the case for the current S-DSM because a finer mesh will increase the number of DOFs more significantly than that in the DS theory of a Levy-type plate. However, there is another strategy to compute  $J_0$  indirectly by considering the Navier type plate whose edges are all simply supported. Obviously, Eq. (38) also applies to such a special case, i.e., for a trial frequency  $\omega^*$ , one has  $J_S = J_0 + s\{K_S\}$ , where  $J_S$  is the overall sign count of the Navier plate, and  $s(K_S)$  is the sign count of the formulated S-DS matrix  $K_S$  of the Navier plate. Therefore, the  $J_0$  can be obtained indirectly as below

$$J_0 = J_S - s(\boldsymbol{K}_S) \,. \tag{39}$$

225

230

Similar technique as that of Eq. (39) has been successfully applied to beam elements [58, 59]. However, when it comes to plate problems it becomes more complicated. In fact, this technique has been restricted to the most simple Levy case when the corresponding DS matrix  $K_S$  can be decoupled into  $2 \times 2$  matrices. The technique of Eq. (39) has never been applied so far for cases when the corresponding DS matrices  $K_S$  are more complex, see e.g., [48–50, 53]. To meet this challenge, a set of novel techniques is proposed here to compute  $J_0$  in an extremely efficient and robust way.

First the computation of  $J_S$  in Eq. (39) is accomplished analytically in the light of the knowledge in analytical number theory. It is well-known that the exact solution for the natural frequency of an all-round simply supported Kirchhoff plate is the familiar Navier solution [56]. The dimensionless natural frequency parameter for this case can be expressed analytically in the following form

$$\left(\frac{2a}{\pi}\right)^2 \sqrt{\frac{\rho h}{D}} \omega_{\hat{m}\hat{n}} = \frac{\hat{m}^2 + (\hat{n}a/b)^2}{1 + (\pi h/a)^2 \left[\hat{m}^2 + (\hat{n}a/b)^2\right]/48},$$
(40)

where  $\hat{m}$  and  $\hat{n}$  are the number of half-waves in the x and y direction respectively ( $\hat{m}$  and  $\hat{n}$  are used to distinguish with previous m and n, the number of terms in the series expansion). Then,  $J_S$  of Eq. (39) is essentially the number of pairs

of  $\hat{m}$  and  $\hat{n}$  such that the left-hand side of Eq. (40) with  $\omega_{\hat{m}\hat{n}} = \omega^*$  is greater than the right-hand side. Obviously, this can be implemented using a numerical search technique which can be computationally expensive and the procedure may possibly miss some of the natural frequencies. However, there indeed exists an analytical expression for determining  $J_S$  if one recognises that this problem is an extension of the analytical number theory problem called *Gauss circle problem* [60]. Thus,  $J_S$  can be given as follows

$$J_S = \sum_{\hat{n}=1}^{\lfloor \sqrt[4]{\Pi_1} \rfloor} \lfloor \hat{m}^*(\hat{n}, \omega^*) \rfloor , \qquad (41)$$

in which

$$\hat{m}^*(\hat{n},\omega^*) = \sqrt{\left[\Pi_2 + \sqrt{\Pi_2^2 + 4\Pi_1}\right]/2 - (\hat{n}a/b)^2},$$
 (42)

$$\Pi_1 = (2a/\pi)^4 \omega^{*2} \rho h/D, \quad \Pi_2 = (\omega^* a/\pi)^2 \rho h^3/(3D).$$
(43)

In Eq (41),  $\lfloor \cdot \rfloor'$  is the floor function denoting the largest integer not greater than  $\cdot \cdot'$ . The detailed mathematical proof is not given here for the sake of brevity.

The computation of  $s(\mathbf{K}_S)$  in Eq. (39) is achieved in an elegant and efficient way by taking advantage of the symplecticity of the coefficient matrices in Eq. (26). It is well-known that when a geometrically symmetric structure is subject to symmetric constraints, the displacement field is either symmetric or antisymmetric. Therefore, when a rectangular plate subjected to simple supports on all its edges, the four symmetric/antisymmetric DS matrices are decoupled to describe the deformation with corresponding symmetric/antisymmetric properties. Hence,

$$s(\mathbf{K}_S) = \sum_{k,j \in \{0,1\}} s(\mathbf{K}_S^{kj}).$$
 (44)

Now returning to Eq. (28), the case with all the plate edges simply supported is equivalent to letting  $M^{kj} = W^{kj} = 0$ , so that  $s(K_S^{kj}) = s(A_{M\Phi}^{kj} - A_{MV}^{kj} A_{WV}^{kj}^{-1} A_{W\Phi}^{kj})$ . Thus

$$s(\mathbf{K}_{S}) = \sum_{k,j \in \{0,1\}} s(\mathbf{A}_{M\Phi}^{kj} - \mathbf{A}_{MV}^{kj} \mathbf{A}_{WV}^{kj}^{-1} \mathbf{A}_{W\Phi}^{kj}).$$
(45)

235

The above technique of computing  $J_S$  and  $s(K_S)$  retains high reliability and accuracy of the WW algorithm application by providing the  $J_0$  in an elegant and extremely efficient way.

The mode shape computation is a little bit more complicated than that of the usual procedure generally adopted in other DSM methods. Once an arbitrary value

240

250

255

is assigned to a chosen degree of freedom, the rest of the values in the displacement vector  $d_f$  can be determined in terms of the given one by solving the algebraic system. Then the displacement component vectors  $d^{kj}$  can be determined from d by using Eq. (35). Subsequently  $f^{kj}$  can be obtained from Eq. (28). Finally the unknown coefficients can be calculated using Eqs. (24) and (25) which will be substituted into Eq. (12) to recover the mode shapes.

#### 245 **5. Results**

The current S-DSM has been implemented into a MATLAB program which computes the natural frequencies and mode shapes of rectangular plates with arbitrary boundary conditions. To keep the presentation concise, selective but representative examples are presented in this section. The results computed by the present S-DSM are accurate up to the last figure presented which is rounded (all accurate values are shown in bold). Six or seven digit accuracy is provided to establish benchmark solutions. Some of these results are compared with published ones wherever possible to facilitate discussions on a wide range of different analytical methods for free vibration analysis of plates, see Section 6. Some representative mode shapes computed by S-DSM are also presented.

Attention should be paid that the dimensions of the plate are always  $2a \times 2b$ and the dimensionless frequency parameters are defined accordingly when the results are presented.

#### 5.1. Convergence, boundedness and efficiency studies

Of course, by using the current method, any desired accuracy of results can be achieved by using suitable number of terms in the series expansion. However, the series-form general solution of Eq. (12) and the resultant infinite algebraic systems of Eq. (28) will have to be truncated at some stage during the numerical computation. Therefore, the convergence rate and the computational efficiency of this method should be properly examined. For this purpose, extensive case studies have been performed to examine the high convergence rate as well as the high efficiency of the current method.

Table 1 shows four sets of results for a square plate with different boundary conditions, namely, FFFF, CCCC, CCSC and SCSC. Throughout this paper, F, C and S represent free, clamped and simply supported edges of the plate respectively. The first, second, third and fourth letters of each four-letter combination are for the right, up, left and bottom edges respectively in an anticlockwise sense. The first eight dimensionless natural frequencies  $\lambda = 4\omega a^2 \sqrt{\rho h/D}$  are computed by the current S-DSM when M = N, the number of terms in the series, varies from 2 to 20. The results are compared with these obtained by FEM performance.

from 2 to 20. The results are compared with those obtained by FEM package ABAQUS using a very fine mesh with  $300 \times 300$  S4R5 elements (four-node thin

shell elements with five DOFs at each node). The plate parameters in the FEM modelling are taken as 2a = 2b = 1 m, h = 0.001 m, E = 30 GPa,  $\nu = 0.3$ ,  $\rho = 2500 kN/m^3$ . For the SCSC case, exact solutions from Ref. [15] are also presented which coincide with the S-DSM results. The computation of both S-DSM and FEM results was performed on a PC equipped with a 3.40 GHz Intel 4-core processor and 8 GB of memory. The total execution time for the first eight non-zeros natural frequencies is included in the last column of Table 1.

280

285

Indeed, the S-DSM results exhibit a very fast convergence rate relating to the number of series terms. With only 2-3 terms included in the series, the first eight natural frequencies show three to four significant figure accuracy; a five-term series leads to five significant-figure accuracy and a fifteen-term series gives results with accuracy of at least six significant figures. This is indeed an extremely fast convergence rate compared with other series based methods. For example, Ref.

- [61] gives only two digit accuracy results for an FFFF plate with 30 terms in the series, Ref. [11] gives five-digit precision in the results for the first six natural frequencies of a CCCC plate with at least 17 terms included in the series. Numerical studies also indicate that the convergence rate is slightly different for different BC, which is not unexpected. To obtain results with the same level of accuracy, the cases with the same prescribed BC on all edges like FFFF and CCCC require less
- terms in the series than the other cases like CCSC and SCSC. Nevertheless, for all of the cases, the convergence rate is seemingly much faster than all the existing methods.
- Although the S-DSM solutions converge very fast towards exact solutions, it is worth pointing out that the boundedness of its results is quite similar to strong-formed based method like Gorman's superposition method (GSM) [7]. The boundedness of both S-DSM and GSM are case dependent. This is different from weak-form based methods like the Ritz and Kantorovich methods, whose results always serve as the upper bound of the accurate solution. Convergence studies suggest that the results of the present S-DSM converge from below if the truncated-series building blocks have more flexible boundary conditions (BC) than the original BC, such as for the CCCC case in Table 1. On the contrary, the results from S-DSM converge from above if its building blocks for the boundary conditions are stiffer than the original boundary conditions, such as
- the FFFF case in Table 1. However, the boundedness can not be predicted if the building blocks contain both stiffer and more flexible boundary conditions with respect to the modelled plate, such as the CFFF case. These findings coincides with those of GSM as pointed out by Mochida [62]. This is due to the similarities in the adopted series and bearing in mind that both S-DSM and GSM are based on strong formulation.

Moreover, results of Table 1 demonstrate enormously high computational efficiency of the current S-DSM over that of the FEM using ABAQUS. To compute 320

the first eight natural frequencies, FEM took 38-50 seconds of CPU time giving results with four significant figures whereas S-DSM took only 0.09-0.34 second with five significant figures (M = N = 5). That is to say, S-DSM gives much more accurate results than FEM with the execution time less than 1% of its opponent (more than 100 folds advantage in computational speed).

Table 1: Convergence, boundedness and efficiency studies for the dimensionless frequency parameter of a square isotropic plate ( $\nu = 0.3$ ) with four sets of different boundary conditions. FEM solutions are obtained by (ABAQUS) using a 300 × 300 mesh. Exact solutions indicate the Levy solutions for SCSC case [15]. Bold values are those for which the computed eignfrequencies converge to the last figure of the presented values.

M = N		-8	-	$\lambda = 4\omega a$	$^2\sqrt{ ho h/D}$				Time(s)
FFFF	4	5	6	7	8	9	10	11	
2	13.4688	19.5961	24.2708	34.8070	34.8070	61.0947	61.0947	63.7187	0.08
5	13.4682	19.5961	24.2702	34.8010	34.8010	61.0933	61.0933	63.6869	0.11
10	13.4682	19.5961	24.2702	34.8009	34.8009	61.0932	61.0932	63.6861	0.11
15	13.4682	19.5961	24.2702	34.8009	34.8009	61.0932	61.0932	63.6861	0.12
20	13.4682	19.5961	24.2702	34.8009	34.8009	61.0932	61.0932	63.6861	0.13
FEM	13.467	19.596	24.271	34.799	34.799	61.095	61.095	63.684	50.0
CCCC	1	2	3	4	5	6	7	8	
2	35.9825	73.3731	73.3731	108.140	131.159	131.159	164.386	164.386	0.08
5	35.9848	73.3932	73.3932	108.215	131.581	132.203	164.998	164.998	0.09
10	35.9852	73.3938	73.3938	108.216	131.581	132.205	165.000	165.000	0.10
15	35.9852	73.3938	73.3938	108.217	131.581	132.205	165.000	165.000	0.10
20	35.9852	73.3938	73.3938	108.217	131.581	132.205	165.000	165.000	0.11
FEM	35.985	73.400	73.400	108.22	131.59	132.22	165.01	165.01	43.0
CCSC	1	2	3	4	5	6	7	8	
3	31.8235	63.3170	71.0710	100.764	116.309	130.306	151.760	159.286	0.29
5	31.8258	63.3299	71.0758	100.790	116.355	130.350	151.888	159.470	0.31
10	31.8260	63.3307	71.0762	100.792	116.357	130.351	151.893	159.476	0.45
15	31.8260	63.3308	71.0763	100.792	116.357	130.351	151.893	159.477	0.70
20	31.8260	63.3308	71.0763	100.792	116.357	130.351	151.893	159.477	1.14
FEM	31.826	63.330	71.080	100.80	116.37	130.36	151.90	159.49	40.0
SCSC	1	2	3	4	5	6	7	8	
3	28.9482	54.7287	69.3193	94.5498	102.139	129.026	140.008	154.503	0.27
5	28.9508	54.7425	69.3267	94.5835	102.214	129.094	140.197	154.767	0.34
10	28.9508	54.7431	69.3270	94.5852	102.216	129.096	140.204	154.776	0.46
15	28.9509	54.7431	69.3270	94.5853	102.216	129.096	140.205	154.776	0.71
20	28.9509	54.7431	69.3270	94.5853	102.216	129.096	140.205	154.776	1.16
FEM	28.951	54.744	69.330	94.588	102.22	129.11	140.21	154.79	38.0
Exact	28.9509	54.7431	69.327	94.5853	102.216	129.096	140.205	154.776	_

# 5.2. Comparisons with Levy solutions and discussions on the effect of the rotatory inertia

325

330

It is well-known that exact solutions for plates are generally available for Levy-type plates (with Navier solution as a special case). Thus, it is appropriate to validate the current S-DSM with Levy solutions. The rotatory inertia effect has been included in conjunction with the CPT in the current S-DSM development, which enables discussions on the rotatory inertia effect on the free vibration of plates. In Table 2, six Levy-type cases together with an FFFF and a CCCC cases are considered. The results computed by S-DSM with/without rotatory inertia *I*<sub>2</sub> are compared with the exact Levy solutions without considering *I*<sub>2</sub> [44, 63]. It can be found that the dimensionless natural frequencies of CPT without rotatory inertia calculated using S-DSM are in exact agreement with the exact Levy solutions for all of the six cases. The presence of the rotatory inertia decreases the natural frequencies to some extent as expected. The differences in results depend on the thickness of the plate as well as on the boundary conditions: The thicker is the plate, the lower the dimensionless natural frequencies will be in comparison. Also, it can be observed that the effect of rotatory inertia plays a more pronounced role for plates with clamped edges than those with free edges. However, if the rotatory inertia is not taken into consideration, the thickness of the plate will not affect the results. This is because the thickness has been rescaled out of the GDE and BC. In the following results, the rotatory inertia will not be taken into account.

Table 2: Comparisons of the present results using CPT with/without rotatory inertia to Levy solutions [44, 63] for dimensionless natural frequency parameter  $\lambda = 2\omega a^2/\pi \sqrt{\rho h/D}$  of Levy-type rectangular plates ( $\nu = 0.3$ ).

			CPT with	out I <sub>2</sub>	S-DSM (CPT+I <sub>2</sub> )				
BC	b/a	Mode	Exact Levy[44, 63]	S-DSM	0.02	h/b 0.01	0.005		
SSSS	2	1st	1.963495	1.963495	1.961883	1.963092	1.963395		
SCSC	1	7th	22.31424	22.31424	22.26502	22.30190	22.31115		
SSSC	0.5	4th	32.89686	32.89686	32.86932	32.88996	32.89513		
SSSF	2	4th	5.908996	5.908996	5.892135	5.904767	5.907938		
SCSF	1	3rd	6.637068	6.637068	6.632315	6.635878	6.636770		
SFSF	0.5	8th	23.38027	23.38027	23.35777	23.37464	23.37886		
FFFF	1	7th	-	5.538734	5.533302	5.537374	5.538734		
CCCC	1	5th	_	20.94173	20.90330	20.93210	20.93932		

#### <sup>345</sup> 5.3. Completely free and fully clamped rectangular plates

Both completely free and fully clamped plates are probably the most demanding cases which have been attempted using a wide range of different methods in the past [15]. Therefore, these two cases provide an ideal opportunity to compare the current S-DSM with other methods.

#### 350 5.3.1. Completely free case

The free vibration of a plate with completely free edges is probably the most historic problem firstly raised by Chladni [1]. This problem presumably triggered the development of the well-known Rayleigh [2] and Ritz [3] methods, both of which of course, fall within weak-form-based methods. It should be noted that

there are different versions of Ritz methods with admissible functions taking, for example beam characteristic [3, 15] or orthogonal polynomials [64]. However, as pointed out by Leissa [15], for the completely free case, the Ritz method gives relatively poor results compared to other boundary conditions. This is due to the difficulties involved in obtaining the solution which satisfies both the GDE and the free BC. In comparison, strong-form based methods for completely free plates give much better results, including Gorman's superposition method (GSM) [7, 65], the generalised Koialovich's limitant theory based on superposition method [10] and the current S-DSM. Tables 3 and 4 show the natural frequencies obtained by the present method and other methods [3, 10, 15, 29, 61, 64, 65].

Table 3: Dimensionless nonzero natural frequency parameters  $\lambda = \omega^2 \rho h a^4 / D$  for a square F-F-F-F plates compared with the analytical results firstly obtained by Ritz in 1909 [3] and those using generalised Koialovich's Limitant theory by Meleshko and Papkov [10] ( $\nu = 0.225$ )

Mode No.	(k,j)	S-DSM	Limitant [10]	Ritz [3]	Mode No.	(k,j)	S-DSM	Limitant [10]	Ritz [3]
4	(1,1)	12.4540	12.454	12.43	23	(0,1)	2476.92	2476.9	2500
5	(0,0)	25.9764	25.949	26.40	24	(1,0)	2476.92	2476.9	2497
6	(0,0)	35.6347	35.62	35.73	25	(1,1)	2684.44	2684.4	2713
7	(0,1)	80.8957	80.895	80.8	26	(1,1)	2870.64	2870.6	2945
8	(1,0)	80.8957	80.895	80.8	27	(0,1)	3004.55	3003.5	3240
9	(0,1)	235.387	235.38	237.1	28	(1,0)	3004.55	3003.5	3240
10	(1,0)	235.387	235.38	237.1	30	(0,1)	3774.07	3774.1	3927
11	(0,0)	269.328	269.31	226.0	30	(1,0)	3774.07	3774.1	3927
12	(1,1)	320.685	320.67	316.1	31	(0,0)	5114.01	5112.8	5480
13	(1,1)	375.218	375.22	378	32	(0,0)	5460.70	5459.9	5640
14	(0,1)	730.123	730.12	746	33	(1,1)	5503.14	5503.1	5570
15	(1,0)	730.123	730.12	746	34	(0,0)	5619.53	5619.1	5640
16	(0,0)	876.237	876.42	886	35	(1,1)	5698.55	5698.5	6303
17	(0,0)	933.829	933.84	941	36	(0,1)	5959.69	5958.9	6036
18	(0,1)	1103.37	1103.38	1131	37	(1,0)	5959.69	5958.9	6036
19	(1,0)	1103.37	1103.38	1131	38	(0,0)	7236.24	7235.8	7310
20	(1,1)	1525.91	1525.88	1554	39	(0,0)	7505.22	-	7840
21	(0,0)	1700.85	1700.91	1702	40	(0,1)	8527.41	-	9030
22	(0,0)	1813.12	1812.68	2020	41	(1,0)	8527.41	_	9030

365

360

Table 3 includes the first 41 natural frequencies in terms of the dimensionless parameter  $\omega^2 \rho h a^4 / D$  by the current S-DSM, the Ritz method [3] as well as generalised Koialovich's limitant theory based on superposition method [10]. It should be emphasised that the first three modes have zero frequencies corresponding to rigid body modes: one for transverse translation and two for rotation. These three rigid body modes were not obtainable by most of the other analytical methods 370 like Ritz [15] and superposition [65] method. However, they can be found by the current S-DSM due to the application of the Wittrick-Williams algorithm. Table 3 includes only nonzero natural frequencies starting from the fourth one. All the first 41 natural frequencies obtained by the current S-DSM converge to the sixth digit when even less than 20 terms are used in the series. The results obtained 375 by Ritz [3] more than a century ago are still reasonably accurate for lower frequencies, but his results deteriorate for higher natural frequencies, say, over the

21

tenth one. The reason for this will be explained later in Section 6. The results obtained by the generalised Koialovich's limitant theory based on superposition method [10] are more accurate than the Ritz method. However, it seems that the 380 complexities of the limitant theory method prevents the pursuit of more accurate results in a simple manner. Some representative mode shapes from the current method are presented in Fig. 2, which resemble the well-known Chaldni patterns [1]. The 5th and 39th modes are doubly symmetric, the 4th and 35th modes are doubly antisymmetric, and the 7th and 40th modes are symmetric about the x-axis 385 but antisymmetric about the y-axis.

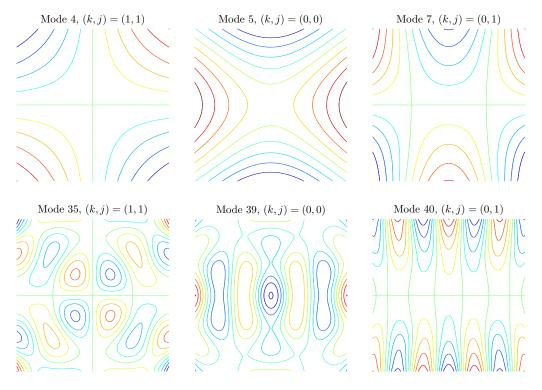


Figure 2: Representative mode shapes with different (k, j) symmetric/antisymmetric properties of a FFFF isotropic square plate, namely, the 4, 5, 7, 35, 39 and 40th modes.

Table 4 compares the current method with several other methods [15, 29, 61, 64, 65]. The results are presented for two different plate aspect ratios in terms of two slightly different dimensionless natural frequency parameters  $\lambda$ . Note that all of the results by the current S-DSM in Table 4 are accurate up to six significant digits with only ten terms included in the series (This appears to be the most accurate results reported for FFFF case so far). The results obtained by Gorman's superposition method [65] using 15 series terms have four digit accuracy, which agree with the first four digits of the current method, see the first top half of Table 4. In the second half of Table 4, the current method is compared with four

390

395

b/a	Method	4	5	6	7	8	9	10	11
$\nu = 0$	0.333, $\lambda = \omega a^2 \sqrt{\rho}$	h/D							
0.5	• •	(0,0)	(1,1)	(0,1)	(1,0)	(0,0)	(1,1)	(1,0)	(0,0)
	S-DSM	5.31026	6.49344	14.3372	14.7682	21.9052	24.9782	25.8108	29.5260
1		(1,1)	(0,0)	(0,0)	(0,1)	(1,0)	(0,1)	(1,0)	(0,0)
	S-DSM	3.29214	4.80596	6.10571	8.55815	8.55815	15.2330	15.2330	15.6893
	GSM[65]	3.292	4.806	6.106	8.558	8.558	15.23	15.23	15.69
2		(0,0)	(1,1)	(1,0)	(0,1)	(0,0)	(1,1)	(0,1)	(0,0)
	S-DSM	1.32756	1.62336	3.58430	3.69205	5.47631	6.24454	6.45271	7.38149
	GSM[65]	1.328	1.623	3.584	3.692	5.476	6.245	6.453	7.381
$\nu = 0$	$0.3, \lambda = 4\omega a^2 \sqrt{\rho h}$	n/D							
0.5	•	(0,0)	(1,1)	(0,1)	(1,0)	(0,0)	(1,1)	(1,0)	(0,0)
	S-DSM	21.4631	26.5749	58.4820	59.6061	88.0097	101.503	104.002	118.726
	Ritz (poly.) [64]	21.463	26.575	58.483	59.620	88.080	101.53	104.02	-
1	4.000	(1,1)	(0,0)	(0,0)	(0,1)	(1,0)	(0,1)	(1,0)	(0,0)
	S-DSM	13.4682	19.5961	24.2702	34.8009	34.8009	61.0932	61.0932	63.6861
	Ritz (t-p) [29]	13.468	19.596	24.270	34.801	34.801	61.093	_	-
	Ritz (poly.) [64]	13.468	19.596	24.271	34.801	34.801	61.111	61.111	-
	Ritz (beam)[15]	13.489	19.789	24.432	35.024	35.024	61.526	61.526	-
	WEM [61]	13.47	19.61	24.28	34.82	34.82	61.13	61.13	63.72
2	S-DSM	5.36579	6.64373	14.6205	14.9015	22.0024	25.3757	26.0005	29.6814

Table 4: Dimensionless nonzero frequency parameters for completely free plates with three different aspect ratios using the present method compared with Gorman [65], Ritz [15, 29, 64] methods as well as WEM method [61].

weak-form based methods, namely, three Ritz methods using different admissible functions (a set of trigonometric functions and polynomials [29], algebraic polynomials [64] and beam characteristic functions [15]) and one variational method called WEM [61]. Apart from the current S-DSM, the results by the Ritz methods

in Refs. [29, 64] are more accurate than the other two weak-form based methods [15, 61]. The results by WEM using 30 terms in the series have only three digit precision, whose convergence rate appears to be the slowest amongst all of the other methods. Another argument on Gorman's superposition method [65] made by Rosales and Filipich in Ref. [66] appears to be in error. As claimed by Rosales and Filipich, the second frequency of an isotropic square plate (doubly symmetric, quoted as 19.61) was missing since the series functions in Ref. [65] was not a complete set. This is surely a mistake. As a matter of fact, the second dimensionless frequency parameter  $\omega a^2 \sqrt{\rho h/D}$  with  $\nu = 0.3$  in Table 4 of Ref. [65] by Gorman is 4.899 (plate dimension  $a \times a$ ), which can be easily transformed into 19.60 in terms of the dimensionless parameter  $\omega (2a)^2 \sqrt{\rho h/D}$  (plate dimension  $2a \times 2a$ ). It was clearly a misunderstanding by Rosales and Filipich [66].

Also, one can make another observation from Table 4 that the results of both the Ritz methods as well as the variation-based WEM serve as the upper bounds for the S-DSM solutions, as expected.

#### 415 5.3.2. Fully clamped case

A rectangular plate with fully clamped edges is a very common case in many engineering structures, whose free vibration analysis has received wide attention and extensive coverage in the literature. In Table 5 the first eight natural fre-

Table 5: Dimensionless frequency parameter for fully clamped rectangular plates with three aspect ratios. Results computed by the present method are compared with those obtained using other methods.

		$\lambda = 4\omega a^2 \sqrt{\rho h/D}$									signif.
b/a	Method	1	2	3	4	5	6	7	8	M = N	digits
0.5		(1,1)	(2,1)	(3,1)	(4,1)	(1,2)	(2,2)	(3,2)	(5,1)		
	S-DSM	98.31084	127.3039	179.0786	253.3230	255.9325	284.3050	333.0908	349.0107	5/11/16	5/6/7
	$FSA^{a}$	98.309	127.30	179.07	253.31	255.92	284.29	-	-	17	4
	$NSV^{b}$	97.542	125.751	177.613	-	255.678	283.509	331.85	-	1	2
	Ext. Kant. <sup>c</sup>	98.324	127.333	179.115	-	255.939	284.325	333.125	-	-	4
1		(1,1)	(1,2)	(2,1)	(2,2)	(1/3-3/1)	(1/3+3/1)	(2,3)	(3,2)		
	S-DSM	35.98519	73.39385	73.39385	108.2165	131.5808	132.2048	165.0004	165.0004	5/11/16	5/6/7
	FSA <sup>a</sup>	35.985	73.393	73.393	108.21	131.58	132.20	-	-	17	5
	$NSV^{b}$	35.112	72.899	72.899	107.47	131.63*	131.63*	164.39	164.39	1	2
	$UISSM^d$	35.9852	73.3938	**	108.2165	131.5808	132.2048	-	-	-	6
	IM $(DTS)^e$	35.98519	73.39385	73.39385	108.2165	131.5808	132.2048	-	-	360	7
	$GDQ^{f}$	35.985	73.394	73.394	108.21	131.58	132.20	165.00	165.00	24	5
	DSC(LK) <sup>g</sup>	35.989	73.407	73.407	108.25	131.62	132.24	165.07	165.07	24	4
	Ritz $(pb-2)^h$	35.985	73.394	73.394	108.22	131.58	132.20	165.00	165.00	16	5
	Ritz (plate) <sup>i</sup>	35.985	73.394	73.394	108.22	131.58	132.21	165.00	165.00	30	5
	Ritz (trig.) <sup>j</sup>	35.986	73.395	73.395	108.22	131.59	132.21	165.01	165.01	50	4
	Ritz (beam)k	35.992	73.413	73.413	108.27	131.64	132.24	_	_	6	3
	Ritz (poly.) <sup>l</sup>	35.985	73.395	73.395	108.22	131.78	132.41	_	_	6	3
	Ritz $(t-p)^m$	35.986	73.397	73.397	108.225	131.592	132.215	_	-	40	4
	Ext. Kant. <sup>c</sup>	35,999	73,405	73,405	108.24	131.90*	131.90*	165.02	165.02	_	3
2		(1,1)	(1,2)	(1,3)	(1,4)	(2,1)	(2,2)	(2,3)	(1,5)		
	S-DSM	24.57771	31.82597	44.76966	63.33075	63.98313	71.07625	83.27270	87.25267	5/11/16	5/6/7
	$UISSM^d$	24.5777	31.8260	44.7696	**	**	71.0763	**	87.2526	-	6
	IM $(DTS)^e$	24.57771	31.82598	44.76966	63.33076	63.98313	-	-	-	360	7
	$NSV^{a}$	24.358	31.438	-	-	63.920	70.877	-	-	1	2
	Ext. Kant. <sup>c</sup>	24.581	31.833	44.779	63.340	63.985	71.081	83.281	-	-	3

<sup>a</sup> Fourier Series based Analytical method [11]

<sup>c</sup> Extended Kantorovich [31–33]

<sup>e</sup> Iterative Method (Dual Trigonometric Series) [38]

<sup>g</sup> Discrete Singular Convolution (Lagrange's delta kernel) [67]

Ritz (plate characteristic functions) [68]

<sup>k</sup> Ritz (beam eigenfunctions) [15]

<sup>m</sup> Ritz (trigonometric functions and polynomials) [29]

<sup>b</sup> Novel Separation of Variables [40]

<sup>d</sup> Untruncated Infinite Series Superposition Method [9]

f Generalised Differential Quadrature [67] h Bits ( L 2 schwarzich) [22]

<sup>h</sup> Ritz (*pb*-2 polynomials) [22]
 <sup>j</sup> Ritz (trigonometric functions) [24]

<sup>*l*</sup> Ritz (orthogonal polynomials) [16]

quencies are obtained by S-DSM for three plate aspect ratios (b/a = 0.5, 1 and 2). These are compared with results obtained from thirteen other typical methods. The number of terms used in the basis functions for different methods and the number of significant digits are also included in the table wherever available. Numerical simulations suggest that all of the S-DSM results converge to the 5th (6th or 7th) digit with  $M = N \ge 5$  (11 or 16), which seems to be the fastest convergence rate compared with all other competing methods. Five among the thirteen methods are classified into the strong-form based methods, namely, the current S-DSM, Fourier series analytical method (FSA) [11], the novel separation of variable method (NSV) [40], untruncated infinite series superposition method (UISSM) [9] and iterative method based on dual trigonometric series (IM (DTS)) [38]. Evidently, all the Ritz methods [15, 16, 22, 24, 29, 68] using different ba-

sis functions and the extended Kantorovich method [31–33] belong to weak-form

based methods.

In Table 5, the results from the current S-DSM match closely with those by UISSM [9] and IM(DTS) [38] which are presumably the most accurate results among all of the thirteen methods other than the S-DSM. This high level of accuracy is expected since these three methods are based on strong formulation and use complete set of series. The results from these three methods provide over six digits precision. However, the method IM(DTS) uses a very large number of dual trigonometric series (360 × 360) and the UISSM [9] misses some of the natural frequencies (denoted by \*\* in Table 5). By using a 17 × 17 Fourier cosine series, FSA [11] leads to results with four to five digit accuracy. By using a 24 × 24 grid, the GQD [67] gives five digit accuracy results together with 23 ghost points extended from each edge whereas DSC [67] gives results up to four digit accuracy with the same grid size 24 × 24.

The Ritz method in Table 5 are based on six different basis functions [15, 16, 22, 24, 29, 68]. It can be found that all the results based on Ritz method serve as the upper bound as expected. The results in Ref. [22] using *pb*-2 polynomials and Ref. [68] using plate characteristic equations are of better accuracy than the others [15, 16, 24, 29]. Even though the trigonometric basis function adopted in

<sup>450</sup> Ref. [24] was proven to be applicable to higher order modes [23], the convergence rate is not so fast: a series with 50 terms give only four digit accuracy. The set of trigonometric functions and polynomials used in Ref. [29] gives accurate results for the completely free case (see Table 4) but its convergence rate is comparatively slower for the fully clamped case: a 40-term series only leads to four digit accu-

racy results. This might be due to the involvement of the penalty method in Ref. [29]. The extended Kantorovich methods [31–33] also lead to upper bound results with three digit accuracy. This is irrespective of the fact whether the reduction is following either an iterative procedure [31, 32] or an analytical procedure [33]. This is due to the nature of this method which will be further examined in Section 6.

Another interesting point worth mentioning is the so-called 'degenerate mode' for a square isotropic plate. For notational convenience, a mode with  $\hat{m}$  and  $\hat{n}$  half-waves in x and y directions respectively is denoted as a  $(\hat{m}, \hat{n})$  mode. If the nodal lines are assumed to be parallel to the x and y axes, there will be  $(\hat{m} - 1)$ 

and  $(\hat{n} - 1)$  nodal lines parallel to y and x coordinates respectively. However, this assumption is generally not valid for non-Levy cases. In Table 5, the notations (1/3-3/1) or (1/3+3/1) represent the first two so-called 'degenerate modes' with non-parallel nodal lines when considering the clamped isotropic square plates. The first four degenerate modes are shown in Fig. 3. It is clear that the nodal

<sup>470</sup> lines of the 5th (1/3-3/1) and the 16th (1/5-5/1) modes are essentially the diagonal lines of the rectangular plate whereas the nodal lines of the 6th (1/3+3/1) and the 17th (1/5+5/1) modes are not straight at all. These degenerate modes can not

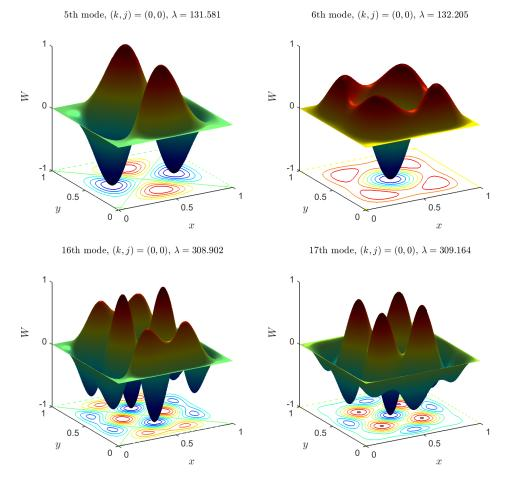


Figure 3: The first four degenerate mode shapes for a clamped square isotropic plate ( $\nu = 0.3$ ), namely, the 5th (1/3-3/1), 6th (1/3+3/1), 16th (1/5-5/1) and the 17th (1/5+5/1) modes.

be predicted by the extended Kantorovich method [31–33] nor the separation of variable method given by Xing and Liu [40] (see the values with superscript '\*' in Table 5), but can be captured by other methods including the current S-DSM method. This is because of the problematic series used in the Kantorovich and the separation of variable methods. The details will be explained in Section 6.

#### 5.4. Three other practical cases

480

475

The free vibration of a rectangular plate with different classical boundary conditions have been covered by many investigations such as Leissa's classical monograph [69]. Nevertheless, there are relatively very few accurate results reported in the literature. In this section, we revisit three cases with particular practical importance in engineering by using the present S-DSM in order to provide exact solutions. The three cases are: a cantilever plate (CFFF), a hinged plate (SFFF)

- <sup>485</sup> and a plate with three edges clamped and the fourth edge free. All of the S-DSM results presented in this section are accurate up to six digit precision so that they can be used for benchmark purposes.
- The cantilever plate problem is of common industrial interest. In particular, an aircraft wing in aeronautical engineering can be approximately modelled as a cantilevered plate in the first instance. This problem has been studied extensively 490 both numerically and experimentally. The first eight natural frequencies with six digit accuracy are shown in Table 6, where 'S' and 'A' stand for the symmetric and antisymmetric natural modes. In the first part of Table 6, the S-DSM results with  $\nu = 0.3$  are compared with those by four types of Ritz methods [15, 22, 24, 29] as well as by the Fourier series based analytical method [11]. In the 495 second part of Table 6, the S-DSM results with  $\nu = 0.333$  are compared with the Gorman's superposition method [70]. The Ritz methods (weak-form based) in Refs. [15, 22, 24, 29] give the upper-bound solutions while the boundedness of the Fourier series based analytical method [11] (strong-form based) is apparently case dependent. The results by Gorman's superposition method [70] provide accurate 500 results up to four digit accuracy, all of which coincide with the first four digit of the results from the present method. The first four mode shapes of a CFFF plate with  $b/a = 0.5, \nu = 0.3$  are illustrated in Fig. 4. The first and third modes are symmetric whilst the second and fourth ones are antisymmetric.

Table 6: Dimensionless natural frequencies for a CFFF plate computed by the current S-DSM for three plate aspect ratios and two Poisson's ratios. Side by side are the results by Fourier series based analytical method [11], three Ritz methods using different admissible functions [15, 22, 24, 29] and Gorman's superposition method [70].

		$\lambda = 4\omega a^2 \sqrt{ ho h/D}$								
b/a	Method	1	2	3	4	5	6	7	8	
$\nu = 0$	).3									
0.5		S	А	S	А	S	А	S	S	
	S-DSM	3.43923	14.8013	21.4331	48.1758	60.1478	92.5154	93.1014	118.447	
	FSA [11]	3.439	14.800	21.430	48.171	60.143	92.507	_	_	
1		S	А	S	S	А	S	S	А	
	S-DSM	3.47100	8.50619	21.2839	27.1987	30.9542	54.1836	61.2534	64.1420	
	FSA [11]	3.470	8.504	21.279	27.201	30.948	54.185	_	_	
	Ritz (t-p) [29]	3.471	8.507	21.285	27.199	30.957	54.188	_	_	
	Ritz (trig.) [24]	3.4711	8.5066	21.285	27.199	30.956	54.187	61.255	64.142	
	Ritz (pb-2) [22]	3.4714	8.5083	21.288	27.199	30.962	54.195	61.260	64.163	
	Ritz (beam)[15]	3.4917	8.5246	21.429	27.331	31.111	54.443	_	_	
2		S	А	S	S	А	S	S	А	
	S-DSM	3.49279	5.35093	10.1805	19.0747	21.8379	24.6698	31.4252	34.0283	
$\nu = 0$	).333									
1		S	А	S	S	А	S	S	А	
	S-DSM	3.45955	8.35603	21.0887	27.0645	30.5510	53.5228	61.1157	63.6162	
	GSM [70]	3.459	8.356	21.09	27.06	30.55	53.53	61.12	63.62	
2		S	А	S	S	А	S	S	А	
	S-DSM	3.48693	5.27817	10.0323	18.8402	21.7831	24.5540	31.0664	33.8824	
	GSM [70]	3.487	5.278	10.03	18.84	21.78	24.55	31.07	33.88	

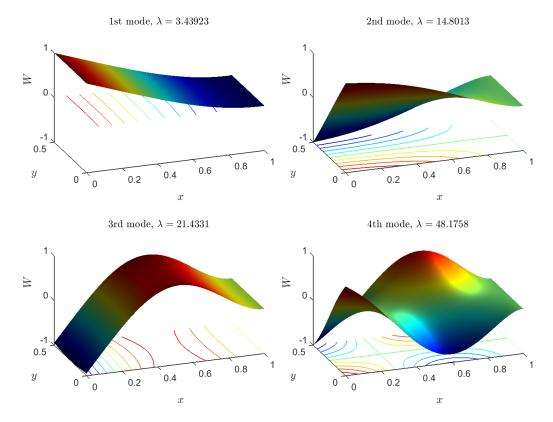


Figure 4: The first four mode shapes of a cantilevered isotropic rectangular plate ( $b/a = 0.5, \nu = 0.3$ ).

Table 7 shows natural frequencies for the other two cases, i.e., SFFF and 505 CCCF. A SFFF rectangular plate is a model for hinged gates encountered frequently, for example, in the field of civil, aeronautical and hydraulic engineering. However, this case has only received sporadic attention [15]. It should be emphasised that the first mode for a SFFF plate is rigid body rotation mode corresponding to zero natural frequency. This zero natural frequency can be captured 510 by the current S-DSM due to the application of the WW algorithm. Table 7 includes only nonzero natural frequencies of a SFFF plate starting from the second mode. Meanwhile, a plate with three clamped and one free edges is another case with much practical importance. The results by the current S-DSM methods are compared with those by three Ritz methods [15, 19, 29] and the extended Kan-515 torovich method [32]. In both SFFF and CCCF cases, the results obtained by the Ritz methods in Refs. [15, 19] and the extended Kantorovich method [32] in Table 7 only have two digit precision, and the results from Ref. [29] have four digit precision, which are compared to the present S-DSM results which have six figure accuracy. It should be noted that all of the weak-form based solutions in 520 Refs. [15, 19, 29, 32] serve as the upper bound solutions. This is to be expected.

Table 7: Dimensionless nonzero natural frequencies for the SFFF and CCCF cases with different aspect ratios. The results of the current S-DSM are compared with those obtained by three Ritz methods [15, 19, 29] and extended Kantorovich method [32].

b/a	Method	$\lambda = 4\omega a^2 \sqrt{\rho h/D}$									
SFFF	1										
		2	3	4	5	6	7	8	9		
0.5	S-DSM	13.0387	14.8448	42.8417	48.5443	82.9967	91.8028	103.169	122.651		
1	S-DSM	6.64372	14.9015	25.3757	26.0005	48.4495	50.5785	58.7420	65.1796		
	Ritz (t-p) [29]	6.644	14.902	25.376	26.001	48.450	50.579	_	_		
	Ritz (beam) [15]	6.6480	15.023	25.492	26.126	48.711	50.849	_	_		
2	S-DSM	3.36705	8.70022	15.2733	17.3163	19.2929	26.3651	32.8673	38.2112		
CCCF	F										
		1		3	4	5	6	7	8		
0.5	S-DSM	31.1010	70.1452	103.398	128.860	144.088	204.755	207.237	259.661		
	Ext. Kant. [32]	31.703	70.520	104.234	129.023	144.964	205.222	205.222	259.867		
1	S-DSM	23.9184	39.9953	63.2159	76.7082	80.5661	116.650	122.225	134.427		
	Ext. Kant. [32]	24.013	40.200	63.319	76.890	80.698	116.84	122.32	_		
	Ritz (t-p) [29]	23.921	39.999	63.224	76.713	80.576	116.665	_	-		
	Ritz (pb-2) [19]	23.97	40.12	63.43	76.72	-	-	-	_		
	Ritz (beam) [15]	24.020	40.039	63.493	76.761	80.713	116.80	_	-		
2	S-DSM	22.6318	26.0188	33.7543	46.7023	61.8658	65.0787	65.9093	74.1859		
	Ext. Kant. [32]	22.672	26.057	33.806	_	61.915	_	65.947	74.227		

### 6. Discussions of and insight into different analytical methods for free vibration of rectangular plates

The comparison of the current S-DSM with a wide range of existing methods in the last section enables the discussion of different methods for free vibration analysis of rectangular plates. In Section 6.1, different series-based solutions are classified into three types and the completeness of series solution is discussed. Then an explanation is given in Section 6.2 for why closed-form solution is available only for Levy-type plates. Finally, Section 6.3 gives specific as well as general conclusions on the suitability or otherwise of various analytical methods for the free vibration of rectangular plates.

#### 6.1. Three types of series solutions and discussion on the completeness

In the literature, possible exact solutions for non-Levy type solutions are generally available only in series form, but different series solutions have different attributes regarding the convergence and accuracy of the solution. Irrespective of whether the method is strong- or weak-form based, there are mainly three types of solutions for free vibration analysis of rectangular plates.

#### 6.1.1. The first type of solutions

535

The first type of solutions is of the following series form

$$W(x,y) = X(x)Y(y) = \sum_{m,n=1}^{\infty} C_{mn}X_m(x)Y_n(y).$$
 (46)

In Eq. (46) both of the basis functions  $X_m(x)$  and  $Y_n(y)$  should form a complete set for the 1D functions X(x) and Y(y) within the corresponding intervals. The 540 series solution of Eq. (46) therefore form a complete series expansion in the defined domain, according to the statement on page 56 of Ref. [71]. The coefficients  $C_{mn}$  are determined by the GDE and/or the BC. The above type of series is identical if the x and y are interchanged in the expressions. Alternatively, it can be said that the expressions of the series of Eq. (46) are symmetric in terms of the 545 variables x and y. This also includes four subtypes.

- (i) Both  $X_m(x)$  and  $Y_n(y)$  are obtained by solving 1D functions X(x) and Y(y)with the corresponding BC of an appropriate equivalent beam. The unknown coefficients  $C_{mn}$  are determined from the GDE and BC strongly or weakly. For example, Ritz [3] ingeniously made the assumption that the eigenmodes of a completely free plate is described in the form of Eq. (46), where  $X_m(x)$ and  $Y_n(y)$  are the characteristic functions of the corresponding elastic beams with free edges. Similar idea was used later by Warburton [14], Leissa [15] and Ding [72] covering plates with various BC.
- (ii) There are also orthogonal series satisfying all the geometric BC of the plate 555 [16, 19, 23], whose coefficients are determined by satisfying the GDE. For example, Bhat [16] proposed a set of orthogonal polynomials obtained from Gram-Schmidt process, which is modified by Liew *et al.* to pb-2 polynomials and applied to various plate problems [19–22]. Beslin and Nicolas [23] proposed a hierarchical trigonometric set applicable to medium frequency 560 range which was then used by Dozio [24] in his Ritz method.
  - (iii) Sakata and Hosokawa [38] used double trigonometric series. This series satisfies the GDE and part of the BC, and the rest of the BC are then transferred into an infinite set of simultaneous equations.
- (iv) Li et al. [11] used a complete 2D Fourier cosine series supplemented with 565 several 1D Fourier series which can be applied to plates with various BC. Satisfying the BC and GDE in strong form leads to the final eigenvalue problem. Monterrubio and Ilanko [29] used a complete set which is combined by trigonometric functions and polynomials, and the constraints were modelled by using the penalty method. 570
- However, all of the above methods based on Eq. (46) are not very computational economic. If  $m \in [1, M]$  and  $n \in [1, N]$  are taken, there will be  $M \times N$  number of  $C_{mn}$  involved in the computation. Besides, subtypes (i) and (ii) are essentially suitable for plates with uniformly prescribed BC on each edge and subtype (iii) was only applied to fully clamped case. In terms of numerical stability, almost 575 all the solutions of subtype (i) [14, 15, 72] and some of subtype (ii) [16, 19–22] generally experience numerical singularity when evaluated at higher orders. The

subtype (iv) solutions may also lead to numerical singularity either arising from

550

modelling general BC as elastic constraints [11] or from the artificial penalty values which may introduce round-off errors [29]. The singularity might become more sever under certain specific BC. This may prevent the method from computing highly accurate results, particularly within higher frequency range. To sum up, the above four subtypes of series solutions appear to have no specific mathematical significance with respect to the convergence and accuracy of their results.

#### 585 6.1.2. The second type of solutions

590

The second type of solutions take the form:

$$W(x,y) = X^*(x)Y(y),$$
 (47)

where the solution component  $X^*(x)$  is the pre-assumed solution in the x direction whereas  $\hat{Y}(y)$  is deduced analytically from the GDE based on  $X^*(x)$ . (Of course, Eq. (47) is also a representative of  $W(x, y) = Y^*(y)\hat{X}(x)$  by just interchanging the variables x and y.) Notice that the type of solutions described in Eq. (47) also include the solutions in which the  $X^*(x)$  is expressed in terms of a complete

series (spectral method). In this case,  $X^*(x) = \sum_{m=1}^{\infty} C_m X_m^*(x)$  and thus W(x, y) =

 $\sum_{m}^{\infty} C_m X_m^*(x) \hat{Y}_m(y)$ , where  $\hat{Y}_m(y)$  are derived analytically from the GDE based on  $X_m^*(x)$ .

Unfortunately, the type of solution based on Eq. (47) are incapable of giving exact solution with the only exception for Levy-type plates. This is because this 595 type of solutions are based on a problematic assumption that the solution component in only the x direction is chosen a priori [6, 32]. This is obviously not a 'fully physical' assumption for the general case. Actually, the solution components in both x and y directions should be obtained simultaneously when solving the original eigen-boundary value problem. To look it from another aspect, the 600 assumption of Eq. (47) is equivalent to enforcing the nodal lines of the mode shapes of rectangular plates to be parallel to the plate edges, which is not a 'physical' assumption for the general case. The type of solutions of Eq. (47) have been used in the Kantorovich method [6] and its derivatives like the extended Kantorovich method [31–33] which only leaded to approximate solutions due to 605 the aforementioned reasons. For example, Eq. (7) in Ref. [32] is obviously an approximate assumption by taking  $\delta W = X\delta Y + Y\delta X = Y\delta X$ , that is why it only gave approximate results. Consequently, as can be seen from Tables 5 and 7 (non-Levy type cases), all of the results by Kantorovich-type methods [31–33] are not sufficiently accurate which can not be easily improved, no matter whether 610

the reduction procedure is realised iteratively [31, 32] or analytically [33]. Also, as pointed out in Refs. [32, 38], the Kantorovich-type methods are incapable of predicting mode shapes for plates whose nodal lines are not parallel to the x and y

615

620

axes. Notice that this statement does not necessarily imply that the methods based on the assumption of Eq. (47) will always give accurate solution for the natural modes whose nodal lines are parallel to both axes. The appearance of nodal lines parallel to axes can also occur because of the symmetry of the boundary conditions for non-Levy cases (e.g., for fully clamped or completely free plates), whose natural frequencies can not be predicted accurately by the method based on Eq. (47). It should be noted that the expression of Eq. (47) does not remain identical when interchanging the variables x and y: the expression of Eq. (47) is not

## 6.1.3. The third type of solutions

symmetric in terms of the variables x and y.

The third type of solutions can be seen as a combination of two sets of the second type of solutions in Eq. (47) incorporating with series expansion (spectral method), namely,

In Eq. (48), the series  $X_m^*(x)$  and  $Y_n^*(y)$  are complete sets for 1D functions with

$$W(x,y) = \sum_{m=1}^{\infty} X_m^*(x) \hat{Y}_m(y) + \sum_{n=1}^{\infty} Y_n^*(y) \hat{X}_n(x) .$$
(48)

- arbitrary boundary conditions, whereas  $\hat{Y}_m(y)$  and  $\hat{X}_n(x)$  are determined analyti-625 cally based on the GDE. Obviously, each component  $X_m^*(x)Y_m(y)$  or  $Y_n^*(y)X_n(x)$ and thus their sum in the form of Eq. (48) satisfy the GDE exactly. Moreover, it can be proven mathematically that the series solution of Eq. (48) form a complete set for the solution space of the GDE (within the defined region) with all of the BC remaining unspecified. Also, the evaluation of such a series solution 630 on the boundaries form a complete set for any arbitrary BC. Apparently, this type of series solution of Eq. (48) is physically more reasonable. It is understandable that the solutions based on Eq. (48) have the superiority to approach the exact solutions over the previous two types of solutions. Besides, this type of series is supposed to be very computationally economic. When  $m \in [1, M]$  and  $n \in [1, N]$ 635 for a GDE with the highest derivative order (*HDE*), only  $HDE \times (M + N)$  unknowns are involved. This is a much smaller number compared with that of Eq. (46). It is clear from the formulation in Sections 2 and 3 that the current S-DSM belongs to the third type. It is worth pointing out that Gorman's superposition method [7, 8] (GSM) is quite similar with the series solution used in S-DSM. The 640 difference is that the series solution of GSM is a representation of the solution
- space corresponding to the GDE with specific BC whereas that of the S-DSM is a representation of the solution space of GDE with BC unspecified. Therefore, the solution space of GSM can be regarded a subspace of that of the current S-DSM.

#### 645 6.1.4. Completeness of series solutions

665

Apart from the above three types of series, there were some other discussions in the literature [11, 66, 73] on the completeness of the series solutions for free vibration of plates. Hurlebaus et al. [73] used a Fourier cosine series solution whose completeness is questioned by Rosales and Filipich [66]. Rosales and Filipich [61, 66] used a variation-based whole element method (WEM) based on a 650 complete set of trigonometric functions in  $L_2$ . Although these series solutions were claimed to be capable of calculating the exact natural frequencies and mode shapes, it later appeared to be untrue based on the very slow convergence rate. As pointed out by Li et al. [11], this is maybe because their series is smooth for only the first- and second-order derivative which prevented the method to compute the 655 natural frequencies and mode shapes to any arbitrary accuracy. Referring to Gorman's superposition method [65] (GSM), the arguments by Rosales and Filipich [66] appear to be a misunderstanding. In fact, the series function used in GSM [65] does form a complete set for the studied cases with specific boundary conditions. Consequently, it exhibits a much faster convergence rate than that of the 660 WEM [66], as evident in Table 4.

Besides, sufficient number of terms to be used in the series solution is a crucial factor. Here two examples are worth mentioning.

- (i) Due to the non-existence of computers in 1909, Ritz [3] used only the *domi*nant terms  $X_m(x)Y_n(y)\pm X_n(x)Y_m(y)$  of the first type series in Eq. (46) and therefore, the results deteriorated for the modes higher than, say, the tenth one, see Table 3. This is because the role played by *non-dominant* terms becomes important for higher modes.
- (ii) It is worth noting that the so-called novel separation of variable method (NSV) proposed by Xing and Liu [40] is not really an exact method for 670 non-Levy plates as claimed by the authors. It can be seen from Table 5 that their solutions are smaller than the accurate results and have only two digit precision. Bahrami et al. [42] have given a clear explanation for why their method [40] is not exact. Here an interpretation from another angle is given. The solutions in Ref. [40] can be regarded as using only one but denomi-675 nate term in the series of Eq. (48) which is not a complete series solution for non-Levy type plates. Therefore, their results in Ref. [40] can be regarded as approximate solutions. This is quite similar to the current S-DSM with only one term in the series. This becomes evident by recalling the aforementioned boundedness analysis for the CCCC case in Section 5.1. For example, when 680 M = N = 2 as in Table 1, the results of the current S-DSM are smaller than the converged results but more accurate than those of Ref. [40]. As M = N increases, the results converge from below. Similar reasons apply to the symplectic elasticity method [43–45] which gives exact solutions only

#### for Levy-type plates but not so for non-Levy-type plates.

The results of the above two cases are not accurate due to the insufficiency of the series terms used.

#### 6.2. Discussion on the closed-form exact solution

690 İ

As mentioned earlier, the exact solution without resorting to series solution for free vibration of rectangular plates is only limited to Levy type plates with simple [4] and/or guided supports [5] on two opposite edges. (Navier solution is a special case when all edges of the plate are simply supported.) This has been universally acknowledged, but not sufficiently explained. This section aims to provide physical and mathematical insights into this issue.

It will be instructive to look at this problem from a wave propagation point of view (physically) in conjunction with spectral concept (mathematically). Physically, a natural mode shape of a structure is essentially a standing wave with the natural frequency propagating on the structure. It can be seen as a superposition of a series of waves with different wavenumbers travelling forward and backward

- with the same frequency. These waves reflect back when they reach the boundaries. Mathematically, the separation of variables used in Eq. (5) leads to the characteristic equation of Eq. (6), which defines the relationship among the wave parameters q, p and the natural frequency  $\omega$ . Considering both the physical and mathematical aspects together will make physical meaning of the characteristic equation more clear: a wave with parameter q and natural frequency  $\omega$  travelling
- in the x direction will lead to pairs of forward and backward waves with parameters p in the y direction which are the roots of the characteristic equation of Eq. (6) and vice versa.

For Levy-type plates, when transverse waves are propagating between a pair
of simple or guided constraints, they will reflect back in such a way that all the harmonic waves in this direction can be decoupled into sine or cosine waves. As a results, the deformation amplitude in the corresponding direction can be exactly represented by sinusoidal functions and the deformation amplitude in the other direction can be derived analytically. This is the only case in which the solution
<sup>715</sup> component in one direction can be assumed *a priori* and the solutions in the form of Eq. (47) can lead to closed-form exact solutions. Also, the nodal lines of the mode shape of Levy-type plates are always parallel to the axes. For non-Levy-

- type plates, the solution components in x or y direction can not be assumed *a priori* alone and should be calculated simultaneously. Furthermore, as discussed in the previous section, the solution should be general enough to form a complete
- solution space of the GDE with the corresponding BC. Therefore, one can come to the conclusion that the Levy-type cases are the only special cases where the solution components X(x) of Eq. (47) can be assumed *a priori* which allows

exact solutions. The exact solutions for non-Levy type cases are only available in series form.

6.3. Conclusions on analytical methods for free vibration of rectangular plates

Based on the above discussion, the following observations can be made on the analytical methods for free vibration analysis of plates regardless of the fact whether the method is based on strong- or weak-form.

- (i) The exact solutions for non-Levy plate are only available in series form constituting a complete set for the complete solution space of the GDE.
  - (ii) The expression of the series should be identical if the variables x and y are interchanged in the expression, i.e., the series expression should be *symmet*-*ric* with respect to the variables x and y.
- (iii) The convergence rate of the series solution depends on how the GDE and BC are satisfied. More precisely, the better the series solution satisfies the GDE and all BC (both geometric and natural BC), the higher convergence rate it will behave. Also, smoothness with respect to the highest derivative in the GDE should be guaranteed.
- (iv) The numerical stability is another important issue when the series is evaluated at higher orders. This is closely related to the orthogonal properties of the chosen series. The numerical stability is usually the main obstacle for most of the other analytical methods pursuing exact results in the literature, because the orthogonality of their series terms may becomes weaker for higher orders and therefore leads to ill-conditioning matrices.
  - (v) With truncated series function, the weak-form methods normally give upper bound solution for the natural frequencies, while the boundedness of strongform methods is case dependent.

The current S-DSM belongs to strong-form method and satisfies the above (i)-(iv) points. Consequently, its results converge to exact results with a very fast convergence rate. The numerical stability for any high order series in the current S-DSM is guaranteed by the strong orthogonality of the Fourier series on the boundaries. This is evident from the diagonal structure of the coefficient matrices as shown by Eq. (C.1) in Appendix C. Moreover, the application of the enhanced WW algorithm serves as an efficient and highly reliable solution technique for the onsuing transcendental aigenvalue problem. Consequently, any required net

- the ensuing transcendental eigenvalue problem. Consequently, any required natural frequencies can be computed within any desired accuracy. Therefore, it is completely justifiable to consider the current S-DSM as an exact method. In addition, it should be emphasised that unlike the other existing methods, the present
- <sup>760</sup> method is a much more versatile method providing a unified DS matrix to deal with arbitrarily prescribed boundary conditions.

# 7. Conclusions

An exact spectral dynamic stiffness method (S-DSM) has been developed for free vibration analysis of rectangular plates with arbitrary boundary conditions. This has been achieved based on a series-type general solution satisfying the governing differential equation exactly. The S-DSM has been formulated in a systematic way making use of symbolic calculation. The method provides a unified solution to obtain the natural frequencies for any arbitrary boundary conditions. By means of the modified Fourier series, any prescribed boundary conditions can be transformed into displacement or force vectors which are related by the spectraldynamic stiffness matrix. The modified Fourier series was introduced to keep the symplecticity of the formulation, so as to facilitate the application of the Wittrick-Williams algorithm. As the solution technique, the Wittrick-Williams algorithm has been enhanced with several elegant and efficient techniques. The S-DSM so-

<sup>775</sup> lutions have been validated by and compared with a wide range of existing exact and analytical solutions. The computed S-DSM results are accurate to all figures presented, which can serve as benchmark solutions. The superiority of the proposed S-DSM has been demonstrated in terms of its excellent computational efficiency, accuracy and robustness. It has been shown that the proposed S-DSM

has as much as 100-fold advantage in computational speed over the conventional finite element method. Based on the comparison, a comprehensive discussion has been made for a wide range of analytical methods for free vibration analysis of plates where physical and mathematical insights have been gained. Some instructive conclusions have been drawn for general series-based analytical solu-

tions. The proposed method have recently been extended by the authors to complex composite plate assemblies [74, 75] with non-classical boundary conditions which include uniform or non-uniform elastic constraints [76], point or partial supports or a mixture of them in any combination.

# Appendix A. Modified Fourier basis function and the corresponding modified Fourier series

The general solution of the GDE with unspecified boundary conditions is pursued by using the spectral method [77]. Any arbitrary one-dimensional function  $f(\xi), \xi \in [-L, L]$  can be represented by the following modified Fourier basis function.

$$\mathcal{T}_{l}(\gamma_{ls}\xi) = \begin{cases} \cos(\frac{s\pi}{L}\xi) & l=0\\ \sin\left((s+\frac{1}{2})\frac{\pi}{L}\xi\right) & l=1 \end{cases}, \quad \xi \in [-L,L], \quad s \in \mathbb{N}, \qquad (A.1)$$

where  $\mathbb{N} = \{0, 1, 2, ...\}$  is the non-negative integers set. It can be proved mathematically that the above basis functions form a complete orthogonal set.

As pointed out by Bracewell [78], there are three versions of Fourier series transformation formula in common use, in which the third version provides the symmetry of the forward and inverse Fourier transformation, and importantly, it can eliminate the dependence of the length of the integral range. Therefore,  $f(\xi)$  can represented by the modified Fourier series as follows

$$f(\xi) = \sum_{\substack{s \in \mathbb{N} \\ l \in \{0,1\}}} F_{ls} \frac{\mathcal{T}_l(\gamma_{ls}\xi)}{\sqrt{\zeta_{ls}L}}, \ F_{ls} = \int_{-L}^{L} f(\xi) \frac{\mathcal{T}_l(\gamma_{ls}\xi)}{\sqrt{\zeta_{ls}L}} \mathrm{d}\xi,$$
(A.2)

where  $s \in \mathbb{N}$  and

790

$$\zeta_{ls} = \begin{cases} 2 & l = 0 \text{ and } s = 0\\ 1 & l = 1 \text{ or } s \ge 1 \end{cases}$$
(A.3)

The hyperbolic functions  $\mathcal{H}_l(\Gamma\xi)$  with the definitions in Eq. (13) can be transformed into Fourier series as follows based on Eq. (A.2):

$$\mathcal{H}_{l}(\Gamma\xi) = \sum_{s \in \mathbb{N}} \frac{2(-1)^{s} \Gamma \mathcal{H}_{l}^{*}(\Gamma L)}{\sqrt{\zeta_{ls} L} (\Gamma^{2} + \gamma_{ls}^{2})} \frac{\mathcal{T}_{l}(\gamma_{ls}\xi)}{\sqrt{\zeta_{ls} L}}, \qquad (A.4)$$

where  $\mathcal{H}_{l}^{*}(\Gamma L) = \mathrm{d}\mathcal{H}_{l}(\Gamma \xi)/(\Gamma \mathrm{d}\xi)|_{\xi=L}$  following the definition of Eq. (15).

# Appendix B. Infinite sets of algebraic equations based on Eq. (20)

The expressions of  $W_a^{kj}$  and  $W_b^{kj}$  in Eq. (20a) yield the following two equations respectively

$$W^{kj}\Big|_{x=a} = \sum_{m\in\mathbb{N}} (-1)^m \left[A_{1km} \mathcal{H}_j(p_{1km}y) + A_{2km} \mathcal{H}_j(p_{2km}y)\right] + \sum_{n\in\mathbb{N}} \left[B_{1jn} \mathcal{H}_k(q_{1jn}a) + B_{2jn} \mathcal{H}_k(q_{2jn}a)\right] \mathcal{T}_j(\beta_{jn}y) = \sum_{n\in\mathbb{N}} W_{ajn} \mathcal{T}_j(\beta_{jn}y) / \sqrt{\zeta_{jn}b}, \quad (B.1a)$$

$$W^{kj}\Big|_{y=b} = \sum_{n\in\mathbb{N}} (-1)^n \left[ B_{1jn} \mathcal{H}_k(q_{1jn}x) + B_{2jn} \mathcal{H}_k(q_{2jn}x) \right] + \sum_{m\in\mathbb{N}} \left[ A_{1km} \mathcal{H}_j(p_{1km}b) + A_{2km} \mathcal{H}_j(p_{2km}b) \right] \mathcal{T}_k(\alpha_{km}x) = \sum_{m\in\mathbb{N}} W_{bkm} \mathcal{T}_k(\alpha_{km}x) / \sqrt{\zeta_{km}a} , \qquad (B.1b)$$

The two infinite sets of algebraic equation can be obtained by first substituting the expressions for  $A_{1km}$ ,  $A_{2km}$ ,  $B_{1jn}$  and  $B_{2jn}$  in Eqs. (24) and (25) into  $W_a^{kj}$  and  $W_a^{kj}$  in Eq. (20) and then applying the Fourier series formulae of Eq. (A.4) on the hyperbolic functions to give

$$W_{ajn} = \sum_{m \in \mathbb{N}} \frac{2(-1)^{m+n} \left[ V_{bkm} - \left( \nu \alpha_{km}^2 + \beta_{jn}^2 \right) \phi_{bkm} / \zeta_{km} \right]}{\sqrt{ab} (p_{1km}^2 + \beta_{jn}^2) (p_{2km}^2 + \beta_{jn}^2)} + \frac{1}{\sqrt{\chi^2 + 4\kappa}} \left\{ \left[ \zeta_{jn} V_{ajn} - \left( \nu \beta_{jn}^2 - q_{1jn}^2 \right) \phi_{ajn} \right] \frac{\mathcal{TH}_k(q_{1jn}a)}{q_{1jn}} - \left[ \zeta_{jn} V_{ajn} - \left( \nu \beta_{jn}^2 - q_{2jn}^2 \right) \phi_{ajn} \right] \frac{\mathcal{TH}_k(q_{2jn}a)}{q_{2jn}} \right\}$$
(B.2)

and

$$W_{bkm} = \frac{1}{\sqrt{\chi^2 + 4\kappa}} \left\{ \left[ \zeta_{km} V_{bkm} - \left(\nu \alpha_{km}^2 - p_{1km}^2\right) \phi_{bkm} \right] \frac{\mathcal{T}\mathcal{H}_j(p_{1km}b)}{p_{1km}} - \left[ \zeta_{km} V_{bkm} - \left(\nu \alpha_{km}^2 - p_{2km}^2\right) \phi_{bkm} \right] \frac{\mathcal{T}\mathcal{H}_j(p_{2km}b)}{p_{2km}} \right\} + \sum_{n \in \mathbb{N}} \frac{2(-1)^{m+n} \left[ V_{ajn} - \left(\alpha_{km}^2 + \nu \beta_{jn}^2\right) \phi_{ajn} / \zeta_{jn} \right]}{\sqrt{ab} (q_{1jn}^2 + \alpha_{km}^2) (q_{2jn}^2 + \alpha_{km}^2)} , \quad (B.3)$$

<sup>795</sup> where  $\mathcal{TH}_l(\Xi) = \mathcal{H}_l(\Xi)/\mathcal{H}_l^*(\Xi)$ . Another two infinite sets of algebraic equations based on  $M_a^{kj}$  and  $M_b^{kj}$  can be arrived at following analogous procedure as above. Finally these four infinite sets of equations can be rewritten in matrix form as shown in Eq. (26).

## Appendix C. Analytical expressions for the coefficient matrices in Eq. (26)

800

The notations introduced earlier make the expressions for the coefficient matrices of Eq. (26) highly symbolic and simplified and thus easy to be implemented in a computer program.

If the numbers of terms in the series in x and y coordinates are M and N respectively (i.e.,  $(m \in [0, M - 1] \text{ and } n \in [0, N - 1])$ ), all of the four matrices  $A_{W\Phi}^{kj}, A_{WV}^{kj}, A_{M\Phi}^{kj}$  and  $A_{MV}^{kj}$  will be  $(M+N) \times (M+N)$  matrices with the same structure as follows:

$$\boldsymbol{A} = \begin{bmatrix} \boldsymbol{A}(n,n)|_{n=0} & 0 & 0 & |\boldsymbol{A}(n,m)|_{\substack{n=0 \ m=0}} & \cdots & \boldsymbol{A}(n,m)|_{\substack{n=0 \ m=M-1}}}\\ 0 & \ddots & 0 & | & \vdots & \ddots & \vdots \\ 0 & 0 & \boldsymbol{A}(n,n)|_{n=N-1} & \boldsymbol{A}(n,m)|_{n=N-1} \cdots & \boldsymbol{A}(n,m)|_{\substack{n=N-1 \ n=M-1}}}\\ -\bar{\boldsymbol{A}}(\overline{m},\overline{n})|_{\substack{m=0 \ n=0}} & \cdots & \bar{\boldsymbol{A}}(\overline{m},\overline{n})|_{\substack{m=0 \ n=N-1}} & \bar{\boldsymbol{A}}(\overline{m},\overline{m})|_{m=0} & \bar{\boldsymbol{0}} & \bar{\boldsymbol{0}} & \boldsymbol{0} \\ \vdots & \ddots & \vdots & | & 0 & \ddots & 0\\ \boldsymbol{A}(m,n)|_{\substack{m=M-1 \ n=0}} \cdots & \boldsymbol{A}(m,n)|_{\substack{m=M-1 \ n=N-1}} & 0 & 0 & \boldsymbol{A}(m,m)|_{m=M-1} \end{bmatrix}$$
(C.1)

The entries of these four matrices can be expressed in a concise and simplified form as

$$\begin{split} \mathbf{A}_{W\Phi}^{kj}(n,n) &= -(\Sigma_{1}\Upsilon_{1} - \Sigma_{2}\Upsilon_{2})/\Upsilon_{0} & \mathbf{A}_{W\Phi}^{kj}(n,m) = -\Sigma_{5}\Sigma_{7} \\ \mathbf{A}_{W\Phi}^{kj}(m,n) &= -\Sigma_{6}\Sigma_{8} & \mathbf{A}_{W\Phi}^{kj}(m,m) = -(\Sigma_{3}\Upsilon_{3} - \Sigma_{4}\Upsilon_{4})/\Upsilon_{0} \\ \mathbf{A}_{WV}^{kj}(n,n) &= (\Upsilon_{1} - \Upsilon_{2})/\Upsilon_{0} & \mathbf{A}_{WV}^{kj}(n,m) = \Sigma_{7} \\ \mathbf{A}_{WV}^{kj}(m,n) &= \Sigma_{8} & \mathbf{A}_{WV}^{kj}(m,m) = (\Upsilon_{3} - \Upsilon_{4})/\Upsilon_{0} \\ \mathbf{A}_{M\Phi}^{kj}(n,n) &= -(\Sigma_{1}^{2}\Upsilon_{1} - \Sigma_{2}^{2}\Upsilon_{2})/\Upsilon_{0} & \mathbf{A}_{M\Phi}^{kj}(n,m) = -\Sigma_{9}\Sigma_{7} \\ \mathbf{A}_{MV}^{kj}(m,n) &= (\Sigma_{1}\Upsilon_{1} - \Sigma_{2}\Upsilon_{2})/\Upsilon_{0} & \mathbf{A}_{MV}^{kj}(m,m) = -(\Sigma_{3}^{2}\Upsilon_{3} - \Sigma_{4}^{2}\Upsilon_{4})/\Upsilon_{0} \\ \mathbf{A}_{MV}^{kj}(n,n) &= (\Sigma_{1}\Upsilon_{1} - \Sigma_{2}\Upsilon_{2})/\Upsilon_{0} & \mathbf{A}_{MV}^{kj}(n,m) = \Sigma_{6}\Sigma_{7} \\ \mathbf{A}_{MV}^{kj}(m,n) &= \Sigma_{5}\Sigma_{8} & \mathbf{A}_{MV}^{kj}(m,m) = (\Sigma_{3}\Upsilon_{3} - \Sigma_{4}\Upsilon_{4})/\Upsilon_{0} \end{split}$$

where

$$\begin{split} & \Upsilon_{0} = \sqrt{\chi^{2} + 4\kappa} , \qquad \Sigma_{0} = 2(-1)^{m+n} , \\ & \Upsilon_{1} = \mathcal{T}\mathcal{H}_{k}(q_{1jn}a)/q_{1jn} , \quad \Upsilon_{2} = \mathcal{T}\mathcal{H}_{k}(q_{2jn}a)/q_{2jn} , \\ & \Upsilon_{3} = \mathcal{T}\mathcal{H}_{j}(p_{1km}b)/p_{1km} , \quad \Upsilon_{4} = \mathcal{T}\mathcal{H}_{j}(p_{2km}b)/p_{2km} , \\ & \Sigma_{1} = \nu\beta_{jn}^{2} - q_{1jn}^{2} , \qquad \Sigma_{2} = \nu\beta_{jn}^{2} - q_{2jn}^{2} , \\ & \Sigma_{3} = \nu\alpha_{km}^{2} - p_{1km}^{2} , \qquad \Sigma_{4} = \nu\alpha_{km}^{2} - p_{2km}^{2} , \\ & \Sigma_{5} = \nu\alpha_{km}^{2} + \beta_{jn}^{2} , \qquad \Sigma_{6} = \alpha_{km}^{2} + \nu\beta_{jn}^{2} , \\ & \Sigma_{7} = \Sigma_{0}/ \left[ \sqrt{\zeta_{jn}\zeta_{km}ab} \left( p_{1km}^{2} + \beta_{jn}^{2} \right) (p_{2km}^{2} + \beta_{jn}^{2}) \right] , \\ & \Sigma_{8} = \Sigma_{0}/ \left[ \sqrt{\zeta_{jn}\zeta_{km}ab} \left( q_{1jn}^{2} + \alpha_{km}^{2} \right) (q_{2jn}^{2} + \alpha_{km}^{2}) \right] , \\ & \Sigma_{9} = (1 - \nu)^{2}\alpha_{km}^{2}\beta_{jn}^{2} + \nu\kappa + \nu(\alpha_{km}^{2} + \beta_{jn}^{2}) \chi , \end{split}$$

where  $\mathcal{TH}_l(\Xi) = \mathcal{H}_l(\Xi)/\mathcal{H}_l^*(\Xi)$ . It should be highlighted that the above expressions are applicable for the four symmetric/antisymmetric component cases with

- the superscripts kj taking the values '00', '01', '10' and '11', respectively. Moreover, the above analytical expressions have clear physical meanings. For example,  $\chi$  is the rotatory inertia parameter which takes zero when the rotatory inertia is not taken into account. Also,  $\alpha_{km}$ ,  $\beta_{jn}$  are wavenumbers and  $p_{1km}$ ,  $p_{2km}$ ,  $q_{1jn}$ ,  $q_{2jn}$  are frequency-dependent wave parameters. It is clear that  $\Sigma_7 = \Sigma_8$  based on Eq.
- (18d). Therefore,  $A_{WV}^{kj}$  and  $A_{M\Phi}^{kj}$  are symmetric matrices, and  $A_{W\Phi}^{kj} = -A_{MV}^{kj}$ . This is owing to the reciprocal principle and the Fourier series formula (A.2) adopted in the formulation. In addition, the two sub-matrices for each symmetry component case in the diagonal position corresponding to A(n, n) and A(m, m) are diagonal matrices. This is due to the fact that all of the frequency-wavenumber
- dependent DOFs in one direction (for the corresponding displacement or force) are strictly orthogonal to each other. The strict orthogonality of the formulation enable the evaluation at any high values of M and N, which guarantees the unconditionally numerical stability of the current method.

#### Acknowledgements

<sup>820</sup> The authors appreciate the support given by EPSRC, UK through a Grant EP/J007706/1 which made this work possible. The authors are also grateful to Prof. Stanislav Papkov (Sevastopol National Technical University) for many stimulating discussions.

#### References

[1] E. F. F. Chladni, Die Akustik, Breitkopf und Hartel, Leipzig, 1802.

- [2] Lord Rayleigh, The theory of sound. Volume I, Macmillian and Co., London, 1877.
- [3] W. Ritz, Theorie der Transversalschwingungen einer quadratischen Platte mit freien Rändern, Annalen der Physik 333 (4) (1909) 737–786. doi: 10.1002/andp.19093330403.
- 830

850

855

- [4] M. Lévy, Sur l'équilibre élastique d'une plaque rectangulaire, Comptea Rendus 129 (1899) 535–539.
- [5] C. W. Bert, M. Malik, Frequency equations and modes of free vibrations of rectangular plates with various edge conditions, Proceedings of the Institution of Mechanical Engineers, Part C: Journal of Mechanical Engineering Science 208 (1994) 307–319. doi:10.1243/PIME\_PROC\_1994\_ 208\_133\_02.
  - [6] L. V. Kantorovich, V. I. Krylov, Approximate Methods of Higher Analysis, Noordhoff, Groningen, 1958.
- [7] D. J. Gorman, Vibration Analysis of Plates by the Superposition Method, World Scientific, London, 1999.
  - [8] D. J. Gorman, S. D. Yu, A review of the superposition method for computing free vibration eigenvalues of elastic structures, Computers & Structures 104-105 (2012) 27–37. doi:10.1016/j.compstruc.2012.02.018.
- [9] S. Kshirsagar, K. Bhaskar, Accurate and elegant free vibration and buckling studies of orthotropic rectangular plates using untruncated infinite series, Journal of Sound and Vibration 314 (3-5) (2008) 837–850. doi: 10.1016/j.jsv.2008.01.013.
  - [10] V. V. Meleshko, S. O. Papkov, Flexural vibrations of elastic rectangular plate with free edges - from Frigid (1809) and the Ritz (1909) up to now (in Russian), Acoustic Bulletin 12 (4) (2009) 34–51.
    - [11] W. L. Li, X. Zhang, J. Du, Z. Liu, An exact series solution for the transverse vibration of rectangular plates with general elastic boundary supports, Journal of Sound and Vibration 321 (1-2) (2009) 254–269. doi: 10.1016/j.jsv.2008.09.035.
  - [12] H. Khov, W. L. Li, R. F. Gibson, An accurate solution method for the static and dynamic deflections of orthotropic plates with general boundary conditions, Composite Structures 90 (4) (2009) 474–481. doi:10.1016/j. compstruct.2009.04.020.

- <sup>860</sup> [13] A. Y. T. Leung, Dynamic Stiffness and Substructures, Springer London, London, 1993. doi:10.1007/978-1-4471-2026-1.
  - [14] G. B. Warburton, The vibration of rectangular plates, Proceedings of the Institution of Mechanical Engineers 168 (1) (1954) 371–384. doi:10. 1243/PIME\_PROC\_1954\_168\_040\_02.
- [15] A. W. Leissa, The free vibration of rectangular plates, Journal of Sound and Vibration 31 (3) (1973) 257–293. doi:10.1016/S0022-460X(73) 80371-2.
  - [16] R. B. Bhat, Natural frequencies of rectangular plates using characteristic orthogonal polynomials in Rayleigh-Ritz method, Journal of Sound and Vibration 102 (4) (1985) 493–499. doi:10.1016/S0022-460X(85) 80109-7.
  - [17] S. M. Dickinson, A. D. Blasio, On the use of orthogonal polynomials in the Rayleigh-Ritz method for the study of the flexural vibration and buckling of isotropic and orthotropic rectangular plates, Journal of Sound and Vibration 108 (1) (1986) 51–62. doi:10.1016/S0022-460X(86)80310-8.
  - [18] C. S. Kim, P. G. Young, S. M. Dickinson, On the flexural vibration of rectangular plates approached by using simple polynomials in the Rayleigh-Ritz method, Journal of Sound and Vibration 143 (3) (1990) 379–394. doi:10.1016/0022-460X(90)90730-N.
- [19] K. M. Liew, K. Y. Lam, S. T. Chow, Free vibration analysis of rectangular plates using orthogonal plate functions, Computers & Structures 34 (1) (1990) 79–85. doi:10.1016/0045-7949(90)90302-1.
  - [20] K. M. Liew, C. M. Wang, Vibration Analysis of Plates by the pb-2 Rayleigh-Ritz Method: Mixed Boundary Conditions, Reentrant Corners, and Internal Curved Supports, Mechanics of Structures and Machines 20 (3) (1992) 281– 292. doi:10.1080/08905459208905170.
  - [21] K. M. Liew, C. M. Wang, pb-2 Rayleigh Ritz method for general plate analysis, Engineering Structures 15 (1) (1993) 55-60. doi:10.1016/0141-0296(93)90017-X.
- [22] C. W. Lim, K. M. Liew, A pb-2 Ritz formulation for flexural vibration of shallow cylindrical shells of rectangular planform, Journal of Sound and Vibration 173 (3) (1994) 343–375. doi:10.1006/jsvi.1994.1235.

875

- [23] O. Beslin, J. Nicolas, A hierarchical functions set for predicting very high order plate bending modes with any boundary conditions, Journal of Sound and Vibration 202 (5) (1997) 633–655. doi:10.1006/jsvi.1996.0797.
- [24] L. Dozio, On the use of the Trigonometric Ritz method for general vibration analysis of rectangular Kirchhoff plates, Thin-Walled Structures 49 (1) (2011) 129–144. doi:10.1016/j.tws.2010.08.014.
- [25] D. Zhou, Natural frequencies of elastically restrained rectangular plates using a set of static beam functions in the Rayleigh-Ritz method, Computers & Structures 57 (4) (1995) 731–735. doi:10.1016/0045-7949(95) 00066-P.
- Y. K. Cheung, D. Zhou, Vibrations of rectangular plates with elastic intermediate line-supports and edge constraints, Thin-Walled Structures 37 (2000) 305–331. doi:10.1016/S0263-8231(00)00015-X.
- [27] D. Zhou, Vibrations of point-supported rectangular plates with variable thickness using a set of static tapered beam functions, International Journal of Mechanical Sciences 44 (2002) 149–164. doi:10.1016/ S0020-7403(01)00081-9.
- <sup>910</sup> [28] W. L. Li, Vibration analysis of rectangular plates with general elastic boundary supports, Journal of Sound and Vibration 273 (3) (2004) 619–635. doi:10.1016/S0022-460X(03)00562-5.
  - [29] L. E. Monterrubio, S. Ilanko, Proof of convergence for a set of admissible functions for the RayleighRitz analysis of beams and plates and shells of rectangular planform, Computers & Structures 147 (2015) 236–243. doi: 10.1016/j.compstruc.2014.09.008.
  - [30] A. D. Kerr, An extended Kantorovich method for the solution of eigenvalue problems, International Journal of Solids and Structures 5 (1969) 559–572.
     doi:10.1016/0020-7683(69)90028-6.
- [31] R. Jones, B. J. Milne, Application of the extended Kantorovich method to the vibration of clamped rectangular plates, Journal of Sound and Vibration 45 (3) (1976) 309–316. doi:10.1016/0022-460X(76)90390-4.
  - [32] T. Sakata, K. Takahashi, R. B. Bhat, Natural frequencies of orthotropic rectangular plates obtained by iterative reduction of the partial differential equation, Journal of Sound and Vibration 189 (1) (1996) 89–101. doi: 10.1006/jsvi.1996.9999.

895

905

900

925

- [33] C. Rajalingham, R. B. Bhat, G. D. Xistris, Vibration of rectangular plates by reduction of the plate partial differential equation into simultaneous ordinary differential equations, Journal of Sound and Vibration 203 (1) (1997) 169– 180. doi:10.1006/jsvi.1996.0814.
- [34] M. G. Lamé, Leçons sur la théorie mathématique: de l'élasticité des corps solides, Bachelier, Paris, 1852.
- [35] S. Iguchi, Die Eigenschwingungen und Klangfiguren der vierseitig freien rechteckigen Platte, Memoirs of the Faculty of Engineering, Hokkaido Imperial University 6 (5) (1942) 317–385. doi:10.1007/BF00535853.
- [36] S. O. Papkov, J. R. Banerjee, A new method for free vibration and buckling analysis of rectangular orthotropic plates, Journal of Sound and Vibration 339 (2015) 342–358. doi:10.1016/j.jsv.2014.11.007.
- [37] S. O. Papkov, The generalization of Koialovich's asymptotic law on a case of the nongegative infinite matrix (in Russian), Dinamicheskie Sistemy (Simferopol') 1 (29) (2011) 255–267.
- [38] T. Sakata, K. Hosokawa, Vibrations of clamped orthotropic rectangular plates, Journal of Sound and Vibration 125 (3) (1988) 429–439. doi: 10.1016/0022-460X(88)90252-0.
- [39] Y. F. Xing, B. Liu, New exact solutions for free vibrations of rectangular thin plates by symplectic dual method, Acta Mechanica Sinica 25 (2) (2008) 265–270. doi:10.1007/s10409-008-0208-4.
  - [40] Y. F. Xing, B. Liu, New exact solutions for free vibrations of thin orthotropic rectangular plates, Composite Structures 89 (4) (2009) 567–574. doi:10. 1016/j.compstruct.2008.11.010.
  - [41] Y. F. Xing, T. F. Xu, Solution methods of exact solutions for free vibration of rectangular orthotropic thin plates with classical boundary conditions, Composite Structures 104 (2013) 187–195. doi:10.1016/j. compstruct.2013.04.030.
- [42] A. Bahrami, M. N. Bahrami, M. R. Ilkhani, Comments on New exact solutions for free vibrations of thin orthotropic rectangular plates, Composite Structures 107 (2014) 745–746. doi:10.1016/j.compstruct. 2013.09.064.
- [43] C. W. Lim, X. S. Xu, Symplectic Elasticity: Theory and Applications, Applied Mechanics Reviews 63 (2010) 050802. doi:10.1115/1. 4003700.

935

940

- [44] C. W. Lim, C. F. Lü, Y. Xiang, W. Yao, On new symplectic elasticity approach for exact free vibration solutions of rectangular Kirchhoff plates, International Journal of Engineering Science 47 (2009) 131–140. doi: 10.1016/j.ijengsci.2008.08.003.
- [45] C. W. Lim, Symplectic Elasticity Approach for Free Vibration of Rectangular Plates, Advances in Vibration Engineering 9 (2) (2010) 159–163.
- [46] U. Lee, Spectral Element Method in Structural Dynamics, John Wiley & Sons, Singapore, 2009.
- 970 [47] W. H. Wittrick, F. W. Williams, A general algorithm for computing natural frequencies of elastic structures, The Quarterly Journal of Mechanics and Applied Mathematics XXIV (3) (1971) 263–284. doi:10.1093/ qjmam/24.3.263.
- [48] W. H. Wittrick, F. W. Williams, Buckling and vibration of anisotropic or isotropic plate assemblies under combined loadings, International Journal of Mechanical Sciences 16 (4) (1974) 209–239. doi:10.1016/0020-7403(74)90069-1.
  - [49] M. Boscolo, J. R. Banerjee, Dynamic stiffness elements and their applications for plates using first order shear deformation theory, Computers & Structures 89 (3-4) (2011) 395–410. doi:10.1016/j.compstruc. 2010.11.005.
  - [50] M. Boscolo, J. R. Banerjee, Dynamic stiffness formulation for composite Mindlin plates for exact modal analysis of structures. Part I: Theory, Computers & Structures 96-97 (2012) 61–73. doi:10.1016/j. compstruc.2012.01.002.
  - [51] M. Boscolo, J. R. Banerjee, Dynamic stiffness formulation for composite Mindlin plates for exact modal analysis of structures. Part II: Results and applications, Computers & Structures 96-97 (2012) 74-83. doi: 10.1016/j.compstruc.2012.01.003.
- 990 [52] F. A. Fazzolari, M. Boscolo, J. R. Banerjee, An exact dynamic stiffness element using a higher order shear deformation theory for free vibration analysis of composite plate assemblies, Composite Structures 96 (2013) 262–278. doi:10.1016/j.compstruct.2012.08.033.
- [53] M. Boscolo, J. R. Banerjee, Layer-wise dynamic stiffness solution for free vibration analysis of laminated composite plates, Journal of Sound and Vibration 333 (1) (2014) 200–227. doi:10.1016/j.jsv.2013.08.031.

980

- [54] A. T. Patera, A spectral element method for fluid dynamics: laminar flow in a channel expansion, Journal of Computational Physics 54 (1984) 468–488.
   doi:10.1016/0021-9991(84)90128-1.
- [55] W. Ostachowicz, P. Kudela, M. Krawczuk, A. Zak, Guided Waves in Structures for SHM: The Time - Domain Spectral Element Method, Wiley, New Delhi, 2012.
- [56] J. N. Reddy, Mechanics of laminated composite plates and shells Theory and analysis, 2nd Edition, CRC Press, 2003.
- [57] W. X. Zhong, Duality System in Applied Mechanics and Optimal Control, Kluwer Academic Publishers, London, 2004.
- [58] W. P. Howson, F. W. Williams, Natural frequencies of frames with axially loaded Timoshenko Members, Journal of Sound and Vibration 26 (4) (1973) 503–515. doi:10.1016/S0022-460X(73)80216-0.
- [59] J. R. Banerjee, F. W. Williams, Clamped-clamped natural frequencies of a bending-torsion coupled beam, Journal of Sound and Vibration 176 (3) (1994) 301–306. doi:10.1006/jsvi.1994.1378.
- [60] G. H. Hardy, Ramanujan: Twelve Lectures on Subjects Suggested by His Life and Work, 3rd Edition, AMS Chelsea Publishing, New York, 1999.
- [61] C. P. Filipich, M. B. Rosales, Arbitrary precision frequencies of a free rectangular thin plate, Journal of Sound and Vibration 230 (3) (2000) 521–539. doi:10.1006/jsvi.1999.2629.
- [62] Y. Mochida, The boundedness of Gormans Superposition method for free vibration analysis of plates, Computers & Structures 104-105 (2012) 38–43. doi:10.1016/j.compstruc.2012.03.009.
- [63] M. Malik, C. W. Bert, Three-dimensional elasticity solutions for free vibrations of rectangular plates by the differential quadrature method, International Journal of Solids and Structures 35 (3-4) (1998) 299–318. doi: 10.1016/S0020-7683(97)00073-5.
- [64] A. W. Leissa, Y. Narita, Vibrations of completely free shallow shells of rectangular planform, Journal of Sound and Vibration 96 (2) (1984) 207–218. doi:10.1016/0022-460X(84)90579-0.
- [65] D. J. Gorman, Free vibration analysis of the completely free rectangular plate by the method of superposition, Journal of Sound and Vibration 57 (3) (1978) 437–447. doi:10.1006/jsvi.2000.3151.

1005

1010

1015

1020

1025

- [66] M. B. Rosales, C. P. Filipich, Vibration of orthotropic plates: discussion on the completeness of the solutions used in direct methods, Journal of Sound and Vibration 261 (4) (2003) 751–757. doi:10.1016/S0022-460X(02)01174-4.
- [67] C. H. W. Ng, Y. B. Zhao, G. W. Wei, Comparison of discrete singular convolution and generalized differential quadrature for the vibration analysis of rectangular plates, Computer Methods in Applied Mechanics and Engineering 193 (23-26) (2004) 2483–2506. doi:10.1016/j.cma.2004.01. 013.

1065

1035

- [68] C. Rajalingham, R. B. Bhat, G. D. Xistris, Vibration of rectangular plates using plate characteristic functions as shape functions in the RayleighRitz method, Journal of Sound and Vibration 193 (2) (1996) 497–509. doi: 10.1006/jsvi.1996.0298.
- <sup>1045</sup> [69] A. W. Leissa, Vibration of plates, Tech. rep., Ohio State University, Ohio (1969).
  - [70] D. J. Gorman, Free vibration analysis of cantilever plates by the method of superposition, Journal of Sound and Vibration 49 (4) (1976) 453–467.
     doi:10.1016/0022-460X(76)90828-2.
- <sup>1050</sup> [71] R. Courant, D. Hilbert, Methods of Mathematical Physics. Volume I, Interscience, Heidelberg, 1953.
  - [72] D. Zhou, Natural frequencies of rectangular plates using a set of static beam functions in Rayleigh-Ritz method, Journal of Sound and Vibration 189 (1996) 81-87. doi:10.1006/jsvi.1996.0006.
- [73] S. Hurlebaus, L. Gaul, J. T. S. Wang, An exact series solution for calculating the eigenfrequencies of orthotropic plates with completely free boundary, Journal of Sound and Vibration 244 (5) (2001) 747–759. doi:10.1006/jsvi.2000.3541.
- [74] X. Liu, J. R. Banerjee, An exact spectral-dynamic stiffness method for free flexural vibration analysis of orthotropic composite plate assemblies Part I: Theory, Composite Structures 132 (2015) 1274–1287. doi:10.1016/j.compstruct.2015.07.020.
  - [75] X. Liu, J. R. Banerjee, An exact spectral-dynamic stiffness method for free flexural vibration analysis of orthotropic composite plate assemblies - Part II: Applications, Composite Structures (132) (2015) 1288–1302. doi:10.

1016/j.compstruct.2015.07.022.

[76] X. Liu, H. I. Kassem, J. R. Banerjee, Spectral dynamic stiffness formulation for exact modal analysis of composite plate-like structures with non-uniform elastic supports, coupling constraints and mass attachments (under review), Composite Structures.

- [77] J. P. Boyd, Chebyshev and Fourier Spectral Methods, 2nd Edition, Dover Publications, New, 2001.
- [78] R. N. Bracewell, The Fourier Transform and Its Applications, 2nd Edition, McGraw-Hill Book Company, London, 1978.

# Free vibration analysis for plates with arbitrary boundary conditions using a novel spectral-dynamic stiffness method

X. Liu\*, J.R. Banerjee

School of Mathematics, Computer Science & Engineering, City University London, London ECIV 0HB, UK

### Abstract

An exact method for free vibration analysis of plates with arbitrary boundary conditions is presented. This is achieved by integrating the spectral method into the classical dynamic stiffness method. The formulation satisfies the governing differential equation exactly and any arbitrary boundary conditions are satisfied in a series sense. The Wittrick-Williams algorithm is enhanced with several elegant techniques to obtain solutions. The exactness and computational efficiency of the method are demonstrated by comparing results obtained from other methods. Finally, mathematical and physical insights are gained and significant conclusions are drawn for various analytical methods for free vibration analysis of plates.

*Keywords:* spectral-dynamic stiffness method, free vibration of plates, arbitrary boundary conditions, Wittrick-Williams algorithm, analytical methods

# 1. Introduction

The free vibration of rectangular plates is a historical problem [1] for over two centuries which has given birth to many fundamental methods like the Rayleigh [2] and the Ritz [3] methods. This problem has also been a standard benchmark <sup>5</sup> for many other analytical and numerical methods. However, the exact solutions for the problem are available only for Navier or Levy-type plates where at least one pair of opposite edges must be simply [4] and/or guided [5] supported. For more general boundary conditions, one needs to resort to approximate methods leading to approximate results.

Preprint submitted to Computers & Structures

<sup>\*</sup>Corresponding author *Email address:* xiangliu06@gmail.com(X.Liu)

<sup>10</sup> The purpose of this paper is to develop a novel spectral-dynamic stiffness method (S-DSM) for free vibration analysis of plates with arbitrary boundary conditions to arrive at the exact solution. The superiority of the S-DSM also enables a comparative discussion on a wide range of analytical methods for free vibration analysis of plates.

Before embarking on the proposed method, some of the widely used typical analytical methods are reviewed first. These can be classified into two categories: weak-form based methods and strong-form based methods. The weak-form based methods have been frequently used, including for example, Rayleigh [2], Ritz [3] and Kantorovich [6] methods. In these methods, the governing differential equation (GDE) and sometimes boundary conditions (BC) are satisfied in a variational sense. On the other hand, strong-form based methods obtain solutions satisfying both the GDE and BC in a strong manner, e.g., superposition method [7–9], generalised Koialovich's limitant theory based on superposition method [10], Fourier series based analytical method [11, 12] and dynamic stiffness method [13].
<sup>25</sup> Clearly, the proposed S-DSM belongs to the latter category.

The Rayleigh [2] and the Ritz [3] methods have been extensively used in the free vibration analysis of plates due to their flexibility and conceptual simplicity. These types of methods assume a superposition (linear combination) of admissible (or named as basis/trial/shape) functions. The geometric boundary conditions are satisfied by the chosen admissible functions or by using the penalty method.

- <sup>30</sup> are satisfied by the chosen admissible functions or by using the penalty method. Then the unknown coefficients of the admissible functions are to be determined by minimising the energy functional of the system. The admissible functions including for example, beam characteristic functions [14, 15], boundary characteristic orthogonal polynomials [16–18], orthogonal plate functions (sometimes
- called pb 2 polynomials) [19–22] and many others. However, the above methods may become numerically unstable when the admissible functions are evaluated at higher orders [23] creating ill-conditioned mass and stiffness matrices. To cope with this problem, Beslin and Nicolas [23] proposed a set of hierarchical trigonometric functions which was applied by Dozio [24] for free vibration anal-
- 40 ysis of rectangular plates with various boundary condition. Also, the combination of trigonometric function and lower-order polynomials [25–29] have been used to avoid the aforementioned numerical problem. However, it appears that these methods have comparatively slow convergence rate and the analysis is only limited to low to medium frequency ranges. The Kantorovich method [6] together
- <sup>45</sup> with its derivatives [30–33] belong to another type of weak-form based methods. This type of methods approximate the deformation as the product of an unknown function in one spatial variable and an assumed function of both variables. In this way the original partial differential equation (PDE) is reduced into an ordinary differential equation (ODE) in the unknown function. The Kantorovich method
- <sup>50</sup> [6] was extended by Kerr [30] by considering the original Kantorovich method to

be just the first step in the iterative process. The extended method was applied by Jones and Milne [31] and Sakata *et al.* [32] for free vibration analysis of rectangular plates. Then the extended version was further modified [33] by replacing the iterative process with two simultaneous ODEs which can be solved analytically. The authors of Ref. [33] emphasised that the method is simpler than their con-

temporary methods such as the Ritz method. However, the results of all versions of Kantorovich method always have discrepancy with accurate solutions. This is due to the nature of the method which will be explained later.

It should be recognised that even though different strong-form based methods have different procedures, they are all somehow based on superposition method which was pioneered by Lamé [34] and then used by Iguchi [35] to discuss free vibration of a completely free plate. Gorman [7, 8] developed an accurate and systematic superposition method for plates to perform modal analysis of plates with different boundary conditions. The method essentially decomposes classical boundary conditions into a set of cases whose analytical solutions are available

- in series form. Kshirsagar and Bhaskar [9] extended the superposition method by using the so-called untruncated infinite series (although the method did use truncated moment series for non-Levy cases) to obtain highly accurate results. However, their formulation seems to be inapplicable to the cases with two adjacent free
- <sup>70</sup> edges. Meleshko and Papkov [10] and Papkov and Banerjee [36] enhanced the superposition method by taking advantage of the regularity of the ensuing infinite algebraic system. By using the generalised Koialovich's limitant theory [37], the upper and lower bounds of the eigenvalues were predicted in [10, 36]. Nevertheless, the formulations given in Refs. [10] and [36] are quite complex even for the
- <sup>75</sup> most specific cases in which all of the plate edges are free [10] or clamped [36]. Sakata and Hosokawa [38] used an iteration method with superposition of double trigonometric series satisfying part of the BC and then GDE, while the rest of the BC led to a linear algebraic equation to obtain very accurate results. The method appears to have been reported only for fully clamped plates but with very slow
   convergence rate. Xing and his coauthors [39–41] proposed a novel separation
- convergence rate. Ang and ms coautions [35–41] proposed a novel separation of variables method for free vibration analysis of rectangular plates with classical boundary conditions. Unfortunately it was later pointed out by Bahrami *et al.*[42] that this method does not give exact solutions for non-Levy type plates. Lim *et al.* used a symplectic elasticity method [43] for exact free vibration of Levy-
- type rectangular plates [44]. However, if this method is applied to non-Levy-type plates [45], inaccuracy many occur due to similar reason that arises from other methods [39–41]. This will be explained later in Section 6. Evidently, in the above mentioned superposition or related methods, different BC require different formulations. Li and his coauthors [11, 12] proposed a Fourier-series based between the section of the
- <sup>90</sup> analytical method for plates with general boundary supports. In this method, by using a fictitious Fourier cosine series to satisfy the elastic BC and the GDE, the

final eigenvalue system is expressed by separate stiffness and mass matrices. This method uses a complete set of series to deal with plates having elastic boundary conditions. However, there is no guarantee that none of the natural frequencies will be missed in the method. The method is likely to become computationally expensive, numerically unstable and almost impossible to apply to obtain highly accurate results, particularly in the higher frequency range.

95

The dynamic stiffness method (DSM) [13], or sometimes called the spectral element method (SEM) [46] is another type of strong-form based elegant method which provides exact solutions for Levy-type plates and plate assemblies. The 100 DSM is highly computationally efficient and accurate because the dynamic stiffness formulation is based on exact shape function, which has much lower degrees of freedom than that of the FEM. In addition, the application of the Wittrick-Williams algorithm [47] enables one to compute any required natural frequencies at any desired accuracy. In the past decades, numerous exact dynamic stiffness 105 theories have been developed for a wide range of one-dimensional (1D) elements such as rods and beams. For two dimensional elements like plates, the DSM has been developed by using different plate theories [48-53]. Nevertheless, all of these investigations were restricted to cases where at least a pair of opposite edges of the plate are simply supported to enable a Levy solution. This imposed severe 110 limitation to prevent the DSM application for the general case.

The main difficulty encountered in the DS formulation for a 2D plate with arbitrary boundary conditions lies in obtaining the dynamic shape functions. This set of shape functions should capture all possible deformation governed by the GDE,

and also it must be capable of providing accurate representation for arbitrarily prescribed boundary conditions on the plate edges. These arbitrary continuous functions within a 2D domain can not be easily expressed analytically in a simple form because of their arbitrariness. This difficulty is addressed in this paper by using the spectral method (the letter S is justifiably used in the name S-DSM.)
The general idea of spectral method is to represent an arbitrary function by an infinite series of functions (Fourier). In other words, the Fourier series is used to facilitate the choice of any desired freedom to cope with the arbitrariness of plate motion subjected to arbitrary boundary conditions. Mathematically, it provides

- a robust formulation to reduce the differential order of the governing differential equation (GDE) by introducing the corresponding parameters like the frequency and the wavenumbers. Physically, the concept of 'spectral' has built a bridge between the wave propagation and structural vibration, which helps understand the physics behind the vibration problem. Throughout this paper the term 'spectral' is applied in both time and spatial domains. The spectral (Fourier Transform, short
- <sup>130</sup> for FT) of the time coordinate is referred as 'frequency' whilst the spectral (FT) the spatial coordinates is defined as 'wavenumber'. It should be emphasised that the spectral in the current S-DSM is somehow different from the spectral element

method (SEM) used by Patera etc [54, 55] and Lee [46]. In [54, 55], 'spectral' of SEM is used only for spatial coordinates and the 'spectral' in the latter [46] is only applied for time coordinate.

135

The current paper is organised as follows. In Section 2, the exact general solution is derived using the spectral method, which is then partitioned into four components with different symmetric or antisymmetric properties. In Section 3.1, the corresponding DS matrices for these four component cases are derived through a mixed-variable formulation procedure. Subsequently in Section 3.2, these DS 140 component matrices are assembled to form the DS matrix for the entire plate. To this end, any prescribed boundary conditions can be transformed to Fourier series whose coefficients are related by the DS matrix. As the solution technique, the Wittrick-Williams algorithm is enhanced by a couple of novel techniques to resolve the sign count problem of a fully clamped plate, see Section 4. In Section 5, exact natural frequencies are computed using the current S-DSM for plates with different boundary conditions which are validated and compared with existing methods. Numerical simulations reveal that the current S-DSM is remarkably efficient and yet it gives exact results. Comprehensive comparisons using a wide range of different methods made it possible to draw some general conclusions on 150 various analytical methods for free vibration analysis of plates, which are included in Section 6. The presentation is completed with conclusions in Section 7.

2. Governing differential equation and general solution

A rectangular Kirchhoff plate of dimension  $2a \times 2b$  undergoing transverse free vibration is shown in Fig. 1. Based on the customary harmonic oscillation




Figure 1: Coordinate system and notations for displacements and forces for a thin plate.

assumption, the transverse displacement W(x, y) is described by the frequency-

dependent GDE as [56]:

$$\frac{\partial^4 W}{\partial x^4} + 2\frac{\partial^4 W}{\partial x^2 \partial y^2} + \frac{\partial^4 W}{\partial y^4} + \chi \left(\frac{\partial^2 W}{\partial x^2} + \frac{\partial^2 W}{\partial y^2}\right) - kW = 0, \qquad (1)$$

where

$$\kappa = \frac{\rho h \omega^2}{D}, \quad \chi = \frac{\rho h^3 \omega^2}{12D}, \quad D = \frac{E h^3}{12(1-\nu^2)}.$$
(2)

In Eq. (1) above,  $\omega$  is the circular frequency, hence both  $\kappa$  and  $\chi$  are frequency dependent parameters:  $\kappa$  is inertia related while  $\chi$  is rotatory inertia related. D is the bending rigidity of the plate, E is the Young's modulus of material,  $\nu$  is the Poisson ratio, h and  $\rho$  are respectively the thickness and mass density of the plate. The natural boundary conditions on the four plate edges can be expressed through Hamilton's principle [56] as

$$\delta W: V_x \quad \text{and} \quad \delta \phi_x: M_x \quad \text{along} \quad x = \pm a \,,$$
 (3a)

$$\delta W: V_y \quad \text{and} \quad \delta \phi_y: M_y \qquad \text{along} \qquad y = \pm b.$$
 (3b)

Here,  $\phi_x$  and  $\phi_y$  are the rotation of the transverse normals on the boundary about y and x axes respectively,  $M_x$ ,  $M_y$  are bending moments and  $V_x$ ,  $V_y$  are effective shear forces on the corresponding boundaries. Following the sign conventions illustrated in Fig. 1, one can write

$$\phi_x = -\frac{\partial W}{\partial x}; \phi_y = -\frac{\partial W}{\partial y}; \tag{4a}$$

$$M_x = -D\left(\frac{\partial^2 W}{\partial x^2} + \nu \frac{\partial^2 W}{\partial y^2}\right); M_y = -D\left(\frac{\partial^2 W}{\partial y^2} + \nu \frac{\partial^3 W}{\partial x^2}\right);$$
(4b)

$$V_x = -D\left(\frac{\partial^3 W}{\partial x^3} + \Gamma^* \frac{\partial^3 W}{\partial x \partial y^2} + \chi \frac{\partial W}{\partial x}\right); V_y = -D\left(\frac{\partial^3 W}{\partial y^3} + \Gamma^* \frac{\partial^3 W}{\partial y \partial x^2} + \chi \frac{\partial W}{\partial y}\right); \quad (4c)$$

where  $\Gamma^* = 2 - \nu$ .

It should be mentioned that the general solution of a plate equation with arbitrary boundary conditions is much more difficult to obtain than that for a beam or a Levy-type plate. This will be evident when looking at the characteristic equation. The general solution of Eq. (1) can be sought by using the method of separation of variables

$$W(x,y) = X(x)Y(y) = Ce^{qx+py},$$
(5)

where C is an arbitrary constant, q and p are wave parameters in the x and y directions respectively. Substituting Eq. (5) into Eq. (1) leads to the following characteristic equation

$$q^{4} + 2q^{2}p^{2} + p^{4} + \chi(q^{2} + p^{2}) - \kappa = 0, \qquad (6)$$

- which gives the dispersion (spectrum) relation by relating the frequency  $\omega$  (in the form of  $\kappa$  and  $\chi$ ) with the wave parameters q and p. There is an interesting parallel with the DSM formulation for one-dimensional (1D) elements such as a beam. For a beam, there is only one wave parameter in the characteristic equation. Therefore, the roots of the characteristic equation for beam problems will have
- only one wave parameter which can be expressed analytically in terms of the frequency. However, for a two dimensional (2D) element like plate, there will be two wave parameters in the characteristic equation as in Eq. (6). Thus, any combination of the wave parameters q, p and frequency ω (in terms of κ and χ) satisfying Eq. (6) represents a solution to the governing equation (1). So there are infinite number of possibilities of such combinations. This is a formidable problem. (For Levy-type plate theories [48, 49, 53], this is simple because one of the wave parameters, which corresponds to the direction where opposite edges are simply supported, can be assumed to be fixed. The roots of the other wave parameter can be expressed in an analytical form just like that of a 1D element.)

As mentioned in the introduction, the difficulty for the plate problems for the general case can be resolved by incorporating the idea of spectral method in terms of discrete Fourier transform. Essentially, the general solution is composed of two infinite series, in each of which the solution in one directions (either X(x) or Y(y)) in Eq. (5) can be expressed by the modified Fourier basis function of Eq. (A.1), see Appendix A

$$X(x) = \sum_{\substack{m \in \mathbb{N} \\ k \in \{0,1\}}} \tilde{C}_{km} \mathcal{T}_k(\alpha_{km} x), \quad Y(y) = \sum_{\substack{n \in \mathbb{N} \\ j \in \{0,1\}}} \tilde{C}_{jn} \mathcal{T}_j(\beta_{jn} y), \tag{7}$$

where  $\tilde{C}_{km}$  and  $\tilde{C}_{jn}$  are unknowns,  $\mathbb{N} = \{0, 1, 2, 3, \cdots\}$  is the non-negative integer set, and  $\mathcal{T}_k$  and  $\mathcal{T}_j$  are trigonometric functions forming a complete orthogonal set defined in Eq. (A.1) with the wavenumbers  $\alpha_{km}$  and  $\beta_{jn}$  taking the carefully chosen forms as shown below

$$\alpha_{km} = \begin{cases} \frac{m\pi}{a} & k = 0\\ (m + \frac{1}{2})\frac{\pi}{a} & k = 1 \end{cases}, \quad \beta_{jn} = \begin{cases} \frac{n\pi}{b} & j = 0\\ (n + \frac{1}{2})\frac{\pi}{b} & j = 1 \end{cases}.$$
 (8)

The above formulation in Eqs. (7) and (8) is the first key step taken in the current S-DSM. Any arbitrary 1D function X(x) or Y(y) with arbitrary boundary conditions at its end ( $x = \pm a$  or  $y = \pm b$ ) is represented by the above complete orthogonal Fourier series with an infinite set of discrete wavenumbers. The series can be further partitioned into two parts, namely, symmetric and antisymmetric components. Then for each wavenumber in one direction, one can solve the solution analytically in the other direction. To this end, summing up the above two infinite series generated from Eq. (7) and based on Euler's formula, the general solution of the GDE of Eq. (1) can be expressed as

$$W(x,y) = \sum_{\substack{m \in \mathbb{N} \\ k \in \{0,1\}}} \mathcal{T}_{k}(\alpha_{km}x) \Big[ \tilde{A}_{km1} \cosh(p_{1km}y) + \tilde{A}_{km2} \cosh(p_{2km}y) \\ + \tilde{A}_{km3} \sinh(p_{1km}y) + \tilde{A}_{km4} \sinh(p_{2km}y) \Big] + \sum_{\substack{n \in \mathbb{N} \\ j = \{0,1\}}} \mathcal{T}_{j}(\beta_{jn}y) \Big[ \tilde{B}_{jn1} \cosh(q_{1jn}x) \\ + \tilde{B}_{jn2} \cosh(q_{2jn}x) + \tilde{B}_{jn3} \sinh(q_{1jn}x) + \tilde{B}_{jn4} \sinh(q_{2jn}x) \Big], \quad (9)$$

in which  $\tilde{A}_{km1} \sim \tilde{A}_{km4}$  and  $\tilde{B}_{jn1} \sim \tilde{B}_{jn4}$  are unknowns. The above wave parameters  $p_{1km}, p_{2km}$  and  $q_{1jn}, p_{2km}$  are obtained by substituting  $q_{km} = i\alpha_{km}$  and  $p_{jn} = i\beta_{jn}$  into the characteristic Eq. (6) to give

either 
$$p_{1km} = \sqrt{\alpha_{km}^2 - \frac{\chi}{2} - \sqrt{\frac{\chi^2}{4} + \kappa}}, \quad p_{2km} = \sqrt{\alpha_{km}^2 - \frac{\chi}{2} + \sqrt{\frac{\chi^2}{4} + \kappa}}, \quad (10a)$$

or 
$$q_{1jn} = \sqrt{\beta_{jn}^2 - \frac{\chi}{2} - \sqrt{\frac{\chi^4}{2}} + \kappa}, \quad q_{2jn} = \sqrt{\beta_{jn}^2 - \frac{\chi}{2} + \sqrt{\frac{\chi^4}{2}} + \kappa}.$$
 (10b)

It should be noted that the general solution of Eq. (9) forms a complete set satisfying the GDE of Eq. (1). This is one of the most important techniques used to make the current method converge to the exact results with a very fast convergence rate with respect to the number of terms used in the series. The discussion of this particular aspect will be made in detail in Section 6 when comparison will be made with the series used in a wide range of other analytical methods. By considering the symmetry/antisymmetry of the hyperbolic and trigonometric functions, the general solution of Eq. (9) can be partitioned into a sum of four solution components  $W^{kj}(x, y)$  as

$$W(x,y) = \sum_{k,j \in \{0,1\}} W^{kj}(x,y) = W^{00} + W^{01} + W^{10} + W^{11}, \qquad (11)$$

where all of the four components of solution take the following concise form:

$$W^{kj} = \sum_{m \in \mathbb{N}} \left[ A_{1km} \mathcal{H}_j(p_{1km}y) + A_{2km} \mathcal{H}_j(p_{2km}y) \right] \mathcal{T}_k(\alpha_{km}x)$$
$$+ \sum_{n \in \mathbb{N}} \left[ B_{1jn} \mathcal{H}_k(q_{1jn}x) + B_{2jn} \mathcal{H}_k(q_{2jn}x) \right] \mathcal{T}_j(\beta_{jn}y) . \quad (12)$$

In Eqs. (11) and (12), indices k and j denote respectively the symmetry relating to x and y axes. For example, k taking '0' or '1' denotes an even or odd function in

x respectively. In Eq. (12),  $A_{1km}$ ,  $A_{2km}$ ,  $B_{1jn}$  and  $B_{2jn}$  are unknown coefficients to be eliminated,  $\mathcal{T}$  is trigonometric functions defined in Eq. (A.1) of Appendix A and  $\mathcal{H}$  stands for hyperbolic functions defined as follows:

$$\mathcal{H}_{l}(\Gamma\xi) = \begin{cases} \cosh(\Gamma\xi) , & l = 0\\ \sinh(\Gamma\xi) , & l = 1 \end{cases}$$
(13)

with

either 
$$\xi = x$$
,  $l = k$ ,  $\Gamma = p_{1km}$  or  $p_{2km}$  (14a)

or 
$$\xi = y, \ l = j, \ \Gamma = q_{1jn} \text{ or } q_{2jn}.$$
 (14b)

Before proceeding with further development, some of the differential properties of the hyperbolic  $\mathcal{H}$  and trigonometric  $\mathcal{T}$  functions are to be made use of. By introducing the notation

$$\mathcal{H}_{l}^{*}(\Gamma\xi) = \frac{\mathrm{d}\mathcal{H}_{l}(\Gamma\xi)}{\Gamma\mathrm{d}\xi},\qquad(15)$$

one has

$$\frac{\mathrm{d}^{i}\mathcal{H}_{l}(\Gamma\xi)}{\mathrm{d}\xi^{i}} = \begin{cases} \Gamma^{i}\mathcal{H}_{l}(\Gamma\xi) & i \text{ is even} \\ \Gamma^{i-1}\mathcal{H}_{l}^{*}(\Gamma\xi) & i \text{ is odd} \end{cases}$$
(16)

and

$$\frac{\mathrm{d}^{i}\mathcal{T}_{l}(\gamma_{ls}L)}{\mathrm{d}\xi^{i}} = \begin{cases} (-1)^{s+i/2}\gamma_{ls}^{i} & i \text{ is even} \\ 0 & i \text{ is odd} \end{cases}$$
(17)

according to the wavenumbers defined in Eq. (8). Also, an inspection on Eq. (10) suggests the following relationships to be valid

$$p_{1km}^2 + p_{2km}^2 = 2\alpha_{km}^2 - \chi, \qquad q_{1jn}^2 + q_{2jn}^2 = 2\beta_{jn}^2 - \chi, \qquad (18a)$$

$$p_{2km}^2 - p_{1km}^2 = \sqrt{\chi^2 + 4\kappa}, \qquad q_{2jn}^2 - q_{1jn}^2 = \sqrt{\chi^2 + 4\kappa}, \qquad (18b)$$

$$p_{1km}^{2}p_{2km}^{2} = \alpha_{km}^{2}(\alpha_{km}^{2} - \chi) - \kappa, \quad q_{1jn}^{2}q_{2jn}^{2} = \beta_{jn}^{2}(\beta_{jn}^{2} - \chi) - \kappa, \quad (18c)$$

$$(p_{1km}^{2} + \beta_{in}^{2})(p_{2km}^{2} + \beta_{in}^{2}) = (q_{1in}^{2} + \alpha_{km}^{2})(q_{2in}^{2} + \alpha_{km}^{2}). \quad (18d)$$

$$(p_{\bar{1}km} + \beta_{\bar{j}n})(p_{\bar{2}km} + \beta_{\bar{j}n}) = (q_{\bar{1}jn} + \alpha_{\bar{k}m})(q_{\bar{2}jn} + \alpha_{\bar{k}m}).$$

<sup>170</sup> The above expressions will be used later.

#### 3. Development of the dynamic stiffness matrix

The general solution obtained previously will serve as the frequency-dependent dynamic shape functions to develop the dynamic stiffness (DS) matrix in this section. In this method, the general solution W(x, y) of Eq. (11) has been partitioned into four components  $W^{kj}$  in Eq. (12). In this section, advantage of the above partitioning is taken by first developing the DS component matrix  $K^{kj}$  based on the expressions of Eq. (12). These  $K^{kj}$  matrices are then assembled to form the overall K for the entire plate. The final DS matrix  $K_f$  is obtained by applying the prescribed boundary conditions onto the DS matrix K, see Section 3.2.

# 180 3.1. Development of the DS component matrix $m{K}^{kj}$

185

The formulation of the DS component matrices  $K^{kj}$  is achieved by substituting the general solution component of Eq. (12) into the corresponding boundary conditions and eliminating the unknown coefficients. Note that the following derivation procedure is general so that it is valid for all of the four kj symmetric/antisymmetric component cases.

For the sake of brevity, the displacement and force boundary conditions on the plate edges can be written in vector form as

$$\begin{bmatrix} W_a^{kj} \\ W_b^{kj} \\ \phi_a^{kj} \\ \phi_b^{kj} \end{bmatrix}, \begin{bmatrix} V_a^{kj} \\ V_b^{kj} \\ M_a^{kj} \\ M_b^{kj} \end{bmatrix}.$$
(19)

The entries in the above vectors  $(W_a^{kj}, V_a^{kj} \text{ etc})$  can be expressed either by substituting the solution components of Eq. (12) into the natural boundary conditions of Eq. (3) or by expressing them using the modified Fourier series of Eq. (A.2). Thus,

$$\begin{bmatrix} W_{a}^{kj} \\ W_{b}^{kj} \\ \phi_{a}^{kj} \\ \phi_{b}^{kj} \\ \phi_{b}^{kj} \end{bmatrix} = \begin{bmatrix} W^{kj}|_{x=a} \\ W^{kj}|_{y=b} \\ -\frac{\partial W^{kj}}{\partial x}|_{x=a} \\ -\frac{\partial W^{kj}}{\partial y}|_{y=b} \end{bmatrix} = \begin{bmatrix} \sum_{n\in\mathbb{N}} W_{ajn} \frac{\mathcal{T}_{j}(\beta_{jn}y)}{\sqrt{\zeta_{jn}b}} \\ \sum_{n\in\mathbb{N}} W_{bkm} \frac{\mathcal{T}_{k}(\alpha_{km}x)}{\sqrt{\zeta_{km}a}} \\ \sum_{n\in\mathbb{N}} \phi_{ajn} \frac{\mathcal{T}_{j}(\beta_{jn}y)}{\sqrt{\zeta_{jn}b}} \\ \sum_{m\in\mathbb{N}} \phi_{bkm} \frac{\mathcal{T}_{k}(\alpha_{km}x)}{\sqrt{\zeta_{km}a}} \end{bmatrix},$$
(20a)  
$$\begin{bmatrix} V_{a}^{kj} \\ V_{b}^{kj} \\ W_{b}^{kj} \\ W_{b}^{kj} \\ M_{a}^{kj} \\ M_{b}^{kj} \end{bmatrix} = D \begin{bmatrix} -\left(\frac{\partial^{3}}{\partial x^{3}} + \Gamma^{*}\frac{\partial^{3}}{\partial x\partial y^{2}} + \chi\frac{\partial}{\partial x}\right) W^{kj}|_{x=a} \\ -\left(\frac{\partial^{2}}{\partial x^{2}} + \nu\frac{\partial}{\partial y^{2}}\right) W^{kj}|_{x=a} \\ -\left(\frac{\partial^{2}}{\partial y^{2}} + \nu\frac{\partial^{2}}{\partial x^{2}}\right) W^{kj}|_{y=b} \end{bmatrix} = D \begin{bmatrix} \sum_{n\in\mathbb{N}} V_{ajn} \frac{\mathcal{T}_{j}(\beta_{jn}y)}{\sqrt{\zeta_{jn}b}} \\ \sum_{n\in\mathbb{N}} V_{bkm} \frac{\mathcal{T}_{k}(\alpha_{km}x)}{\sqrt{\zeta_{km}a}} \\ \sum_{n\in\mathbb{N}} M_{ajn} \frac{\mathcal{T}_{j}(\beta_{jn}y)}{\sqrt{\zeta_{jn}b}} \\ \sum_{n\in\mathbb{N}} M_{bkm} \frac{\mathcal{T}_{k}(\alpha_{km}x)}{\sqrt{\zeta_{km}a}} \end{bmatrix},$$
(20b)

The Fourier coefficients of the boundary conditions (e.g.  $W_{ajn}$  and  $V_{bkm}$  in Eq. (20) were obtained from the modified Fourier series of Eq. (A.2) to give

$$W_{ajn} = \int_{-b}^{b} W_a^{kj} \frac{\mathcal{T}_j(\beta_{jn}y)}{\sqrt{\zeta_{jn}b}} \mathrm{d}y \,, \, V_{bkm} = \int_{-a}^{a} \frac{V_b^{kj}}{D} \frac{\mathcal{T}_k(\alpha_{km}x)}{\sqrt{\zeta_{km}a}} \mathrm{d}x \,.$$
(21)

The  $\sqrt{\zeta_{jn}b}$  and  $\sqrt{\zeta_{km}a}$  appearing in Eqs. (20) and (21) provide the symmetry of the forward and inverse Fourier transformation to eliminate the dependence of the length in the integral ranges [-b, b] or [-a, a]. Therefore, when  $a \neq b$  the ensuing DS component matrices  $\mathbf{K}^{kj}$  will remain symmetric. This is the second key step taken in the method.

190

In view of Eqs. (16) and (17), the expressions for  $\phi_a^{kj}$  in Eq. (20a) and  $V_a^{kj}$  in Eq. (20b) yield

$$-\partial W^{kj}/\partial x\big|_{x=a} = \sum_{n\in\mathbb{N}} \phi_{ajn} \mathcal{T}_j(\beta_{jn} y) / \sqrt{\zeta_{jn} b}, \qquad (22a)$$

$$-\left(\frac{\partial^3}{\partial x^3} + \Gamma^* \frac{\partial^3}{\partial x \partial y^2} + \chi \frac{\partial}{\partial x}\right) W^{kj}|_{x=a} = \sum_{n \in \mathbb{N}} V_{ajn} \frac{\mathcal{T}_j(\beta_{jn} y)}{\sqrt{\zeta_{jn} b}}, \qquad (22b)$$

which give

$$-\phi_{ajn}/\sqrt{\zeta_{jn}b} = q_{1jn}\mathcal{H}_{k}^{*}(q_{1jn}a)B_{1jn} + q_{2jn}\mathcal{H}_{k}^{*}(q_{2jn}a)B_{2jn}, \qquad (23a)$$
$$-V_{ajn}/\sqrt{\zeta_{jn}b} = (q_{1jn}^{2} - \Gamma^{*}\beta_{jn}^{2} + \chi) q_{1jn}\mathcal{H}_{k}^{*}(q_{1jn}a)B_{1jn}$$

$$\chi_n/\sqrt{\zeta_{jn}b} = (q_{1jn}^2 - \Gamma^*\beta_{jn}^2 + \chi) q_{1jn}\mathcal{H}_k(q_{1jn}a)B_{1jn} + (q_{2jn}^2 - \Gamma^*\beta_{jn}^2 + \chi) q_{2jn}\mathcal{H}_k^*(q_{2jn}a)B_{2jn}$$
(23b)

for all  $n \in \mathbb{N}$ . With the help of Eq. (18a), the unknowns coefficients  $B_{1jn}$  and  $B_{2jn}$  can be determined from Eq. (23) for all  $n \in \mathbb{N}$ . These are

$$B_{1jn} = \frac{V_{ajn} - (\nu \beta_{jn}^2 - q_{1jn}^2) \phi_{ajn}}{\sqrt{\zeta_{jn} b} \sqrt{\chi^2 + 4\kappa} q_{1jn} \mathcal{H}_k^*(q_{1jn} a)},$$
(24a)

$$B_{2jn} = -\frac{V_{ajn} - (\nu \beta_{jn}^2 - q_{2jn}^2) \phi_{ajn}}{\sqrt{\zeta_{jn} b} \sqrt{\chi^2 + 4\kappa} q_{2jn} \mathcal{H}_k^*(q_{2jn} a)} \,.$$
(24b)

Following similar procedure and with the help of Eq. (18a), the expressions of  $\phi_b^{kj}$  in Eq. (20a) and  $V_b^{kj}$  in Eq. (20b) yield the unknowns  $A_{1km}$  and  $A_{2km}$  to be

$$A_{1km} = \frac{V_{bkm} - (\nu \alpha_{km}^2 - p_{1km}^2)\phi_{bkm}}{\sqrt{\zeta_{km}a}\sqrt{\chi^2 + 4\kappa}p_{1km}\mathcal{H}_j^*(p_{1km}b)},$$
(25a)

$$A_{2km} = -\frac{V_{bkm} - (\nu \alpha_{km}^2 - p_{2km}^2)\phi_{bkm}}{\sqrt{\zeta_{km}a}\sqrt{\chi^2 + 4\kappa}p_{2km}\mathcal{H}_j^*(p_{2km}b)}.$$
(25b)

So far, all of the unknown coefficients  $A_{1km}$ ,  $A_{2km}$ ,  $B_{1jn}$  and  $B_{1jn}$  in the general solution of Eq. (12) have been determined by using the expressions of  $\phi_a^{kj}$ ,  $\phi_b^{kj}$ ,  $V_a^{kj}$  and  $V_b^{kj}$  of Eq. (20). Then by substituting the already determined unknowns into the rest of the expressions for  $W_a^{kj}$ ,  $W_b^{kj}$ ,  $M_a^{kj}$  and  $M_b^{kj}$  in Eq. (20) and by applying the Fourier series formula (A.2), one can arrive at four infinite sets of algebraic

equations relating all the Fourier coefficients  $(W_{ajn}, W_{bkm} \text{ etc})$  in Eq. (20). The detailed derivation is described in Appendix B. To this end, the four infinite sets of equations can be recast into the following vector form:

$$\begin{bmatrix} \boldsymbol{W}^{kj} \\ \boldsymbol{M}^{kj} \end{bmatrix} = \begin{bmatrix} \boldsymbol{A}^{kj}_{W\Phi} & \boldsymbol{A}^{kj}_{WV} \\ \boldsymbol{A}^{kj}_{M\Phi} & \boldsymbol{A}^{kj}_{MV} \end{bmatrix} \begin{bmatrix} \boldsymbol{\Phi}^{kj} \\ \boldsymbol{V}^{kj} \end{bmatrix}$$
(26)

where

$$\boldsymbol{V}^{kj} = [V_{aj0}, V_{aj1}, \cdots, V_{ajn}, \cdots, V_{bk0}, V_{bk1}, \cdots, V_{bkm}, \cdots]^T, \qquad (27a)$$

$$\mathbf{M}^{kj} = [M_{aj0}, M_{aj1}, \cdots, M_{ajn}, \cdots, M_{bk0}, M_{bk1}, \cdots, M_{bkm}, \cdots]^T,$$
 (27b)

$$\boldsymbol{W}^{kj} = [W_{aj0}, W_{aj1}, \cdots, W_{ajn}, \cdots, W_{bk0}, W_{bk1}, \cdots, W_{bkm}, \cdots]^T, \quad (27c)$$

$$\mathbf{\Phi}^{kj} = [\phi_{aj0}, \phi_{aj1}, \cdots, \phi_{ajn}, \cdots, \phi_{bk0}, \phi_{bk1}, \cdots, \phi_{bkm}, \cdots]^T.$$
(27d)

The explicit expressions for the coefficient matrices  $A_{W\Phi}^{kj}$ ,  $A_{WV}^{kj}$ ,  $A_{M\Phi}^{kj}$  and  $A_{MV}^{kj}$  are given in Appendix C in a surprisingly concise form whose physical meanings are also interpreted. It is worth emphasising that the whole coefficient matrix of the right hand side of Eq. (26) has a symplectic structure:  $A_{WV}^{kj}$  and  $A_{M\Phi}^{kj}$  are symmetric matrices and  $A_{W\Phi}^{kj} = -A_{MV}^{kj^T}$ . This is owing to the adoption of the modified Fourier series formula (A.2) in the formulation which keeps the symplecticity [57] of the original Hamiltonian system. On the basis of Eq. (26), the dynamic stiffness (DS) matrix  $K^{kj}$  can be constructed in the form

$$\boldsymbol{f}^{kj} = \boldsymbol{K}^{kj} \boldsymbol{d}^{kj} \,, \tag{28}$$

in which

$$\boldsymbol{f}^{kj} = D \begin{bmatrix} \boldsymbol{V}^{kj} \\ \boldsymbol{M}^{kj} \end{bmatrix}, \ \boldsymbol{d}^{kj} = \begin{bmatrix} \boldsymbol{W}^{kj} \\ \boldsymbol{\Phi}^{kj} \end{bmatrix},$$
$$\boldsymbol{K}^{kj} = D \begin{bmatrix} \boldsymbol{A}_{WV}^{kj} & -\boldsymbol{A}_{WV}^{kj} & \boldsymbol{A}_{W\Phi}^{kj} \\ \boldsymbol{A}_{MV}^{kj} & \boldsymbol{A}_{WV}^{kj} & \boldsymbol{A}_{M\Phi}^{kj} - \boldsymbol{A}_{MV}^{kj} \boldsymbol{A}_{WV}^{kj} & \boldsymbol{A}_{W\Phi}^{kj} \end{bmatrix}.$$
(29)

In the above equation, the scalar parameter D is the plate rigidity (recalling the D in Eq. (20b)).

- 3.2. Assembly procedure using the DS component matrix  $\mathbf{K}^{kj}$  to form the complete DS matrix  $\mathbf{K}$
- 195

In this section, the previously formulated DS component matrix  $K^{kj}$  for the four symmetric or anti-symmetric component cases are to be assembled to form the DS matrix K of the entire plate.

Using the Fourier series formula of Eq. (A.2), any arbitrarily prescribed boundary conditions on the four plate boundaries can be transformed into the vector form d and f as

$$\boldsymbol{d} = \begin{bmatrix} \boldsymbol{d}_1^T, \boldsymbol{d}_2^T, \boldsymbol{d}_3^T, \boldsymbol{d}_4^T \end{bmatrix}^T, \quad \boldsymbol{f} = \begin{bmatrix} \boldsymbol{f}_1^T, \boldsymbol{f}_2^T, \boldsymbol{f}_3^T, \boldsymbol{f}_4^T \end{bmatrix}^T, \quad (30)$$

in which

$$\boldsymbol{d}_{i} = \left[\boldsymbol{W}_{i}^{0^{T}}, \boldsymbol{W}_{i}^{1^{T}}, \boldsymbol{\Phi}_{i}^{0^{T}}, \boldsymbol{\Phi}_{i}^{1^{T}}\right]^{T}, \quad \boldsymbol{f}_{i} = \left[\boldsymbol{V}_{i}^{0^{T}}, \boldsymbol{V}_{i}^{1^{T}}, \boldsymbol{M}_{i}^{0^{T}}, \boldsymbol{M}_{i}^{1^{T}}\right]^{T}, \quad (31)$$

where the sub-vectors superscripted by '0' and '1' denote respectively the vectors of the Fourier cosine and sine series coefficients. Following the partition of the general solution into four components as shown in Eq. (11), the displacement and force vectors d and f in Eq. (30) can be split into four symmetric or antisymmetric components. Therefore, the combination of the four sub-vectors in each case represents the total displacement and force vectors on the boundaries of the plate. In this way, one can write

$$\boldsymbol{d} = \boldsymbol{T}[\boldsymbol{d}^{00^{T}}, \boldsymbol{d}^{01^{T}}, \boldsymbol{d}^{10^{T}}, \boldsymbol{d}^{11^{T}}]^{T}, \quad \boldsymbol{f} = \boldsymbol{T}[\boldsymbol{f}^{00^{T}}, \boldsymbol{f}^{01^{T}}, \boldsymbol{f}^{10^{T}}, \boldsymbol{f}^{11^{T}}]^{T}, \quad (32)$$

where T the total transfer matrix is of the form

Here  $I_n$  and  $I_m$  are identity matrices of dimension n and m respectively, and O represents a null matrix. It is interesting to note that T has the following property

$$\boldsymbol{T}^{-1} = \boldsymbol{T}^T/2, \quad \forall \ M, N \in \mathbb{N}.$$
(34)

Applying the property shown in Eq. (34) to Eq. (32) yields

$$[\boldsymbol{d}^{00^{T}}, \boldsymbol{d}^{01^{T}}, \boldsymbol{d}^{10^{T}}, \boldsymbol{d}^{11^{T}}]^{T} = \frac{1}{2}\boldsymbol{T}^{T}\boldsymbol{d}.$$
(35)

Finally, putting Eqs. (28), (30), (32) and (35) together leads to the relation:

$$\boldsymbol{f} = \boldsymbol{K}\boldsymbol{d}\,,\tag{36}$$

where

$$\boldsymbol{K} = \frac{1}{2} \boldsymbol{T} \begin{bmatrix} \boldsymbol{K}^{00} & \boldsymbol{O} & \boldsymbol{O} & \boldsymbol{O} \\ \boldsymbol{O} & \boldsymbol{K}^{01} & \boldsymbol{O} & \boldsymbol{O} \\ \boldsymbol{O} & \boldsymbol{O} & \boldsymbol{K}^{10} & \boldsymbol{O} \\ \boldsymbol{O} & \boldsymbol{O} & \boldsymbol{O} & \boldsymbol{K}^{11} \end{bmatrix} \boldsymbol{T}^{T} .$$
(37)

In Eq. (36), K is the DS matrix for the entire plate, which relates the force f and displacement d vectors on the four edges of the plate. Each element of f or dcorresponds to a frequency-wavenumber dependent DOF on the plate boundary 200 (FWDOF). Finally, any arbitrarily prescribed boundary conditions on the four plate edges can be transformed into vectors in the form of Eqs. (30) and (31). The zero elements, if any, in the vector d will be removed yielding  $d_f$  and the corresponding rows and columns of K will be condensed leading to  $K_f$ , and freduced to  $f_f$ .

205

210

#### 4. The Wittrick-Williams algorithm and its enhancements

The final dynamic stiffness (DS) matrix  $K_f$  for a plate with arbitrarily prescribed boundary conditions can now be used to perform an accurate and efficient free vibration analysis. A reliable method of computing the natural frequencies of a structure using the DS method is to apply the well-known Wittrick-Williams (WW) algorithm [47]. Essentially, the algorithm monitors the Sturm sequence condition of  $K_f$  in such a way that there is no possibility of missing any natural frequency of the structure. Moreover, any required natural frequency can be computed to any desired precision even from only a single element.

In the Wittrick-Williams algorithm, the sign count J is a fundamental concept, which defines the number of natural frequencies passed as the frequency  $\omega$  is increased from zero to  $\omega^*$ . The sign count J is given by

$$J = J_0 + s\{\boldsymbol{K}_f\},\tag{38}$$

where  $K_f$ , whose elements all depend on  $\omega$ , is evaluated at  $\omega = \omega^*$ ;  $s\{K_f\}$  is the number of negative elements on the leading diagonal of  $K_f^{\Delta}$  and  $K_f^{\Delta}$  is the upper triangular matrix obtained by applying the Gauss elimination to  $K_f$ ;  $J_0$  is

the number of natural frequencies between  $\omega = 0$  and  $\omega = \omega^*$  for the plate with all its ends clamped, namely when d = 0. Thus, it is possible to ascertain how many natural frequencies of a structure lie below an arbitrarily chosen trial frequency  $\omega^*$ . This simple feature of the algorithm (coupled with the fact that successive trial frequencies can be chosen by the user to bracket a natural frequency) can be used to converge on any required natural frequency to any desired accuracy.

It is apparent from above that  $J_0$  count is an essential part of the algorithm, not a peripheral issue. However, computation of  $J_0$  can sometimes be a difficult task and may become a drawback when applying the algorithm. In the literature, many of the previous DS methods on plates [49, 50, 53] used a sufficiently fine mesh to ensure that  $J_0 \equiv 0$  at the frequency range of interest. However, this will no doubt increase the computation time. This is especially the case for the current S-DSM because a finer mesh will increase the number of DOFs more significantly than that in the DS theory of a Levy-type plate. However, there is another strategy to compute  $J_0$  indirectly by considering the Navier type plate whose edges are all simply supported. Obviously, Eq. (38) also applies to such a special case, i.e., for a trial frequency  $\omega^*$ , one has  $J_S = J_0 + s\{K_S\}$ , where  $J_S$  is the overall sign count of the Navier plate, and  $s(K_S)$  is the sign count of the formulated S-DS matrix  $K_S$  of the Navier plate. Therefore, the  $J_0$  can be obtained indirectly as below

$$J_0 = J_S - s(\boldsymbol{K}_S) \,. \tag{39}$$

225

230

Similar technique as that of Eq. (39) has been successfully applied to beam elements [58, 59]. However, when it comes to plate problems it becomes more complicated. In fact, this technique has been restricted to the most simple Levy case when the corresponding DS matrix  $K_S$  can be decoupled into  $2 \times 2$  matrices. The technique of Eq. (39) has never been applied so far for cases when the corresponding DS matrices  $K_S$  are more complex, see e.g., [48–50, 53]. To meet this challenge, a set of novel techniques is proposed here to compute  $J_0$  in an extremely efficient and robust way.

First the computation of  $J_S$  in Eq. (39) is accomplished analytically in the light of the knowledge in analytical number theory. It is well-known that the exact solution for the natural frequency of an all-round simply supported Kirchhoff plate is the familiar Navier solution [56]. The dimensionless natural frequency parameter for this case can be expressed analytically in the following form

$$\left(\frac{2a}{\pi}\right)^2 \sqrt{\frac{\rho h}{D}} \omega_{\hat{m}\hat{n}} = \frac{\hat{m}^2 + (\hat{n}a/b)^2}{1 + (\pi h/a)^2 \left[\hat{m}^2 + (\hat{n}a/b)^2\right]/48},$$
(40)

where  $\hat{m}$  and  $\hat{n}$  are the number of half-waves in the x and y direction respectively ( $\hat{m}$  and  $\hat{n}$  are used to distinguish with previous m and n, the number of terms in the series expansion). Then,  $J_S$  of Eq. (39) is essentially the number of pairs

of  $\hat{m}$  and  $\hat{n}$  such that the left-hand side of Eq. (40) with  $\omega_{\hat{m}\hat{n}} = \omega^*$  is greater than the right-hand side. Obviously, this can be implemented using a numerical search technique which can be computationally expensive and the procedure may possibly miss some of the natural frequencies. However, there indeed exists an analytical expression for determining  $J_S$  if one recognises that this problem is an extension of the analytical number theory problem called *Gauss circle problem* [60]. Thus,  $J_S$  can be given as follows

$$J_S = \sum_{\hat{n}=1}^{\lfloor \sqrt[4]{\Pi_1} \rfloor} \lfloor \hat{m}^*(\hat{n}, \omega^*) \rfloor , \qquad (41)$$

in which

$$\hat{m}^*(\hat{n},\omega^*) = \sqrt{\left[\Pi_2 + \sqrt{\Pi_2^2 + 4\Pi_1}\right]/2 - (\hat{n}a/b)^2},$$
 (42)

$$\Pi_1 = (2a/\pi)^4 \omega^{*2} \rho h/D, \quad \Pi_2 = (\omega^* a/\pi)^2 \rho h^3/(3D).$$
(43)

In Eq (41),  $\lfloor \cdot \rfloor'$  is the floor function denoting the largest integer not greater than  $\cdot \cdot'$ . The detailed mathematical proof is not given here for the sake of brevity.

The computation of  $s(\mathbf{K}_S)$  in Eq. (39) is achieved in an elegant and efficient way by taking advantage of the symplecticity of the coefficient matrices in Eq. (26). It is well-known that when a geometrically symmetric structure is subject to symmetric constraints, the displacement field is either symmetric or antisymmetric. Therefore, when a rectangular plate subjected to simple supports on all its edges, the four symmetric/antisymmetric DS matrices are decoupled to describe the deformation with corresponding symmetric/antisymmetric properties. Hence,

$$s(\mathbf{K}_{S}) = \sum_{k,j \in \{0,1\}} s(\mathbf{K}_{S}^{kj}).$$
(44)

Now returning to Eq. (28), the case with all the plate edges simply supported is equivalent to letting  $M^{kj} = W^{kj} = 0$ , so that  $s(K_S^{kj}) = s(A_{M\Phi}^{kj} - A_{MV}^{kj} A_{WV}^{kj}^{-1} A_{W\Phi}^{kj})$ . Thus

$$s(\mathbf{K}_{S}) = \sum_{k,j \in \{0,1\}} s(\mathbf{A}_{M\Phi}^{kj} - \mathbf{A}_{MV}^{kj} \mathbf{A}_{WV}^{kj}^{-1} \mathbf{A}_{W\Phi}^{kj}).$$
(45)

235

The above technique of computing  $J_S$  and  $s(K_S)$  retains high reliability and accuracy of the WW algorithm application by providing the  $J_0$  in an elegant and extremely efficient way.

The mode shape computation is a little bit more complicated than that of the usual procedure generally adopted in other DSM methods. Once an arbitrary value

250

255

is assigned to a chosen degree of freedom, the rest of the values in the displacement vector  $d_f$  can be determined in terms of the given one by solving the algebraic system. Then the displacement component vectors  $d^{kj}$  can be determined from d by using Eq. (35). Subsequently  $f^{kj}$  can be obtained from Eq. (28). Finally the unknown coefficients can be calculated using Eqs. (24) and (25) which will be substituted into Eq. (12) to recover the mode shapes.

#### 245 **5. Results**

The current S-DSM has been implemented into a MATLAB program which computes the natural frequencies and mode shapes of rectangular plates with arbitrary boundary conditions. To keep the presentation concise, selective but representative examples are presented in this section. The results computed by the present S-DSM are accurate up to the last figure presented which is rounded (all accurate values are shown in bold). Six or seven digit accuracy is provided to establish benchmark solutions. Some of these results are compared with published ones wherever possible to facilitate discussions on a wide range of different analytical methods for free vibration analysis of plates, see Section 6. Some representative mode shapes computed by S-DSM are also presented.

Attention should be paid that the dimensions of the plate are always  $2a \times 2b$ and the dimensionless frequency parameters are defined accordingly when the results are presented.

#### 5.1. Convergence, boundedness and efficiency studies

Of course, by using the current method, any desired accuracy of results can be achieved by using suitable number of terms in the series expansion. However, the series-form general solution of Eq. (12) and the resultant infinite algebraic systems of Eq. (28) will have to be truncated at some stage during the numerical computation. Therefore, the convergence rate and the computational efficiency of this method should be properly examined. For this purpose, extensive case studies have been performed to examine the high convergence rate as well as the high efficiency of the current method.

Table 1 shows four sets of results for a square plate with different boundary conditions, namely, FFFF, CCCC, CCSC and SCSC. Throughout this paper, F, C and S represent free, clamped and simply supported edges of the plate respectively. The first, second, third and fourth letters of each four-letter combination are for the right, up, left and bottom edges respectively in an anticlockwise sense. The first eight dimensionless natural frequencies  $\lambda = 4\omega a^2 \sqrt{\rho h/D}$  are computed by the current S-DSM when M = N, the number of terms in the series, varies from 2 to 20. The results are compared with these obtained by FEM performance.

from 2 to 20. The results are compared with those obtained by FEM package ABAQUS using a very fine mesh with  $300 \times 300$  S4R5 elements (four-node thin

shell elements with five DOFs at each node). The plate parameters in the FEM modelling are taken as 2a = 2b = 1 m, h = 0.001 m, E = 30 GPa,  $\nu = 0.3$ ,  $\rho = 2500 kN/m^3$ . For the SCSC case, exact solutions from Ref. [15] are also presented which coincide with the S-DSM results. The computation of both S-DSM and FEM results was performed on a PC equipped with a 3.40 GHz Intel 4-core processor and 8 GB of memory. The total execution time for the first eight non-zeros natural frequencies is included in the last column of Table 1.

280

285

Indeed, the S-DSM results exhibit a very fast convergence rate relating to the number of series terms. With only 2-3 terms included in the series, the first eight natural frequencies show three to four significant figure accuracy; a five-term series leads to five significant-figure accuracy and a fifteen-term series gives results with accuracy of at least six significant figures. This is indeed an extremely fast convergence rate compared with other series based methods. For example, Ref.

- [61] gives only two digit accuracy results for an FFFF plate with 30 terms in the series, Ref. [11] gives five-digit precision in the results for the first six natural frequencies of a CCCC plate with at least 17 terms included in the series. Numerical studies also indicate that the convergence rate is slightly different for different BC, which is not unexpected. To obtain results with the same level of accuracy, the cases with the same prescribed BC on all edges like FFFF and CCCC require less
- terms in the series than the other cases like CCSC and SCSC. Nevertheless, for all of the cases, the convergence rate is seemingly much faster than all the existing methods.
- Although the S-DSM solutions converge very fast towards exact solutions, it is worth pointing out that the boundedness of its results is quite similar to strong-formed based method like Gorman's superposition method (GSM) [7]. The boundedness of both S-DSM and GSM are case dependent. This is different from weak-form based methods like the Ritz and Kantorovich methods, whose results always serve as the upper bound of the accurate solution. Convergence studies suggest that the results of the present S-DSM converge from below if the truncated-series building blocks have more flexible boundary conditions (BC) than the original BC, such as for the CCCC case in Table 1. On the contrary, the results from S-DSM converge from above if its building blocks for the boundary conditions are stiffer than the original boundary conditions, such as
- the FFFF case in Table 1. However, the boundedness can not be predicted if the building blocks contain both stiffer and more flexible boundary conditions with respect to the modelled plate, such as the CFFF case. These findings coincides with those of GSM as pointed out by Mochida [62]. This is due to the similarities in the adopted series and bearing in mind that both S-DSM and GSM are based on strong formulation.

Moreover, results of Table 1 demonstrate enormously high computational efficiency of the current S-DSM over that of the FEM using ABAQUS. To compute

the first eight natural frequencies, FEM took 38-50 seconds of CPU time giving results with four significant figures whereas S-DSM took only 0.09-0.34 second with five significant figures (M = N = 5). That is to say, S-DSM gives much more accurate results than FEM with the execution time less than 1% of its opponent (more than 100 folds advantage in computational speed).

Table 1: Convergence, boundedness and efficiency studies for the dimensionless frequency parameter of a square isotropic plate ( $\nu = 0.3$ ) with four sets of different boundary conditions. FEM solutions are obtained by (ABAQUS) using a 300 × 300 mesh. Exact solutions indicate the Levy solutions for SCSC case [15]. Bold values are those for which the computed eignfrequencies converge to the last figure of the presented values.

M = N	$\lambda = 4\omega a^2 \sqrt{\rho h/D}$							Time(s)	
FFFF	4	5	6	7	8	9	10	11	
2	13.4688	19.5961	24.2708	34.8070	34.8070	61.0947	61.0947	63.7187	0.08
5	13.4682	19.5961	24.2702	34.8010	34.8010	61.0933	61.0933	63.6869	0.11
10	13.4682	19.5961	24.2702	34.8009	34.8009	61.0932	61.0932	63.6861	0.11
15	13.4682	19.5961	24.2702	34.8009	34.8009	61.0932	61.0932	63.6861	0.12
20	13.4682	19.5961	24.2702	34.8009	34.8009	61.0932	61.0932	63.6861	0.13
FEM	13.467	19.596	24.271	34.799	34.799	61.095	61.095	63.684	50.0
CCCC	1	2	3	4	5	6	7	8	
2	35.9825	73.3731	73.3731	108.140	131.159	131.159	164.386	164.386	0.08
5	35.9848	73.3932	73.3932	108.215	131.581	132.203	164.998	164.998	0.09
10	35.9852	73.3938	73.3938	108.216	131.581	132.205	165.000	165.000	0.10
15	35.9852	73.3938	73.3938	108.217	131.581	132.205	165.000	165.000	0.10
20	35.9852	73.3938	73.3938	108.217	131.581	132.205	165.000	165.000	0.11
FEM	35.985	73.400	73.400	108.22	131.59	132.22	165.01	165.01	43.0
CCSC	1	2	3	4	5	6	7	8	
3	31.8235	63.3170	71.0710	100.764	116.309	130.306	151.760	159.286	0.29
5	31.8258	63.3299	71.0758	100.790	116.355	130.350	151.888	159.470	0.31
10	31.8260	63.3307	71.0762	100.792	116.357	130.351	151.893	159.476	0.45
15	31.8260	63.3308	71.0763	100.792	116.357	130.351	151.893	159.477	0.70
20	31.8260	63.3308	71.0763	100.792	116.357	130.351	151.893	159.477	1.14
FEM	31.826	63.330	71.080	100.80	116.37	130.36	151.90	159.49	40.0
SCSC	1	2	3	4	5	6	7	8	
3	28.9482	54.7287	69.3193	94.5498	102.139	129.026	140.008	154.503	0.27
5	28.9508	54.7425	69.3267	94.5835	102.214	129.094	140.197	154.767	0.34
10	28.9508	54.7431	69.3270	94.5852	102.216	129.096	140.204	154.776	0.46
15	28.9509	54.7431	69.3270	94.5853	102.216	129.096	140.205	154.776	0.71
20	28.9509	54.7431	69.3270	94.5853	102.216	129.096	140.205	154.776	1.16
FEM	28.951	54.744	69.330	94.588	102.22	129.11	140.21	154.79	38.0
Exact	28.9509	54.7431	69.327	94.5853	102.216	129.096	140.205	154.776	_

# 5.2. Comparisons with Levy solutions and discussions on the effect of the rotatory inertia

325

330

It is well-known that exact solutions for plates are generally available for Levy-type plates (with Navier solution as a special case). Thus, it is appropriate to validate the current S-DSM with Levy solutions. The rotatory inertia effect has been included in conjunction with the CPT in the current S-DSM development, which enables discussions on the rotatory inertia effect on the free vibration of plates. In Table 2, six Levy-type cases together with an FFFF and a CCCC cases are considered. The results computed by S-DSM with/without rotatory inertia *I*<sub>2</sub> are compared with the exact Levy solutions without considering *I*<sub>2</sub> [44, 63]. It can be found that the dimensionless natural frequencies of CPT without rotatory inertia calculated using S-DSM are in exact agreement with the exact Levy solutions for all of the six cases. The presence of the rotatory inertia decreases the natural frequencies to some extent as expected. The differences in results depend on the thickness of the plate as well as on the boundary conditions: The thicker is the plate, the lower the dimensionless natural frequencies will be in comparison. Also, it can be observed that the effect of rotatory inertia plays a more pronounced role for plates with clamped edges than those with free edges. However, if the rotatory inertia is not taken into consideration, the thickness of the plate will not affect the results. This is because the thickness has been rescaled out of the GDE and BC. In the following results, the rotatory inertia will not be taken into account.

Table 2: Comparisons of the present results using CPT with/without rotatory inertia to Levy solutions [44, 63] for dimensionless natural frequency parameter  $\lambda = 2\omega a^2/\pi \sqrt{\rho h/D}$  of Levy-type rectangular plates ( $\nu = 0.3$ ).

	b/a	Mode	CPT with	out I <sub>2</sub>	S-DSM (CPT+I <sub>2</sub> )			
BC			Exact Levy[44, 63]	S-DSM	0.02	h/b 0.01	0.005	
SSSS	2	1st	1.963495	1.963495	1.961883	1.963092	1.963395	
SCSC	1	7th	22.31424	22.31424	22.26502	22.30190	22.31115	
SSSC	0.5	4th	32.89686	32.89686	32.86932	32.88996	32.89513	
SSSF	2	4th	5.908996	5.908996	5.892135	5.904767	5.907938	
SCSF	1	3rd	6.637068	6.637068	6.632315	6.635878	6.636770	
SFSF	0.5	8th	23.38027	23.38027	23.35777	23.37464	23.37886	
FFFF	1	7th	-	5.538734	5.533302	5.537374	5.538734	
CCCC	1	5th	_	20.94173	20.90330	20.93210	20.93932	

#### <sup>345</sup> 5.3. Completely free and fully clamped rectangular plates

Both completely free and fully clamped plates are probably the most demanding cases which have been attempted using a wide range of different methods in the past [15]. Therefore, these two cases provide an ideal opportunity to compare the current S-DSM with other methods.

#### 350 5.3.1. Completely free case

The free vibration of a plate with completely free edges is probably the most historic problem firstly raised by Chladni [1]. This problem presumably triggered the development of the well-known Rayleigh [2] and Ritz [3] methods, both of which of course, fall within weak-form-based methods. It should be noted that

there are different versions of Ritz methods with admissible functions taking, for example beam characteristic [3, 15] or orthogonal polynomials [64]. However, as pointed out by Leissa [15], for the completely free case, the Ritz method gives relatively poor results compared to other boundary conditions. This is due to the difficulties involved in obtaining the solution which satisfies both the GDE and the free BC. In comparison, strong-form based methods for completely free plates give much better results, including Gorman's superposition method (GSM) [7, 65], the generalised Koialovich's limitant theory based on superposition method [10] and the current S-DSM. Tables 3 and 4 show the natural frequencies obtained by the present method and other methods [3, 10, 15, 29, 61, 64, 65].

Table 3: Dimensionless nonzero natural frequency parameters  $\lambda = \omega^2 \rho h a^4 / D$  for a square F-F-F-F plates compared with the analytical results firstly obtained by Ritz in 1909 [3] and those using generalised Koialovich's Limitant theory by Meleshko and Papkov [10] ( $\nu = 0.225$ )

Mode No.	(k,j)	S-DSM	Limitant [10]	Ritz [3]	Mode No.	(k,j)	S-DSM	Limitant [10]	Ritz [3]
4	(1,1)	12.4540	12.454	12.43	23	(0,1)	2476.92	2476.9	2500
5	(0,0)	25.9764	25.949	26.40	24	(1,0)	2476.92	2476.9	2497
6	(0,0)	35.6347	35.62	35.73	25	(1,1)	2684.44	2684.4	2713
7	(0,1)	80.8957	80.895	80.8	26	(1,1)	2870.64	2870.6	2945
8	(1,0)	80.8957	80.895	80.8	27	(0,1)	3004.55	3003.5	3240
9	(0,1)	235.387	235.38	237.1	28	(1,0)	3004.55	3003.5	3240
10	(1,0)	235.387	235.38	237.1	30	(0,1)	3774.07	3774.1	3927
11	(0,0)	269.328	269.31	226.0	30	(1,0)	3774.07	3774.1	3927
12	(1,1)	320.685	320.67	316.1	31	(0,0)	5114.01	5112.8	5480
13	(1,1)	375.218	375.22	378	32	(0,0)	5460.70	5459.9	5640
14	(0,1)	730.123	730.12	746	33	(1,1)	5503.14	5503.1	5570
15	(1,0)	730.123	730.12	746	34	(0,0)	5619.53	5619.1	5640
16	(0,0)	876.237	876.42	886	35	(1,1)	5698.55	5698.5	6303
17	(0,0)	933.829	933.84	941	36	(0,1)	5959.69	5958.9	6036
18	(0,1)	1103.37	1103.38	1131	37	(1,0)	5959.69	5958.9	6036
19	(1,0)	1103.37	1103.38	1131	38	(0,0)	7236.24	7235.8	7310
20	(1,1)	1525.91	1525.88	1554	39	(0,0)	7505.22	-	7840
21	(0,0)	1700.85	1700.91	1702	40	(0,1)	8527.41	-	9030
22	(0,0)	1813.12	1812.68	2020	41	(1,0)	8527.41	_	9030

365

360

Table 3 includes the first 41 natural frequencies in terms of the dimensionless parameter  $\omega^2 \rho h a^4 / D$  by the current S-DSM, the Ritz method [3] as well as generalised Koialovich's limitant theory based on superposition method [10]. It should be emphasised that the first three modes have zero frequencies corresponding to rigid body modes: one for transverse translation and two for rotation. These three rigid body modes were not obtainable by most of the other analytical methods 370 like Ritz [15] and superposition [65] method. However, they can be found by the current S-DSM due to the application of the Wittrick-Williams algorithm. Table 3 includes only nonzero natural frequencies starting from the fourth one. All the first 41 natural frequencies obtained by the current S-DSM converge to the sixth digit when even less than 20 terms are used in the series. The results obtained 375 by Ritz [3] more than a century ago are still reasonably accurate for lower frequencies, but his results deteriorate for higher natural frequencies, say, over the

tenth one. The reason for this will be explained later in Section 6. The results obtained by the generalised Koialovich's limitant theory based on superposition method [10] are more accurate than the Ritz method. However, it seems that the 380 complexities of the limitant theory method prevents the pursuit of more accurate results in a simple manner. Some representative mode shapes from the current method are presented in Fig. 2, which resemble the well-known Chaldni patterns [1]. The 5th and 39th modes are doubly symmetric, the 4th and 35th modes are doubly antisymmetric, and the 7th and 40th modes are symmetric about the x-axis 385 but antisymmetric about the y-axis.




Figure 2: Representative mode shapes with different (k, j) symmetric/antisymmetric properties of a FFFF isotropic square plate, namely, the 4, 5, 7, 35, 39 and 40th modes.

Table 4 compares the current method with several other methods [15, 29, 61, 64, 65]. The results are presented for two different plate aspect ratios in terms of two slightly different dimensionless natural frequency parameters  $\lambda$ . Note that all of the results by the current S-DSM in Table 4 are accurate up to six significant digits with only ten terms included in the series (This appears to be the most accurate results reported for FFFF case so far). The results obtained by Gorman's superposition method [65] using 15 series terms have four digit accuracy, which agree with the first four digits of the current method, see the first top half of Table 4. In the second half of Table 4, the current method is compared with four

390

b/a	Method	4	5	6	7	8	9	10	11
$\nu = 0$	0.333, $\lambda = \omega a^2 \sqrt{\rho}$	h/D							
0.5	• •	(0,0)	(1,1)	(0,1)	(1,0)	(0,0)	(1,1)	(1,0)	(0,0)
	S-DSM	5.31026	6.49344	14.3372	14.7682	21.9052	24.9782	25.8108	29.5260
1		(1,1)	(0,0)	(0,0)	(0,1)	(1,0)	(0,1)	(1,0)	(0,0)
	S-DSM	3.29214	4.80596	6.10571	8.55815	8.55815	15.2330	15.2330	15.6893
	GSM[65]	3.292	4.806	6.106	8.558	8.558	15.23	15.23	15.69
2		(0,0)	(1,1)	(1,0)	(0,1)	(0,0)	(1,1)	(0,1)	(0,0)
	S-DSM	1.32756	1.62336	3.58430	3.69205	5.47631	6.24454	6.45271	7.38149
	GSM[65]	1.328	1.623	3.584	3.692	5.476	6.245	6.453	7.381
$\nu = 0$	$0.3, \lambda = 4\omega a^2 \sqrt{\rho h}$	n/D							
0.5	•	(0,0)	(1,1)	(0,1)	(1,0)	(0,0)	(1,1)	(1,0)	(0,0)
	S-DSM	21.4631	26.5749	58.4820	59.6061	88.0097	101.503	104.002	118.726
	Ritz (poly.) [64]	21.463	26.575	58.483	59.620	88.080	101.53	104.02	-
1	4.000	(1,1)	(0,0)	(0,0)	(0,1)	(1,0)	(0,1)	(1,0)	(0,0)
	S-DSM	13.4682	19.5961	24.2702	34.8009	34.8009	61.0932	61.0932	63.6861
	Ritz (t-p) [29]	13.468	19.596	24.270	34.801	34.801	61.093	_	-
	Ritz (poly.) [64]	13.468	19.596	24.271	34.801	34.801	61.111	61.111	-
	Ritz (beam)[15]	13.489	19.789	24.432	35.024	35.024	61.526	61.526	-
	WEM [61]	13.47	19.61	24.28	34.82	34.82	61.13	61.13	63.72
2	S-DSM	5.36579	6.64373	14.6205	14.9015	22.0024	25.3757	26.0005	29.6814

Table 4: Dimensionless nonzero frequency parameters for completely free plates with three different aspect ratios using the present method compared with Gorman [65], Ritz [15, 29, 64] methods as well as WEM method [61].

weak-form based methods, namely, three Ritz methods using different admissible functions (a set of trigonometric functions and polynomials [29], algebraic polynomials [64] and beam characteristic functions [15]) and one variational method called WEM [61]. Apart from the current S-DSM, the results by the Ritz methods

in Refs. [29, 64] are more accurate than the other two weak-form based methods [15, 61]. The results by WEM using 30 terms in the series have only three digit precision, whose convergence rate appears to be the slowest amongst all of the other methods. Another argument on Gorman's superposition method [65] made by Rosales and Filipich in Ref. [66] appears to be in error. As claimed by Rosales and Filipich, the second frequency of an isotropic square plate (doubly symmetric, quoted as 19.61) was missing since the series functions in Ref. [65] was not a complete set. This is surely a mistake. As a matter of fact, the second dimensionless frequency parameter  $\omega a^2 \sqrt{\rho h/D}$  with  $\nu = 0.3$  in Table 4 of Ref. [65] by Gorman is 4.899 (plate dimension  $a \times a$ ), which can be easily transformed into 19.60 in terms of the dimensionless parameter  $\omega (2a)^2 \sqrt{\rho h/D}$  (plate dimension  $2a \times 2a$ ). It was clearly a misunderstanding by Rosales and Filipich [66].

Also, one can make another observation from Table 4 that the results of both the Ritz methods as well as the variation-based WEM serve as the upper bounds for the S-DSM solutions, as expected.

#### 415 5.3.2. Fully clamped case

A rectangular plate with fully clamped edges is a very common case in many engineering structures, whose free vibration analysis has received wide attention and extensive coverage in the literature. In Table 5 the first eight natural fre-

Table 5: Dimensionless frequency parameter for fully clamped rectangular plates with three aspect ratios. Results computed by the present method are compared with those obtained using other methods.

b/a	Method	$\lambda = 4\omega a^2 \sqrt{\rho h/D}$									signif.
		1	2	3	4	5	6	7	8	M = N	digits
0.5		(1,1)	(2,1)	(3,1)	(4,1)	(1,2)	(2,2)	(3,2)	(5,1)		
	S-DSM	98.31084	127.3039	179.0786	253.3230	255.9325	284.3050	333.0908	349.0107	5/11/16	5/6/7
	$FSA^{a}$	98.309	127.30	179.07	253.31	255.92	284.29	-	-	17	4
	$NSV^{b}$	97.542	125.751	177.613	-	255.678	283.509	331.85	-	1	2
	Ext. Kant. <sup>c</sup>	98.324	127.333	179.115	-	255.939	284.325	333.125	-	-	4
1		(1,1)	(1,2)	(2,1)	(2,2)	(1/3-3/1)	(1/3+3/1)	(2,3)	(3,2)		
	S-DSM	35.98519	73.39385	73.39385	108.2165	131.5808	132.2048	165.0004	165.0004	5/11/16	5/6/7
	FSA <sup>a</sup>	35.985	73.393	73.393	108.21	131.58	132.20	-	-	17	5
	$NSV^{b}$	35.112	72.899	72.899	107.47	131.63*	131.63*	164.39	164.39	1	2
	$UISSM^d$	35.9852	73.3938	**	108.2165	131.5808	132.2048	-	-	-	6
	IM $(DTS)^e$	35.98519	73.39385	73.39385	108.2165	131.5808	132.2048	-	-	360	7
	$GDQ^{f}$	35.985	73.394	73.394	108.21	131.58	132.20	165.00	165.00	24	5
	DSC(LK) <sup>g</sup>	35.989	73.407	73.407	108.25	131.62	132.24	165.07	165.07	24	4
	Ritz $(pb-2)^h$	35.985	73.394	73.394	108.22	131.58	132.20	165.00	165.00	16	5
	Ritz (plate) <sup>i</sup>	35.985	73.394	73.394	108.22	131.58	132.21	165.00	165.00	30	5
	Ritz (trig.) <sup>j</sup>	35.986	73.395	73.395	108.22	131.59	132.21	165.01	165.01	50	4
	Ritz (beam)k	35.992	73.413	73.413	108.27	131.64	132.24	_	_	6	3
	Ritz (poly.) <sup>l</sup>	35.985	73.395	73.395	108.22	131.78	132.41	_	_	6	3
	Ritz $(t-p)^m$	35.986	73.397	73.397	108.225	131.592	132.215	_	-	40	4
	Ext. Kant. <sup>c</sup>	35,999	73,405	73,405	108.24	131.90*	131.90*	165.02	165.02	_	3
2		(1,1)	(1,2)	(1,3)	(1,4)	(2,1)	(2,2)	(2,3)	(1,5)		
	S-DSM	24.57771	31.82597	44.76966	63.33075	63.98313	71.07625	83.27270	87.25267	5/11/16	5/6/7
	$UISSM^d$	24.5777	31.8260	44.7696	**	**	71.0763	**	87.2526	-	6
	IM $(DTS)^e$	24.57771	31.82598	44.76966	63.33076	63.98313	-	-	-	360	7
	$NSV^{a}$	24.358	31.438	-	-	63.920	70.877	-	-	1	2
	Ext. Kant. <sup>c</sup>	24.581	31.833	44.779	63.340	63.985	71.081	83.281	-	-	3

<sup>a</sup> Fourier Series based Analytical method [11]

<sup>c</sup> Extended Kantorovich [31–33]

<sup>e</sup> Iterative Method (Dual Trigonometric Series) [38]

<sup>g</sup> Discrete Singular Convolution (Lagrange's delta kernel) [67]

Ritz (plate characteristic functions) [68]

<sup>k</sup> Ritz (beam eigenfunctions) [15]

<sup>m</sup> Ritz (trigonometric functions and polynomials) [29]

<sup>b</sup> Novel Separation of Variables [40]

<sup>d</sup> Untruncated Infinite Series Superposition Method [9]

f Generalised Differential Quadrature [67] h Bits ( L 2 schwarzich) [22]

<sup>h</sup> Ritz (*pb*-2 polynomials) [22]
 <sup>j</sup> Ritz (trigonometric functions) [24]

<sup>*l*</sup> Ritz (orthogonal polynomials) [16]

quencies are obtained by S-DSM for three plate aspect ratios (b/a = 0.5, 1 and 2). These are compared with results obtained from thirteen other typical methods. The number of terms used in the basis functions for different methods and the number of significant digits are also included in the table wherever available. Numerical simulations suggest that all of the S-DSM results converge to the 5th (6th or 7th) digit with  $M = N \ge 5$  (11 or 16), which seems to be the fastest convergence rate compared with all other competing methods. Five among the thirteen methods are classified into the strong-form based methods, namely, the current S-DSM, Fourier series analytical method (FSA) [11], the novel separation of variable method (NSV) [40], untruncated infinite series superposition method (UISSM) [9] and iterative method based on dual trigonometric series (IM (DTS)) [38]. Evidently, all the Ritz methods [15, 16, 22, 24, 29, 68] using different ba-

sis functions and the extended Kantorovich method [31–33] belong to weak-form

based methods.

In Table 5, the results from the current S-DSM match closely with those by UISSM [9] and IM(DTS) [38] which are presumably the most accurate results among all of the thirteen methods other than the S-DSM. This high level of accuracy is expected since these three methods are based on strong formulation and use complete set of series. The results from these three methods provide over six digits precision. However, the method IM(DTS) uses a very large number of dual trigonometric series (360 × 360) and the UISSM [9] misses some of the natural frequencies (denoted by \*\* in Table 5). By using a 17 × 17 Fourier cosine series, FSA [11] leads to results with four to five digit accuracy. By using a 24 × 24 grid, the GQD [67] gives five digit accuracy results together with 23 ghost points extended from each edge whereas DSC [67] gives results up to four digit accuracy with the same grid size 24 × 24.

The Ritz method in Table 5 are based on six different basis functions [15, 16, 22, 24, 29, 68]. It can be found that all the results based on Ritz method serve as the upper bound as expected. The results in Ref. [22] using *pb*-2 polynomials and Ref. [68] using plate characteristic equations are of better accuracy than the others [15, 16, 24, 29]. Even though the trigonometric basis function adopted in

<sup>450</sup> Ref. [24] was proven to be applicable to higher order modes [23], the convergence rate is not so fast: a series with 50 terms give only four digit accuracy. The set of trigonometric functions and polynomials used in Ref. [29] gives accurate results for the completely free case (see Table 4) but its convergence rate is comparatively slower for the fully clamped case: a 40-term series only leads to four digit accu-

racy results. This might be due to the involvement of the penalty method in Ref. [29]. The extended Kantorovich methods [31–33] also lead to upper bound results with three digit accuracy. This is irrespective of the fact whether the reduction is following either an iterative procedure [31, 32] or an analytical procedure [33]. This is due to the nature of this method which will be further examined in Section 6.

Another interesting point worth mentioning is the so-called 'degenerate mode' for a square isotropic plate. For notational convenience, a mode with  $\hat{m}$  and  $\hat{n}$  half-waves in x and y directions respectively is denoted as a  $(\hat{m}, \hat{n})$  mode. If the nodal lines are assumed to be parallel to the x and y axes, there will be  $(\hat{m} - 1)$ 

and  $(\hat{n} - 1)$  nodal lines parallel to y and x coordinates respectively. However, this assumption is generally not valid for non-Levy cases. In Table 5, the notations (1/3-3/1) or (1/3+3/1) represent the first two so-called 'degenerate modes' with non-parallel nodal lines when considering the clamped isotropic square plates. The first four degenerate modes are shown in Fig. 3. It is clear that the nodal

<sup>470</sup> lines of the 5th (1/3-3/1) and the 16th (1/5-5/1) modes are essentially the diagonal lines of the rectangular plate whereas the nodal lines of the 6th (1/3+3/1) and the 17th (1/5+5/1) modes are not straight at all. These degenerate modes can not




Figure 3: The first four degenerate mode shapes for a clamped square isotropic plate ( $\nu = 0.3$ ), namely, the 5th (1/3-3/1), 6th (1/3+3/1), 16th (1/5-5/1) and the 17th (1/5+5/1) modes.

be predicted by the extended Kantorovich method [31–33] nor the separation of variable method given by Xing and Liu [40] (see the values with superscript '\*' in Table 5), but can be captured by other methods including the current S-DSM method. This is because of the problematic series used in the Kantorovich and the separation of variable methods. The details will be explained in Section 6.

### 5.4. Three other practical cases

480

475

The free vibration of a rectangular plate with different classical boundary conditions have been covered by many investigations such as Leissa's classical monograph [69]. Nevertheless, there are relatively very few accurate results reported in the literature. In this section, we revisit three cases with particular practical importance in engineering by using the present S-DSM in order to provide exact solutions. The three cases are: a cantilever plate (CFFF), a hinged plate (SFFF)

- <sup>485</sup> and a plate with three edges clamped and the fourth edge free. All of the S-DSM results presented in this section are accurate up to six digit precision so that they can be used for benchmark purposes.
- The cantilever plate problem is of common industrial interest. In particular, an aircraft wing in aeronautical engineering can be approximately modelled as a cantilevered plate in the first instance. This problem has been studied extensively 490 both numerically and experimentally. The first eight natural frequencies with six digit accuracy are shown in Table 6, where 'S' and 'A' stand for the symmetric and antisymmetric natural modes. In the first part of Table 6, the S-DSM results with  $\nu = 0.3$  are compared with those by four types of Ritz methods [15, 22, 24, 29] as well as by the Fourier series based analytical method [11]. In the 495 second part of Table 6, the S-DSM results with  $\nu = 0.333$  are compared with the Gorman's superposition method [70]. The Ritz methods (weak-form based) in Refs. [15, 22, 24, 29] give the upper-bound solutions while the boundedness of the Fourier series based analytical method [11] (strong-form based) is apparently case dependent. The results by Gorman's superposition method [70] provide accurate 500 results up to four digit accuracy, all of which coincide with the first four digit of the results from the present method. The first four mode shapes of a CFFF plate with  $b/a = 0.5, \nu = 0.3$  are illustrated in Fig. 4. The first and third modes are symmetric whilst the second and fourth ones are antisymmetric.

Table 6: Dimensionless natural frequencies for a CFFF plate computed by the current S-DSM for three plate aspect ratios and two Poisson's ratios. Side by side are the results by Fourier series based analytical method [11], three Ritz methods using different admissible functions [15, 22, 24, 29] and Gorman's superposition method [70].

	Method	$\lambda = 4\omega a^2 \sqrt{ ho h/D}$								
b/a		1	2	3	4	5	6	7	8	
$\nu = 0$	).3									
0.5		S	А	S	А	S	А	S	S	
	S-DSM	3.43923	14.8013	21.4331	48.1758	60.1478	92.5154	93.1014	118.447	
	FSA [11]	3.439	14.800	21.430	48.171	60.143	92.507	_	_	
1		S	А	S	S	А	S	S	А	
	S-DSM	3.47100	8.50619	21.2839	27.1987	30.9542	54.1836	61.2534	64.1420	
	FSA [11]	3.470	8.504	21.279	27.201	30.948	54.185	_	_	
	Ritz (t-p) [29]	3.471	8.507	21.285	27.199	30.957	54.188	_	_	
	Ritz (trig.) [24]	3.4711	8.5066	21.285	27.199	30.956	54.187	61.255	64.142	
	Ritz (pb-2) [22]	3.4714	8.5083	21.288	27.199	30.962	54.195	61.260	64.163	
	Ritz (beam)[15]	3.4917	8.5246	21.429	27.331	31.111	54.443	_	_	
2		S	А	S	S	А	S	S	А	
	S-DSM	3.49279	5.35093	10.1805	19.0747	21.8379	24.6698	31.4252	34.0283	
$\nu = 0$	).333									
1		S	А	S	S	А	S	S	А	
	S-DSM	3.45955	8.35603	21.0887	27.0645	30.5510	53.5228	61.1157	63.6162	
	GSM [70]	3.459	8.356	21.09	27.06	30.55	53.53	61.12	63.62	
2		S	А	S	S	А	S	S	А	
	S-DSM	3.48693	5.27817	10.0323	18.8402	21.7831	24.5540	31.0664	33.8824	
	GSM [70]	3.487	5.278	10.03	18.84	21.78	24.55	31.07	33.88	




Figure 4: The first four mode shapes of a cantilevered isotropic rectangular plate ( $b/a = 0.5, \nu = 0.3$ ).

Table 7 shows natural frequencies for the other two cases, i.e., SFFF and 505 CCCF. A SFFF rectangular plate is a model for hinged gates encountered frequently, for example, in the field of civil, aeronautical and hydraulic engineering. However, this case has only received sporadic attention [15]. It should be emphasised that the first mode for a SFFF plate is rigid body rotation mode corresponding to zero natural frequency. This zero natural frequency can be captured 510 by the current S-DSM due to the application of the WW algorithm. Table 7 includes only nonzero natural frequencies of a SFFF plate starting from the second mode. Meanwhile, a plate with three clamped and one free edges is another case with much practical importance. The results by the current S-DSM methods are compared with those by three Ritz methods [15, 19, 29] and the extended Kan-515 torovich method [32]. In both SFFF and CCCF cases, the results obtained by the Ritz methods in Refs. [15, 19] and the extended Kantorovich method [32] in Table 7 only have two digit precision, and the results from Ref. [29] have four digit precision, which are compared to the present S-DSM results which have six figure accuracy. It should be noted that all of the weak-form based solutions in 520 Refs. [15, 19, 29, 32] serve as the upper bound solutions. This is to be expected.

Table 7: Dimensionless nonzero natural frequencies for the SFFF and CCCF cases with different aspect ratios. The results of the current S-DSM are compared with those obtained by three Ritz methods [15, 19, 29] and extended Kantorovich method [32].

b/a	Method	$\lambda = 4\omega a^2 \sqrt{\rho h/D}$								
SFFF	1									
		2	3	4	5	6	7	8	9	
0.5	S-DSM	13.0387	14.8448	42.8417	48.5443	82.9967	91.8028	103.169	122.651	
1	S-DSM	6.64372	14.9015	25.3757	26.0005	48.4495	50.5785	58.7420	65.1796	
	Ritz (t-p) [29]	6.644	14.902	25.376	26.001	48.450	50.579	_	_	
	Ritz (beam) [15]	6.6480	15.023	25.492	26.126	48.711	50.849	_	_	
2	S-DSM	3.36705	8.70022	15.2733	17.3163	19.2929	26.3651	32.8673	38.2112	
CCCF	F									
		1		3	4	5	6	7	8	
0.5	S-DSM	31.1010	70.1452	103.398	128.860	144.088	204.755	207.237	259.661	
	Ext. Kant. [32]	31.703	70.520	104.234	129.023	144.964	205.222	205.222	259.867	
1	S-DSM	23.9184	39.9953	63.2159	76.7082	80.5661	116.650	122.225	134.427	
	Ext. Kant. [32]	24.013	40.200	63.319	76.890	80.698	116.84	122.32	_	
	Ritz (t-p) [29]	23.921	39.999	63.224	76.713	80.576	116.665	_	-	
	Ritz (pb-2) [19]	23.97	40.12	63.43	76.72	-	-	-	_	
	Ritz (beam) [15]	24.020	40.039	63.493	76.761	80.713	116.80	_	-	
2	S-DSM	22.6318	26.0188	33.7543	46.7023	61.8658	65.0787	65.9093	74.1859	
	Ext. Kant. [32]	22.672	26.057	33.806	_	61.915	_	65.947	74.227	

## 6. Discussions of and insight into different analytical methods for free vibration of rectangular plates

The comparison of the current S-DSM with a wide range of existing methods in the last section enables the discussion of different methods for free vibration analysis of rectangular plates. In Section 6.1, different series-based solutions are classified into three types and the completeness of series solution is discussed. Then an explanation is given in Section 6.2 for why closed-form solution is available only for Levy-type plates. Finally, Section 6.3 gives specific as well as general conclusions on the suitability or otherwise of various analytical methods for the free vibration of rectangular plates.

### 6.1. Three types of series solutions and discussion on the completeness

In the literature, possible exact solutions for non-Levy type solutions are generally available only in series form, but different series solutions have different attributes regarding the convergence and accuracy of the solution. Irrespective of whether the method is strong- or weak-form based, there are mainly three types of solutions for free vibration analysis of rectangular plates.

#### 6.1.1. The first type of solutions

535

The first type of solutions is of the following series form

$$W(x,y) = X(x)Y(y) = \sum_{m,n=1}^{\infty} C_{mn}X_m(x)Y_n(y).$$
 (46)

In Eq. (46) both of the basis functions  $X_m(x)$  and  $Y_n(y)$  should form a complete set for the 1D functions X(x) and Y(y) within the corresponding intervals. The 540 series solution of Eq. (46) therefore form a complete series expansion in the defined domain, according to the statement on page 56 of Ref. [71]. The coefficients  $C_{mn}$  are determined by the GDE and/or the BC. The above type of series is identical if the x and y are interchanged in the expressions. Alternatively, it can be said that the expressions of the series of Eq. (46) are symmetric in terms of the 545 variables x and y. This also includes four subtypes.

- (i) Both  $X_m(x)$  and  $Y_n(y)$  are obtained by solving 1D functions X(x) and Y(y)with the corresponding BC of an appropriate equivalent beam. The unknown coefficients  $C_{mn}$  are determined from the GDE and BC strongly or weakly. For example, Ritz [3] ingeniously made the assumption that the eigenmodes of a completely free plate is described in the form of Eq. (46), where  $X_m(x)$ and  $Y_n(y)$  are the characteristic functions of the corresponding elastic beams with free edges. Similar idea was used later by Warburton [14], Leissa [15] and Ding [72] covering plates with various BC.
- (ii) There are also orthogonal series satisfying all the geometric BC of the plate 555 [16, 19, 23], whose coefficients are determined by satisfying the GDE. For example, Bhat [16] proposed a set of orthogonal polynomials obtained from Gram-Schmidt process, which is modified by Liew *et al.* to pb-2 polynomials and applied to various plate problems [19–22]. Beslin and Nicolas [23] proposed a hierarchical trigonometric set applicable to medium frequency 560 range which was then used by Dozio [24] in his Ritz method.
  - (iii) Sakata and Hosokawa [38] used double trigonometric series. This series satisfies the GDE and part of the BC, and the rest of the BC are then transferred into an infinite set of simultaneous equations.
- (iv) Li et al. [11] used a complete 2D Fourier cosine series supplemented with 565 several 1D Fourier series which can be applied to plates with various BC. Satisfying the BC and GDE in strong form leads to the final eigenvalue problem. Monterrubio and Ilanko [29] used a complete set which is combined by trigonometric functions and polynomials, and the constraints were modelled by using the penalty method. 570
- However, all of the above methods based on Eq. (46) are not very computational economic. If  $m \in [1, M]$  and  $n \in [1, N]$  are taken, there will be  $M \times N$  number of  $C_{mn}$  involved in the computation. Besides, subtypes (i) and (ii) are essentially suitable for plates with uniformly prescribed BC on each edge and subtype (iii) was only applied to fully clamped case. In terms of numerical stability, almost 575 all the solutions of subtype (i) [14, 15, 72] and some of subtype (ii) [16, 19–22] generally experience numerical singularity when evaluated at higher orders. The

subtype (iv) solutions may also lead to numerical singularity either arising from

modelling general BC as elastic constraints [11] or from the artificial penalty values which may introduce round-off errors [29]. The singularity might become more sever under certain specific BC. This may prevent the method from computing highly accurate results, particularly within higher frequency range. To sum up, the above four subtypes of series solutions appear to have no specific mathematical significance with respect to the convergence and accuracy of their results.

#### 585 6.1.2. The second type of solutions

590

The second type of solutions take the form:

$$W(x,y) = X^*(x)Y(y),$$
 (47)

where the solution component  $X^*(x)$  is the pre-assumed solution in the x direction whereas  $\hat{Y}(y)$  is deduced analytically from the GDE based on  $X^*(x)$ . (Of course, Eq. (47) is also a representative of  $W(x, y) = Y^*(y)\hat{X}(x)$  by just interchanging the variables x and y.) Notice that the type of solutions described in Eq. (47) also include the solutions in which the  $X^*(x)$  is expressed in terms of a complete

series (spectral method). In this case,  $X^*(x) = \sum_{m=1}^{\infty} C_m X_m^*(x)$  and thus W(x, y) =

 $\sum_{m}^{\infty} C_m X_m^*(x) \hat{Y}_m(y)$ , where  $\hat{Y}_m(y)$  are derived analytically from the GDE based on  $X_m^*(x)$ .

Unfortunately, the type of solution based on Eq. (47) are incapable of giving exact solution with the only exception for Levy-type plates. This is because this 595 type of solutions are based on a problematic assumption that the solution component in only the x direction is chosen a priori [6, 32]. This is obviously not a 'fully physical' assumption for the general case. Actually, the solution components in both x and y directions should be obtained simultaneously when solving the original eigen-boundary value problem. To look it from another aspect, the 600 assumption of Eq. (47) is equivalent to enforcing the nodal lines of the mode shapes of rectangular plates to be parallel to the plate edges, which is not a 'physical' assumption for the general case. The type of solutions of Eq. (47) have been used in the Kantorovich method [6] and its derivatives like the extended Kantorovich method [31–33] which only leaded to approximate solutions due to 605 the aforementioned reasons. For example, Eq. (7) in Ref. [32] is obviously an approximate assumption by taking  $\delta W = X\delta Y + Y\delta X = Y\delta X$ , that is why it only gave approximate results. Consequently, as can be seen from Tables 5 and 7 (non-Levy type cases), all of the results by Kantorovich-type methods [31–33] are not sufficiently accurate which can not be easily improved, no matter whether 610

the reduction procedure is realised iteratively [31, 32] or analytically [33]. Also, as pointed out in Refs. [32, 38], the Kantorovich-type methods are incapable of predicting mode shapes for plates whose nodal lines are not parallel to the x and y

620

axes. Notice that this statement does not necessarily imply that the methods based on the assumption of Eq. (47) will always give accurate solution for the natural modes whose nodal lines are parallel to both axes. The appearance of nodal lines parallel to axes can also occur because of the symmetry of the boundary conditions for non-Levy cases (e.g., for fully clamped or completely free plates), whose natural frequencies can not be predicted accurately by the method based on Eq. (47). It should be noted that the expression of Eq. (47) does not remain identical when interchanging the variables x and y: the expression of Eq. (47) is not

# 6.1.3. The third type of solutions

symmetric in terms of the variables x and y.

The third type of solutions can be seen as a combination of two sets of the second type of solutions in Eq. (47) incorporating with series expansion (spectral method), namely,

In Eq. (48), the series  $X_m^*(x)$  and  $Y_n^*(y)$  are complete sets for 1D functions with

$$W(x,y) = \sum_{m=1}^{\infty} X_m^*(x) \hat{Y}_m(y) + \sum_{n=1}^{\infty} Y_n^*(y) \hat{X}_n(x) .$$
(48)

- arbitrary boundary conditions, whereas  $\hat{Y}_m(y)$  and  $\hat{X}_n(x)$  are determined analyti-625 cally based on the GDE. Obviously, each component  $X_m^*(x)Y_m(y)$  or  $Y_n^*(y)X_n(x)$ and thus their sum in the form of Eq. (48) satisfy the GDE exactly. Moreover, it can be proven mathematically that the series solution of Eq. (48) form a complete set for the solution space of the GDE (within the defined region) with all of the BC remaining unspecified. Also, the evaluation of such a series solution 630 on the boundaries form a complete set for any arbitrary BC. Apparently, this type of series solution of Eq. (48) is physically more reasonable. It is understandable that the solutions based on Eq. (48) have the superiority to approach the exact solutions over the previous two types of solutions. Besides, this type of series is supposed to be very computationally economic. When  $m \in [1, M]$  and  $n \in [1, N]$ 635 for a GDE with the highest derivative order (*HDE*), only  $HDE \times (M + N)$  unknowns are involved. This is a much smaller number compared with that of Eq. (46). It is clear from the formulation in Sections 2 and 3 that the current S-DSM belongs to the third type. It is worth pointing out that Gorman's superposition method [7, 8] (GSM) is quite similar with the series solution used in S-DSM. The 640 difference is that the series solution of GSM is a representation of the solution
- space corresponding to the GDE with specific BC whereas that of the S-DSM is a representation of the solution space of GDE with BC unspecified. Therefore, the solution space of GSM can be regarded a subspace of that of the current S-DSM.

### 645 6.1.4. Completeness of series solutions

Apart from the above three types of series, there were some other discussions in the literature [11, 66, 73] on the completeness of the series solutions for free vibration of plates. Hurlebaus et al. [73] used a Fourier cosine series solution whose completeness is questioned by Rosales and Filipich [66]. Rosales and Filipich [61, 66] used a variation-based whole element method (WEM) based on a 650 complete set of trigonometric functions in  $L_2$ . Although these series solutions were claimed to be capable of calculating the exact natural frequencies and mode shapes, it later appeared to be untrue based on the very slow convergence rate. As pointed out by Li et al. [11], this is maybe because their series is smooth for only the first- and second-order derivative which prevented the method to compute the 655 natural frequencies and mode shapes to any arbitrary accuracy. Referring to Gorman's superposition method [65] (GSM), the arguments by Rosales and Filipich [66] appear to be a misunderstanding. In fact, the series function used in GSM [65] does form a complete set for the studied cases with specific boundary conditions. Consequently, it exhibits a much faster convergence rate than that of the 660 WEM [66], as evident in Table 4.

Besides, sufficient number of terms to be used in the series solution is a crucial factor. Here two examples are worth mentioning.

- (i) Due to the non-existence of computers in 1909, Ritz [3] used only the *domi*nant terms  $X_m(x)Y_n(y)\pm X_n(x)Y_m(y)$  of the first type series in Eq. (46) and therefore, the results deteriorated for the modes higher than, say, the tenth one, see Table 3. This is because the role played by *non-dominant* terms becomes important for higher modes.
- (ii) It is worth noting that the so-called novel separation of variable method (NSV) proposed by Xing and Liu [40] is not really an exact method for 670 non-Levy plates as claimed by the authors. It can be seen from Table 5 that their solutions are smaller than the accurate results and have only two digit precision. Bahrami et al. [42] have given a clear explanation for why their method [40] is not exact. Here an interpretation from another angle is given. The solutions in Ref. [40] can be regarded as using only one but denomi-675 nate term in the series of Eq. (48) which is not a complete series solution for non-Levy type plates. Therefore, their results in Ref. [40] can be regarded as approximate solutions. This is quite similar to the current S-DSM with only one term in the series. This becomes evident by recalling the aforementioned boundedness analysis for the CCCC case in Section 5.1. For example, when 680 M = N = 2 as in Table 1, the results of the current S-DSM are smaller than the converged results but more accurate than those of Ref. [40]. As M = N increases, the results converge from below. Similar reasons apply to the symplectic elasticity method [43–45] which gives exact solutions only

#### for Levy-type plates but not so for non-Levy-type plates.

The results of the above two cases are not accurate due to the insufficiency of the series terms used.

#### 6.2. Discussion on the closed-form exact solution

690

As mentioned earlier, the exact solution without resorting to series solution for free vibration of rectangular plates is only limited to Levy type plates with simple [4] and/or guided supports [5] on two opposite edges. (Navier solution is a special case when all edges of the plate are simply supported.) This has been universally acknowledged, but not sufficiently explained. This section aims to provide physical and mathematical insights into this issue.

It will be instructive to look at this problem from a wave propagation point of view (physically) in conjunction with spectral concept (mathematically). Physically, a natural mode shape of a structure is essentially a standing wave with the natural frequency propagating on the structure. It can be seen as a superposition of a series of waves with different wavenumbers travelling forward and backward

- with the same frequency. These waves reflect back when they reach the boundaries. Mathematically, the separation of variables used in Eq. (5) leads to the characteristic equation of Eq. (6), which defines the relationship among the wave parameters q, p and the natural frequency  $\omega$ . Considering both the physical and mathematical aspects together will make physical meaning of the characteristic equation more clear: a wave with parameter q and natural frequency  $\omega$  travelling
- in the x direction will lead to pairs of forward and backward waves with parameters p in the y direction which are the roots of the characteristic equation of Eq. (6) and vice versa.

For Levy-type plates, when transverse waves are propagating between a pair
of simple or guided constraints, they will reflect back in such a way that all the harmonic waves in this direction can be decoupled into sine or cosine waves. As a results, the deformation amplitude in the corresponding direction can be exactly represented by sinusoidal functions and the deformation amplitude in the other direction can be derived analytically. This is the only case in which the solution
<sup>715</sup> component in one direction can be assumed *a priori* and the solutions in the form of Eq. (47) can lead to closed-form exact solutions. Also, the nodal lines of the mode shape of Levy-type plates are always parallel to the axes. For non-Levy-

- type plates, the solution components in x or y direction can not be assumed *a* priori alone and should be calculated simultaneously. Furthermore, as discussed in the previous section, the solution should be general enough to form a complete
- <sup>720</sup> In the previous section, the solution should be general enough to form a complete solution space of the GDE with the corresponding BC. Therefore, one can come to the conclusion that the Levy-type cases are the only special cases where the solution components X(x) of Eq. (47) can be assumed *a priori* which allows

exact solutions. The exact solutions for non-Levy type cases are only available in series form.

6.3. Conclusions on analytical methods for free vibration of rectangular plates

Based on the above discussion, the following observations can be made on the analytical methods for free vibration analysis of plates regardless of the fact whether the method is based on strong- or weak-form.

- (i) The exact solutions for non-Levy plate are only available in series form constituting a complete set for the complete solution space of the GDE.
  - (ii) The expression of the series should be identical if the variables x and y are interchanged in the expression, i.e., the series expression should be *symmet*-*ric* with respect to the variables x and y.
- (iii) The convergence rate of the series solution depends on how the GDE and BC are satisfied. More precisely, the better the series solution satisfies the GDE and all BC (both geometric and natural BC), the higher convergence rate it will behave. Also, smoothness with respect to the highest derivative in the GDE should be guaranteed.
- (iv) The numerical stability is another important issue when the series is evaluated at higher orders. This is closely related to the orthogonal properties of the chosen series. The numerical stability is usually the main obstacle for most of the other analytical methods pursuing exact results in the literature, because the orthogonality of their series terms may becomes weaker for higher orders and therefore leads to ill-conditioning matrices.
  - (v) With truncated series function, the weak-form methods normally give upper bound solution for the natural frequencies, while the boundedness of strongform methods is case dependent.

The current S-DSM belongs to strong-form method and satisfies the above (i)-(iv) points. Consequently, its results converge to exact results with a very fast convergence rate. The numerical stability for any high order series in the current S-DSM is guaranteed by the strong orthogonality of the Fourier series on the boundaries. This is evident from the diagonal structure of the coefficient matrices as shown by Eq. (C.1) in Appendix C. Moreover, the application of the enhanced WW algorithm serves as an efficient and highly reliable solution technique for the onsuing transcendental aigenvalue problem. Consequently, any required net

- the ensuing transcendental eigenvalue problem. Consequently, any required natural frequencies can be computed within any desired accuracy. Therefore, it is completely justifiable to consider the current S-DSM as an exact method. In addition, it should be emphasised that unlike the other existing methods, the present
- <sup>760</sup> method is a much more versatile method providing a unified DS matrix to deal with arbitrarily prescribed boundary conditions.

### 7. Conclusions

An exact spectral dynamic stiffness method (S-DSM) has been developed for free vibration analysis of rectangular plates with arbitrary boundary conditions. This has been achieved based on a series-type general solution satisfying the gov-765 erning differential equation exactly. The S-DSM has been formulated in a systematic way making use of symbolic calculation. The method provides a unified solution to obtain the natural frequencies for any arbitrary boundary conditions. By means of the modified Fourier series, any prescribed boundary conditions can be transformed into displacement or force vectors which are related by the spectral-770 dynamic stiffness matrix. The modified Fourier series was introduced to keep the symplecticity of the formulation, so as to facilitate the application of the Wittrick-Williams algorithm. As the solution technique, the Wittrick-Williams algorithm has been enhanced with several elegant and efficient techniques. The S-DSM solutions have been validated by and compared with a wide range of existing exact 775

and analytical solutions. The computed S-DSM results are accurate to all figures presented, which can serve as benchmark solutions. The superiority of the proposed S-DSM has been demonstrated in terms of its excellent computational efficiency, accuracy and robustness. It has been shown that the proposed S-DSM

has as much as 100-fold advantage in computational speed over the conventional finite element method. Based on the comparison, a comprehensive discussion has been made for a wide range of analytical methods for free vibration analysis of plates where physical and mathematical insights have been gained. Some instructive conclusions have been drawn for general series-based analytical solu-

tions. The proposed method has recently been extended by the authors to complex composite plate assemblies [74, 75] with non-classical boundary conditions which include uniform or non-uniform elastic constraints [76], point or partial supports or a mixture of them in any combination.

### Appendix A. Modified Fourier basis function and the corresponding modified Fourier series

The general solution of the GDE with unspecified boundary conditions is pursued by using the spectral method [77]. Any arbitrary one-dimensional function  $f(\xi), \xi \in [-L, L]$  can be represented by the following modified Fourier basis function.

$$\mathcal{T}_{l}(\gamma_{ls}\xi) = \begin{cases} \cos(\frac{s\pi}{L}\xi) & l=0\\ \sin\left((s+\frac{1}{2})\frac{\pi}{L}\xi\right) & l=1 \end{cases}, \quad \xi \in [-L,L], \quad s \in \mathbb{N}, \qquad (A.1)$$

where  $\mathbb{N} = \{0, 1, 2, ...\}$  is the non-negative integers set. It can be proved mathematically that the above basis functions form a complete orthogonal set.

As pointed out by Bracewell [78], there are three versions of Fourier series transformation formula in common use, in which the third version provides the symmetry of the forward and inverse Fourier transformation, and importantly, it can eliminate the dependence of the length of the integral range. Therefore,  $f(\xi)$  can represented by the modified Fourier series as follows

$$f(\xi) = \sum_{\substack{s \in \mathbb{N} \\ l \in \{0,1\}}} F_{ls} \frac{\mathcal{T}_l(\gamma_{ls}\xi)}{\sqrt{\zeta_{ls}L}}, \ F_{ls} = \int_{-L}^{L} f(\xi) \frac{\mathcal{T}_l(\gamma_{ls}\xi)}{\sqrt{\zeta_{ls}L}} \mathrm{d}\xi,$$
(A.2)

where  $s \in \mathbb{N}$  and

790

$$\zeta_{ls} = \begin{cases} 2 & l = 0 \text{ and } s = 0\\ 1 & l = 1 \text{ or } s \ge 1 \end{cases}$$
(A.3)

The hyperbolic functions  $\mathcal{H}_l(\Gamma\xi)$  with the definitions in Eq. (13) can be transformed into Fourier series as follows based on Eq. (A.2):

$$\mathcal{H}_{l}(\Gamma\xi) = \sum_{s \in \mathbb{N}} \frac{2(-1)^{s} \Gamma \mathcal{H}_{l}^{*}(\Gamma L)}{\sqrt{\zeta_{ls} L} (\Gamma^{2} + \gamma_{ls}^{2})} \frac{\mathcal{T}_{l}(\gamma_{ls}\xi)}{\sqrt{\zeta_{ls} L}}, \qquad (A.4)$$

where  $\mathcal{H}_{l}^{*}(\Gamma L) = \mathrm{d}\mathcal{H}_{l}(\Gamma \xi)/(\Gamma \mathrm{d}\xi)|_{\xi=L}$  following the definition of Eq. (15).

### Appendix B. Infinite sets of algebraic equations based on Eq. (20)

The expressions of  $W_a^{kj}$  and  $W_b^{kj}$  in Eq. (20a) yield the following two equations respectively

$$W^{kj}\Big|_{x=a} = \sum_{m\in\mathbb{N}} (-1)^m \left[A_{1km} \mathcal{H}_j(p_{1km}y) + A_{2km} \mathcal{H}_j(p_{2km}y)\right] + \sum_{n\in\mathbb{N}} \left[B_{1jn} \mathcal{H}_k(q_{1jn}a) + B_{2jn} \mathcal{H}_k(q_{2jn}a)\right] \mathcal{T}_j(\beta_{jn}y) = \sum_{n\in\mathbb{N}} W_{ajn} \mathcal{T}_j(\beta_{jn}y) / \sqrt{\zeta_{jn}b}, \quad (B.1a)$$

$$W^{kj}\Big|_{y=b} = \sum_{n\in\mathbb{N}} (-1)^n \left[ B_{1jn} \mathcal{H}_k(q_{1jn}x) + B_{2jn} \mathcal{H}_k(q_{2jn}x) \right] + \sum_{m\in\mathbb{N}} \left[ A_{1km} \mathcal{H}_j(p_{1km}b) + A_{2km} \mathcal{H}_j(p_{2km}b) \right] \mathcal{T}_k(\alpha_{km}x) = \sum_{m\in\mathbb{N}} W_{bkm} \mathcal{T}_k(\alpha_{km}x) / \sqrt{\zeta_{km}a} , \qquad (B.1b)$$

The two infinite sets of algebraic equation can be obtained by first substituting the expressions for  $A_{1km}$ ,  $A_{2km}$ ,  $B_{1jn}$  and  $B_{2jn}$  in Eqs. (24) and (25) into  $W_a^{kj}$  and  $W_a^{kj}$  in Eq. (20) and then applying the Fourier series formulae of Eq. (A.4) on the hyperbolic functions to give

$$W_{ajn} = \sum_{m \in \mathbb{N}} \frac{2(-1)^{m+n} \left[ V_{bkm} - \left( \nu \alpha_{km}^2 + \beta_{jn}^2 \right) \phi_{bkm} / \zeta_{km} \right]}{\sqrt{ab} (p_{1km}^2 + \beta_{jn}^2) (p_{2km}^2 + \beta_{jn}^2)} + \frac{1}{\sqrt{\chi^2 + 4\kappa}} \left\{ \left[ \zeta_{jn} V_{ajn} - \left( \nu \beta_{jn}^2 - q_{1jn}^2 \right) \phi_{ajn} \right] \frac{\mathcal{TH}_k(q_{1jn}a)}{q_{1jn}} - \left[ \zeta_{jn} V_{ajn} - \left( \nu \beta_{jn}^2 - q_{2jn}^2 \right) \phi_{ajn} \right] \frac{\mathcal{TH}_k(q_{2jn}a)}{q_{2jn}} \right\}$$
(B.2)

and

$$W_{bkm} = \frac{1}{\sqrt{\chi^2 + 4\kappa}} \left\{ \left[ \zeta_{km} V_{bkm} - \left(\nu \alpha_{km}^2 - p_{1km}^2\right) \phi_{bkm} \right] \frac{\mathcal{T}\mathcal{H}_j(p_{1km}b)}{p_{1km}} - \left[ \zeta_{km} V_{bkm} - \left(\nu \alpha_{km}^2 - p_{2km}^2\right) \phi_{bkm} \right] \frac{\mathcal{T}\mathcal{H}_j(p_{2km}b)}{p_{2km}} \right\} + \sum_{n \in \mathbb{N}} \frac{2(-1)^{m+n} \left[ V_{ajn} - \left(\alpha_{km}^2 + \nu \beta_{jn}^2\right) \phi_{ajn} / \zeta_{jn} \right]}{\sqrt{ab} (q_{1jn}^2 + \alpha_{km}^2) (q_{2jn}^2 + \alpha_{km}^2)} , \quad (B.3)$$

<sup>795</sup> where  $\mathcal{TH}_l(\Xi) = \mathcal{H}_l(\Xi)/\mathcal{H}_l^*(\Xi)$ . Another two infinite sets of algebraic equations based on  $M_a^{kj}$  and  $M_b^{kj}$  can be arrived at following analogous procedure as above. Finally these four infinite sets of equations can be rewritten in matrix form as shown in Eq. (26).

### Appendix C. Analytical expressions for the coefficient matrices in Eq. (26)

800

The notations introduced earlier make the expressions for the coefficient matrices of Eq. (26) highly symbolic and simplified and thus easy to be implemented in a computer program.

If the numbers of terms in the series in x and y coordinates are M and N respectively (i.e.,  $(m \in [0, M - 1] \text{ and } n \in [0, N - 1])$ ), all of the four matrices  $A_{W\Phi}^{kj}, A_{WV}^{kj}, A_{M\Phi}^{kj}$  and  $A_{MV}^{kj}$  will be  $(M+N) \times (M+N)$  matrices with the same structure as follows:

$$\boldsymbol{A} = \begin{bmatrix} \boldsymbol{A}(n,n)|_{n=0} & 0 & 0 & |\boldsymbol{A}(n,m)|_{\substack{n=0 \ m=0}} & \cdots & \boldsymbol{A}(n,m)|_{\substack{n=0 \ m=M-1}}}\\ 0 & \ddots & 0 & | & \vdots & \ddots & \vdots \\ 0 & 0 & \boldsymbol{A}(n,n)|_{n=N-1} & \boldsymbol{A}(n,m)|_{n=N-1} \cdots & \boldsymbol{A}(n,m)|_{\substack{n=N-1 \ n=M-1}}}\\ -\bar{\boldsymbol{A}}(\overline{m},\overline{n})|_{\substack{m=0 \ n=0}} & \cdots & \bar{\boldsymbol{A}}(\overline{m},\overline{n})|_{\substack{m=0 \ n=N-1}} & \bar{\boldsymbol{A}}(\overline{m},\overline{m})|_{m=0} & \bar{\boldsymbol{0}} & \bar{\boldsymbol{0}} & \boldsymbol{0} \\ \vdots & \ddots & \vdots & | & 0 & \ddots & 0\\ \boldsymbol{A}(m,n)|_{\substack{m=M-1 \ n=0}} \cdots & \boldsymbol{A}(m,n)|_{\substack{m=M-1 \ n=N-1}} & 0 & 0 & \boldsymbol{A}(m,m)|_{m=M-1} \end{bmatrix}$$
(C.1)

The entries of these four matrices can be expressed in a concise and simplified form as

$$\begin{split} \mathbf{A}_{W\Phi}^{kj}(n,n) &= -(\Sigma_{1}\Upsilon_{1} - \Sigma_{2}\Upsilon_{2})/\Upsilon_{0} & \mathbf{A}_{W\Phi}^{kj}(n,m) = -\Sigma_{5}\Sigma_{7} \\ \mathbf{A}_{W\Phi}^{kj}(m,n) &= -\Sigma_{6}\Sigma_{8} & \mathbf{A}_{W\Phi}^{kj}(m,m) = -(\Sigma_{3}\Upsilon_{3} - \Sigma_{4}\Upsilon_{4})/\Upsilon_{0} \\ \mathbf{A}_{WV}^{kj}(n,n) &= (\Upsilon_{1} - \Upsilon_{2})/\Upsilon_{0} & \mathbf{A}_{WV}^{kj}(n,m) = \Sigma_{7} \\ \mathbf{A}_{WV}^{kj}(m,n) &= \Sigma_{8} & \mathbf{A}_{WV}^{kj}(m,m) = (\Upsilon_{3} - \Upsilon_{4})/\Upsilon_{0} \\ \mathbf{A}_{M\Phi}^{kj}(n,n) &= -(\Sigma_{1}^{2}\Upsilon_{1} - \Sigma_{2}^{2}\Upsilon_{2})/\Upsilon_{0} & \mathbf{A}_{M\Phi}^{kj}(n,m) = -\Sigma_{9}\Sigma_{7} \\ \mathbf{A}_{MV}^{kj}(m,n) &= (\Sigma_{1}\Upsilon_{1} - \Sigma_{2}\Upsilon_{2})/\Upsilon_{0} & \mathbf{A}_{MV}^{kj}(m,m) = -(\Sigma_{3}^{2}\Upsilon_{3} - \Sigma_{4}^{2}\Upsilon_{4})/\Upsilon_{0} \\ \mathbf{A}_{MV}^{kj}(n,n) &= (\Sigma_{1}\Upsilon_{1} - \Sigma_{2}\Upsilon_{2})/\Upsilon_{0} & \mathbf{A}_{MV}^{kj}(n,m) = \Sigma_{6}\Sigma_{7} \\ \mathbf{A}_{MV}^{kj}(m,n) &= \Sigma_{5}\Sigma_{8} & \mathbf{A}_{MV}^{kj}(m,m) = (\Sigma_{3}\Upsilon_{3} - \Sigma_{4}\Upsilon_{4})/\Upsilon_{0} \end{split}$$

where

$$\begin{split} & \Upsilon_{0} = \sqrt{\chi^{2} + 4\kappa} , \qquad \Sigma_{0} = 2(-1)^{m+n} , \\ & \Upsilon_{1} = \mathcal{T}\mathcal{H}_{k}(q_{1jn}a)/q_{1jn} , \quad \Upsilon_{2} = \mathcal{T}\mathcal{H}_{k}(q_{2jn}a)/q_{2jn} , \\ & \Upsilon_{3} = \mathcal{T}\mathcal{H}_{j}(p_{1km}b)/p_{1km} , \quad \Upsilon_{4} = \mathcal{T}\mathcal{H}_{j}(p_{2km}b)/p_{2km} , \\ & \Sigma_{1} = \nu\beta_{jn}^{2} - q_{1jn}^{2} , \qquad \Sigma_{2} = \nu\beta_{jn}^{2} - q_{2jn}^{2} , \\ & \Sigma_{3} = \nu\alpha_{km}^{2} - p_{1km}^{2} , \qquad \Sigma_{4} = \nu\alpha_{km}^{2} - p_{2km}^{2} , \\ & \Sigma_{5} = \nu\alpha_{km}^{2} + \beta_{jn}^{2} , \qquad \Sigma_{6} = \alpha_{km}^{2} + \nu\beta_{jn}^{2} , \\ & \Sigma_{7} = \Sigma_{0}/ \left[ \sqrt{\zeta_{jn}\zeta_{km}ab} \left( p_{1km}^{2} + \beta_{jn}^{2} \right) (p_{2km}^{2} + \beta_{jn}^{2}) \right] , \\ & \Sigma_{8} = \Sigma_{0}/ \left[ \sqrt{\zeta_{jn}\zeta_{km}ab} \left( q_{1jn}^{2} + \alpha_{km}^{2} \right) (q_{2jn}^{2} + \alpha_{km}^{2}) \right] , \\ & \Sigma_{9} = (1 - \nu)^{2}\alpha_{km}^{2}\beta_{jn}^{2} + \nu\kappa + \nu(\alpha_{km}^{2} + \beta_{jn}^{2}) \chi , \end{split}$$

where  $\mathcal{TH}_l(\Xi) = \mathcal{H}_l(\Xi)/\mathcal{H}_l^*(\Xi)$ . It should be highlighted that the above expressions are applicable for the four symmetric/antisymmetric component cases with

- the superscripts kj taking the values '00', '01', '10' and '11', respectively. Moreover, the above analytical expressions have clear physical meanings. For example,  $\chi$  is the rotatory inertia parameter which takes zero when the rotatory inertia is not taken into account. Also,  $\alpha_{km}$ ,  $\beta_{jn}$  are wavenumbers and  $p_{1km}$ ,  $p_{2km}$ ,  $q_{1jn}$ ,  $q_{2jn}$  are frequency-dependent wave parameters. It is clear that  $\Sigma_7 = \Sigma_8$  based on Eq.
- (18d). Therefore,  $A_{WV}^{kj}$  and  $A_{M\Phi}^{kj}$  are symmetric matrices, and  $A_{W\Phi}^{kj} = -A_{MV}^{kj}$ . This is owing to the reciprocal principle and the Fourier series formula (A.2) adopted in the formulation. In addition, the two sub-matrices for each symmetry component case in the diagonal position corresponding to A(n, n) and A(m, m) are diagonal matrices. This is due to the fact that all of the frequency-wavenumber
- dependent DOFs in one direction (for the corresponding displacement or force) are strictly orthogonal to each other. The strict orthogonality of the formulation enable the evaluation at any high values of M and N, which guarantees the unconditionally numerical stability of the current method.

#### Acknowledgements

<sup>820</sup> The authors appreciate the support given by EPSRC, UK through a Grant EP/J007706/1 which made this work possible. The authors are also grateful to Prof. Stanislav Papkov (Sevastopol National Technical University) for many stimulating discussions.

#### References

[1] E. F. F. Chladni, Die Akustik, Breitkopf und Hartel, Leipzig, 1802.

- [2] Lord Rayleigh, The theory of sound. Volume I, Macmillian and Co., London, 1877.
- [3] W. Ritz, Theorie der Transversalschwingungen einer quadratischen Platte mit freien Rändern, Annalen der Physik 333 (4) (1909) 737–786. doi: 10.1002/andp.19093330403.
- 830

850

855

- [4] M. Lévy, Sur l'équilibre élastique d'une plaque rectangulaire, Comptea Rendus 129 (1899) 535–539.
- [5] C. W. Bert, M. Malik, Frequency equations and modes of free vibrations of rectangular plates with various edge conditions, Proceedings of the Institution of Mechanical Engineers, Part C: Journal of Mechanical Engineering Science 208 (1994) 307–319. doi:10.1243/PIME\_PROC\_1994\_ 208\_133\_02.
  - [6] L. V. Kantorovich, V. I. Krylov, Approximate Methods of Higher Analysis, Noordhoff, Groningen, 1958.
- [7] D. J. Gorman, Vibration Analysis of Plates by the Superposition Method, World Scientific, London, 1999.
  - [8] D. J. Gorman, S. D. Yu, A review of the superposition method for computing free vibration eigenvalues of elastic structures, Computers & Structures 104-105 (2012) 27–37. doi:10.1016/j.compstruc.2012.02.018.
- [9] S. Kshirsagar, K. Bhaskar, Accurate and elegant free vibration and buckling studies of orthotropic rectangular plates using untruncated infinite series, Journal of Sound and Vibration 314 (3-5) (2008) 837–850. doi: 10.1016/j.jsv.2008.01.013.
  - [10] V. V. Meleshko, S. O. Papkov, Flexural vibrations of elastic rectangular plate with free edges - from Frigid (1809) and the Ritz (1909) up to now (in Russian), Acoustic Bulletin 12 (4) (2009) 34–51.
    - [11] W. L. Li, X. Zhang, J. Du, Z. Liu, An exact series solution for the transverse vibration of rectangular plates with general elastic boundary supports, Journal of Sound and Vibration 321 (1-2) (2009) 254–269. doi: 10.1016/j.jsv.2008.09.035.
  - [12] H. Khov, W. L. Li, R. F. Gibson, An accurate solution method for the static and dynamic deflections of orthotropic plates with general boundary conditions, Composite Structures 90 (4) (2009) 474–481. doi:10.1016/j. compstruct.2009.04.020.

- <sup>860</sup> [13] A. Y. T. Leung, Dynamic Stiffness and Substructures, Springer London, London, 1993. doi:10.1007/978-1-4471-2026-1.
  - [14] G. B. Warburton, The vibration of rectangular plates, Proceedings of the Institution of Mechanical Engineers 168 (1) (1954) 371–384. doi:10. 1243/PIME\_PROC\_1954\_168\_040\_02.
- [15] A. W. Leissa, The free vibration of rectangular plates, Journal of Sound and Vibration 31 (3) (1973) 257–293. doi:10.1016/S0022-460X(73) 80371-2.
  - [16] R. B. Bhat, Natural frequencies of rectangular plates using characteristic orthogonal polynomials in Rayleigh-Ritz method, Journal of Sound and Vibration 102 (4) (1985) 493–499. doi:10.1016/S0022-460X(85) 80109-7.
  - [17] S. M. Dickinson, A. D. Blasio, On the use of orthogonal polynomials in the Rayleigh-Ritz method for the study of the flexural vibration and buckling of isotropic and orthotropic rectangular plates, Journal of Sound and Vibration 108 (1) (1986) 51–62. doi:10.1016/S0022-460X(86)80310-8.
  - [18] C. S. Kim, P. G. Young, S. M. Dickinson, On the flexural vibration of rectangular plates approached by using simple polynomials in the Rayleigh-Ritz method, Journal of Sound and Vibration 143 (3) (1990) 379–394. doi:10.1016/0022-460X(90)90730-N.
- [19] K. M. Liew, K. Y. Lam, S. T. Chow, Free vibration analysis of rectangular plates using orthogonal plate functions, Computers & Structures 34 (1) (1990) 79–85. doi:10.1016/0045-7949(90)90302-1.
  - [20] K. M. Liew, C. M. Wang, Vibration Analysis of Plates by the pb-2 Rayleigh-Ritz Method: Mixed Boundary Conditions, Reentrant Corners, and Internal Curved Supports, Mechanics of Structures and Machines 20 (3) (1992) 281– 292. doi:10.1080/08905459208905170.
  - [21] K. M. Liew, C. M. Wang, pb-2 Rayleigh Ritz method for general plate analysis, Engineering Structures 15 (1) (1993) 55-60. doi:10.1016/0141-0296(93)90017-X.
- [22] C. W. Lim, K. M. Liew, A pb-2 Ritz formulation for flexural vibration of shallow cylindrical shells of rectangular planform, Journal of Sound and Vibration 173 (3) (1994) 343–375. doi:10.1006/jsvi.1994.1235.

875

- [23] O. Beslin, J. Nicolas, A hierarchical functions set for predicting very high order plate bending modes with any boundary conditions, Journal of Sound and Vibration 202 (5) (1997) 633–655. doi:10.1006/jsvi.1996.0797.
- [24] L. Dozio, On the use of the Trigonometric Ritz method for general vibration analysis of rectangular Kirchhoff plates, Thin-Walled Structures 49 (1) (2011) 129–144. doi:10.1016/j.tws.2010.08.014.
- [25] D. Zhou, Natural frequencies of elastically restrained rectangular plates using a set of static beam functions in the Rayleigh-Ritz method, Computers & Structures 57 (4) (1995) 731–735. doi:10.1016/0045-7949(95) 00066-P.
- Y. K. Cheung, D. Zhou, Vibrations of rectangular plates with elastic intermediate line-supports and edge constraints, Thin-Walled Structures 37 (2000) 305–331. doi:10.1016/S0263-8231(00)00015-X.
- [27] D. Zhou, Vibrations of point-supported rectangular plates with variable thickness using a set of static tapered beam functions, International Journal of Mechanical Sciences 44 (2002) 149–164. doi:10.1016/ S0020-7403(01)00081-9.
- <sup>910</sup> [28] W. L. Li, Vibration analysis of rectangular plates with general elastic boundary supports, Journal of Sound and Vibration 273 (3) (2004) 619–635. doi:10.1016/S0022-460X(03)00562-5.
  - [29] L. E. Monterrubio, S. Ilanko, Proof of convergence for a set of admissible functions for the RayleighRitz analysis of beams and plates and shells of rectangular planform, Computers & Structures 147 (2015) 236–243. doi: 10.1016/j.compstruc.2014.09.008.
  - [30] A. D. Kerr, An extended Kantorovich method for the solution of eigenvalue problems, International Journal of Solids and Structures 5 (1969) 559–572.
     doi:10.1016/0020-7683(69)90028-6.
- [31] R. Jones, B. J. Milne, Application of the extended Kantorovich method to the vibration of clamped rectangular plates, Journal of Sound and Vibration 45 (3) (1976) 309–316. doi:10.1016/0022-460X(76)90390-4.
  - [32] T. Sakata, K. Takahashi, R. B. Bhat, Natural frequencies of orthotropic rectangular plates obtained by iterative reduction of the partial differential equation, Journal of Sound and Vibration 189 (1) (1996) 89–101. doi: 10.1006/jsvi.1996.9999.

895

905

900

925

- [33] C. Rajalingham, R. B. Bhat, G. D. Xistris, Vibration of rectangular plates by reduction of the plate partial differential equation into simultaneous ordinary differential equations, Journal of Sound and Vibration 203 (1) (1997) 169– 180. doi:10.1006/jsvi.1996.0814.
- [34] M. G. Lamé, Leçons sur la théorie mathématique: de l'élasticité des corps solides, Bachelier, Paris, 1852.
- [35] S. Iguchi, Die Eigenschwingungen und Klangfiguren der vierseitig freien rechteckigen Platte, Memoirs of the Faculty of Engineering, Hokkaido Imperial University 6 (5) (1942) 317–385. doi:10.1007/BF00535853.
- [36] S. O. Papkov, J. R. Banerjee, A new method for free vibration and buckling analysis of rectangular orthotropic plates, Journal of Sound and Vibration 339 (2015) 342–358. doi:10.1016/j.jsv.2014.11.007.
- [37] S. O. Papkov, The generalization of Koialovich's asymptotic law on a case of the nongegative infinite matrix (in Russian), Dinamicheskie Sistemy (Simferopol') 1 (29) (2011) 255–267.
- [38] T. Sakata, K. Hosokawa, Vibrations of clamped orthotropic rectangular plates, Journal of Sound and Vibration 125 (3) (1988) 429–439. doi: 10.1016/0022-460X(88)90252-0.
- [39] Y. F. Xing, B. Liu, New exact solutions for free vibrations of rectangular thin plates by symplectic dual method, Acta Mechanica Sinica 25 (2) (2008) 265–270. doi:10.1007/s10409-008-0208-4.
  - [40] Y. F. Xing, B. Liu, New exact solutions for free vibrations of thin orthotropic rectangular plates, Composite Structures 89 (4) (2009) 567–574. doi:10. 1016/j.compstruct.2008.11.010.
  - [41] Y. F. Xing, T. F. Xu, Solution methods of exact solutions for free vibration of rectangular orthotropic thin plates with classical boundary conditions, Composite Structures 104 (2013) 187–195. doi:10.1016/j. compstruct.2013.04.030.
- [42] A. Bahrami, M. N. Bahrami, M. R. Ilkhani, Comments on New exact solutions for free vibrations of thin orthotropic rectangular plates, Composite Structures 107 (2014) 745–746. doi:10.1016/j.compstruct. 2013.09.064.
- [43] C. W. Lim, X. S. Xu, Symplectic Elasticity: Theory and Applications, Applied Mechanics Reviews 63 (2010) 050802. doi:10.1115/1. 4003700.

935

940

- [44] C. W. Lim, C. F. Lü, Y. Xiang, W. Yao, On new symplectic elasticity approach for exact free vibration solutions of rectangular Kirchhoff plates, International Journal of Engineering Science 47 (2009) 131–140. doi: 10.1016/j.ijengsci.2008.08.003.
- [45] C. W. Lim, Symplectic Elasticity Approach for Free Vibration of Rectangular Plates, Advances in Vibration Engineering 9 (2) (2010) 159–163.
- [46] U. Lee, Spectral Element Method in Structural Dynamics, John Wiley & Sons, Singapore, 2009.
- 970 [47] W. H. Wittrick, F. W. Williams, A general algorithm for computing natural frequencies of elastic structures, The Quarterly Journal of Mechanics and Applied Mathematics XXIV (3) (1971) 263–284. doi:10.1093/ qjmam/24.3.263.
- [48] W. H. Wittrick, F. W. Williams, Buckling and vibration of anisotropic or isotropic plate assemblies under combined loadings, International Journal of Mechanical Sciences 16 (4) (1974) 209–239. doi:10.1016/0020-7403(74)90069-1.
  - [49] M. Boscolo, J. R. Banerjee, Dynamic stiffness elements and their applications for plates using first order shear deformation theory, Computers & Structures 89 (3-4) (2011) 395–410. doi:10.1016/j.compstruc. 2010.11.005.
  - [50] M. Boscolo, J. R. Banerjee, Dynamic stiffness formulation for composite Mindlin plates for exact modal analysis of structures. Part I: Theory, Computers & Structures 96-97 (2012) 61–73. doi:10.1016/j. compstruc.2012.01.002.
  - [51] M. Boscolo, J. R. Banerjee, Dynamic stiffness formulation for composite Mindlin plates for exact modal analysis of structures. Part II: Results and applications, Computers & Structures 96-97 (2012) 74-83. doi: 10.1016/j.compstruc.2012.01.003.
- 990 [52] F. A. Fazzolari, M. Boscolo, J. R. Banerjee, An exact dynamic stiffness element using a higher order shear deformation theory for free vibration analysis of composite plate assemblies, Composite Structures 96 (2013) 262–278. doi:10.1016/j.compstruct.2012.08.033.
- [53] M. Boscolo, J. R. Banerjee, Layer-wise dynamic stiffness solution for free vibration analysis of laminated composite plates, Journal of Sound and Vibration 333 (1) (2014) 200–227. doi:10.1016/j.jsv.2013.08.031.

980

- [54] A. T. Patera, A spectral element method for fluid dynamics: laminar flow in a channel expansion, Journal of Computational Physics 54 (1984) 468–488.
   doi:10.1016/0021-9991(84)90128-1.
- [55] W. Ostachowicz, P. Kudela, M. Krawczuk, A. Zak, Guided Waves in Structures for SHM: The Time - Domain Spectral Element Method, Wiley, New Delhi, 2012.
- [56] J. N. Reddy, Mechanics of laminated composite plates and shells Theory and analysis, 2nd Edition, CRC Press, 2003.
- [57] W. X. Zhong, Duality System in Applied Mechanics and Optimal Control, Kluwer Academic Publishers, London, 2004.
- [58] W. P. Howson, F. W. Williams, Natural frequencies of frames with axially loaded Timoshenko Members, Journal of Sound and Vibration 26 (4) (1973) 503–515. doi:10.1016/S0022-460X(73)80216-0.
- [59] J. R. Banerjee, F. W. Williams, Clamped-clamped natural frequencies of a bending-torsion coupled beam, Journal of Sound and Vibration 176 (3) (1994) 301–306. doi:10.1006/jsvi.1994.1378.
- [60] G. H. Hardy, Ramanujan: Twelve Lectures on Subjects Suggested by His Life and Work, 3rd Edition, AMS Chelsea Publishing, New York, 1999.
- [61] C. P. Filipich, M. B. Rosales, Arbitrary precision frequencies of a free rectangular thin plate, Journal of Sound and Vibration 230 (3) (2000) 521–539. doi:10.1006/jsvi.1999.2629.
- [62] Y. Mochida, The boundedness of Gormans Superposition method for free vibration analysis of plates, Computers & Structures 104-105 (2012) 38–43. doi:10.1016/j.compstruc.2012.03.009.
- [63] M. Malik, C. W. Bert, Three-dimensional elasticity solutions for free vibrations of rectangular plates by the differential quadrature method, International Journal of Solids and Structures 35 (3-4) (1998) 299–318. doi: 10.1016/S0020-7683(97)00073-5.
- [64] A. W. Leissa, Y. Narita, Vibrations of completely free shallow shells of rectangular planform, Journal of Sound and Vibration 96 (2) (1984) 207–218. doi:10.1016/0022-460X(84)90579-0.
- [65] D. J. Gorman, Free vibration analysis of the completely free rectangular plate by the method of superposition, Journal of Sound and Vibration 57 (3) (1978) 437–447. doi:10.1006/jsvi.2000.3151.

1005

1010

1015

1020

1025

- [66] M. B. Rosales, C. P. Filipich, Vibration of orthotropic plates: discussion on the completeness of the solutions used in direct methods, Journal of Sound and Vibration 261 (4) (2003) 751–757. doi:10.1016/S0022-460X(02)01174-4.
- [67] C. H. W. Ng, Y. B. Zhao, G. W. Wei, Comparison of discrete singular convolution and generalized differential quadrature for the vibration analysis of rectangular plates, Computer Methods in Applied Mechanics and Engineering 193 (23-26) (2004) 2483–2506. doi:10.1016/j.cma.2004.01. 013.

1065

1035

- [68] C. Rajalingham, R. B. Bhat, G. D. Xistris, Vibration of rectangular plates using plate characteristic functions as shape functions in the RayleighRitz method, Journal of Sound and Vibration 193 (2) (1996) 497–509. doi: 10.1006/jsvi.1996.0298.
- <sup>1045</sup> [69] A. W. Leissa, Vibration of plates, Tech. rep., Ohio State University, Ohio (1969).
  - [70] D. J. Gorman, Free vibration analysis of cantilever plates by the method of superposition, Journal of Sound and Vibration 49 (4) (1976) 453–467.
     doi:10.1016/0022-460X(76)90828-2.
- <sup>1050</sup> [71] R. Courant, D. Hilbert, Methods of Mathematical Physics. Volume I, Interscience, Heidelberg, 1953.
  - [72] D. Zhou, Natural frequencies of rectangular plates using a set of static beam functions in Rayleigh-Ritz method, Journal of Sound and Vibration 189 (1996) 81-87. doi:10.1006/jsvi.1996.0006.
- [73] S. Hurlebaus, L. Gaul, J. T. S. Wang, An exact series solution for calculating the eigenfrequencies of orthotropic plates with completely free boundary, Journal of Sound and Vibration 244 (5) (2001) 747–759. doi:10.1006/jsvi.2000.3541.
- [74] X. Liu, J. R. Banerjee, An exact spectral-dynamic stiffness method for free flexural vibration analysis of orthotropic composite plate assemblies Part I: Theory, Composite Structures 132 (2015) 1274–1287. doi:10.1016/j.compstruct.2015.07.020.
  - [75] X. Liu, J. R. Banerjee, An exact spectral-dynamic stiffness method for free flexural vibration analysis of orthotropic composite plate assemblies Part II: Applications, Composite Structures (132) (2015) 1288–1302. doi:10.

1016/j.compstruct.2015.07.022.

[76] X. Liu, H. I. Kassem, J. R. Banerjee, Spectral dynamic stiffness formulation for exact modal analysis of composite plate-like structures with non-uniform elastic supports, coupling constraints and mass attachments (under review), Composite Structures.

- [77] J. P. Boyd, Chebyshev and Fourier Spectral Methods, 2nd Edition, Dover Publications, New, 2001.
- [78] R. N. Bracewell, The Fourier Transform and Its Applications, 2nd Edition, McGraw-Hill Book Company, London, 1978.

Figure2\_a Click here to download Supplementary MATLAB .fig files: Figure2\_a\_Mode4.fig Figure2\_b Click here to download Supplementary MATLAB .fig files: Figure2\_b\_Mode5.fig Figure2\_c Click here to download Supplementary MATLAB .fig files: Figure2\_c\_Mode7.fig Figure2\_d Click here to download Supplementary MATLAB .fig files: Figure2\_d\_Mode35.fig Figure2\_e Click here to download Supplementary MATLAB .fig files: Figure2\_e\_Mode39.fig Figure2\_f Click here to download Supplementary MATLAB .fig files: Figure2\_f\_Mode40.fig Figure3\_a Click here to download Supplementary MATLAB .fig files: Figure3\_a\_Mode5.fig Figure3\_b Click here to download Supplementary MATLAB .fig files: Figure3\_b\_Mode6.fig Figure3\_c Click here to download Supplementary MATLAB .fig files: Figure3\_c\_Mode16.fig Figure3\_d Click here to download Supplementary MATLAB .fig files: Figure3\_d\_Mode17.fig Figure4\_a Click here to download Supplementary MATLAB .fig files: Figure4\_a\_Mode1.fig Figure4\_b Click here to download Supplementary MATLAB .fig files: Figure4\_b\_Mode2.fig Figure4\_c Click here to download Supplementary MATLAB .fig files: Figure4\_c\_Mode3.fig Figure4\_d Click here to download Supplementary MATLAB .fig files: Figure4\_d\_Mode4.fig LaTeX Source Files Click here to download LaTeX Source Files: CAS2015R2.zip