



City Research Online

City, University of London Institutional Repository

Citation: Urzúa, F., Gonzalez, F. & Prem, M. (2020). The Privatization Origins of Political Corporations: Evidence from the Pinochet Regime. *The Journal of Economic History*, 80(2), pp. 417-456. doi: 10.1017/s0022050719000780

This is the accepted version of the paper.

This version of the publication may differ from the final published version.

Permanent repository link: <https://openaccess.city.ac.uk/id/eprint/22892/>

Link to published version: <https://doi.org/10.1017/s0022050719000780>

Copyright: City Research Online aims to make research outputs of City, University of London available to a wider audience. Copyright and Moral Rights remain with the author(s) and/or copyright holders. URLs from City Research Online may be freely distributed and linked to.

Reuse: Copies of full items can be used for personal research or study, educational, or not-for-profit purposes without prior permission or charge. Provided that the authors, title and full bibliographic details are credited, a hyperlink and/or URL is given for the original metadata page and the content is not changed in any way.

The Privatization Origins of Political Corporations: Evidence from the Pinochet Regime

We show that the sale of state owned firms in dictatorships can help political corporations to emerge and persist over time. Using new data, we characterize Pinochet's privatizations in Chile and find that some firms were sold underpriced to politically connected buyers. These newly private firms benefited financially from the Pinochet regime. Once democracy arrived, they formed connections with the new government, financed political campaigns, and were more likely to appear in the Panama Papers. These findings reveal how dictatorships can influence young democracies using privatization reforms.

Firms with political influence are important in today's democracies (Zingales, 2017). These political corporations affect policies and increase resource misallocation (Faccio, McConnell and Masulis, 2006; Claessens, Feijen and Laeven, 2008; Goldman, Rocholl and So, 2013; Colonelli and Prem, 2017, Faccio and Hsu, 2017). Yet how these firms emerge and persist over time is currently unknown. We study the case of political corporations in Chile and show that these can be traced back in time to the sale of state-owned firms during the Pinochet dictatorship (1973-1990). In contrast to the idea suggested by Boycko, Shleifer and Vishny (1996, 1997), privatizations may politicize instead of "depoliticize" firms.

The core of our analysis is based on the fact that the sale of state-owned firms is plagued by controversies regarding prices and the identity of buyers. In Russia, for example, firms were sold underpriced to people who stripped them down and used the money to bribe politicians and block reforms (Black, 2000). Similar controversies can be found in Argentina, China, India, Mexico, Serbia, Turkey, Uganda, and the U.K.¹

Despite their ubiquity, research studying controversial privatizations is scarce.² Finding an appropriate context is challenging because we need to observe comparable firms with different privatization processes, and measure their behavior over an extended period.

Pinochet's privatizations were also controversial because of prices and the identity of buyers (Mönckeberg, 2001). For example, one of the largest mining companies in the world was sold underpriced to Pinochet's son-in-law. Using new data, we characterize Pinochet's privatizations and find that some firms were sold underpriced

¹ There is underpricing in a sale when a firm is sold at lower than its market value. For details about the mentioned privatizations see Saba and Manzetti (1997), Celarier (1997), Baran (2000), Tangri and Mwenda (2001), Green and Haskel (2004), Milovanović (2007), Fisman and Wang (2014).

² An exception is Fisman and Wang (2014), which studies corruption in Chinese privatizations. The original literature emphasizes how the state obtains revenues from selling state owned assets and firms experience economic changes and increased productivity (Barberis, Boycko, Shleifer and Tsukanova, 1996; La Porta and López-de-Silanes, 1999; D'Souza and Megginson, 1999; Frydman, Gray, Hessel and Rapaczynski, 1999). Megginson and Netter (2001) and Estrin, Hanousek, Kocenda and Svejnar (2009) provide excellent surveys of the literature.

to politically connected buyers. We then compare *similar* firms that were privatized differently and find that those sold to connected buyers benefited financially from Pinochet. Once democracy arrived, they formed connections with the new government, financed political campaigns, and were more likely to appear in the Panama Papers. These findings reveal how dictatorships can influence young democracies and document how privatization reforms may help political corporations to persist over time.

We begin the analysis by constructing several datasets. Listed firms were required to annually report their activities to a regulatory agency. We digitize these reports including balance sheets, income statements, debt with banks, and the names of owners and board members. These are the largest firms in Chile. Then, using the names of firms privatized by Pinochet, we identify those with annual reports. To characterize their privatization, we collect data on buyers and sale prices. Finally, we use the names of owners, board members, and politicians, to detect connections to the new democratic governments (1990-), to identify firms engaged in campaign finance, and to measure tax avoidance revealed by the Panama Papers.

We classify firms into types of privatizations using a data-driven algorithm. Using book values, balance sheets, and the identity of buyers and board members *before* privatization, we construct relative measures of underpricing and closeness to Pinochet. The former reveals differences in sale prices. The latter shows different people involved in the sales, from those closely connected to Pinochet to those without relationship. These variables allow us to employ a clustering algorithm to detect two groups of firms. When comparing these, we find a group of firms sold underpriced using people close to Pinochet, i.e. “controversial privatizations.”³ We crosscheck the classification delivered by the algorithm using the names of firms mentioned in two well-known investigations (Marcel, 1989; Mönckeberg, 2001).

After constructing the data, we compare firms with controversial privatizations to other privatized firms *before* they were sold. The two types of firms had similar indebtedness and performance. This similarity suggests that controversies were unrelated to firm behavior and industry dynamics. There are, however, differences in firm size for which we control. The day after the 1988 referendum, which ended the Pinochet regime, firms with controversial privatizations experienced an eight-percentage points decrease in abnormal stock returns. This result is consistent with controversial firms obtaining benefits from Pinochet (Fisman, 2001).

Motivated by the reaction of investors, we study the evolution of economic and political outcomes by comparing controversial and otherwise *similar* uncontroversial privatizations within industries. First, we focus on the short-run after privatization and study debt financing between privatized firms and state owned banks, since previous

³ Examples of articles using clustering algorithms include Brocas, Carrillo, Wang and Camerer (2014), which classifies subjects using their choices, and Crone (2005), which constructs alternative regions in the U.S.

research has shown companies may use these institutions to extract rents.⁴ Second, we study the political behavior of firms after Pinochet left power (1990-2005) by analyzing the relationship between controversial firms, political connections, campaign finance, and tax avoidance.

Our analysis reveals that firms with controversial privatizations acquired more loans from state-owned banks towards the end of the regime (1988-1990). In contrast, we do *not* observe these differential interactions between controversial firms and other types of banks. This result is consistent with our stock market findings and constitutes additional evidence suggesting these firms were benefitting from the regime. Our econometric strategy uses the unexpected outcome of the 1988 referendum and an analysis of loans from the main state bank, private banks, and international banks before and after the referendum. In addition, controversial firms grew faster than other privatized firms in the same industry during the dictatorship.

Next, we show that firms with controversial privatizations formed connections with the new governments, financed political campaigns, and were more likely to appear in the Panama Papers. Controversial firms employed politicians 25 percentage points more often and substituted connections from the *old* to the *new* democratic regime after democratization: in 2005 controversial firms employed 40 percentage points more politicians of the new government. This finding is important because political connections increase resource misallocation (Cingano and Pinotti, 2013) and produce rents for connected individuals (Blanes i Vidal, Draca and Fons-Rose, 2012). Finally, controversial firms were 31 percentage points more likely to engage in campaign finance and 36 percentage points more likely to appear in the Panama Papers.

Our findings are robust and driven by the connections of *buyers*. Results are robust to different classification methods, estimation techniques, additional control variables, and robust to account for the effect of unobservable variables using coefficient stability methods (Altonji, Elder and Taber, 2005; Oster, 2019). In addition, results are explained by the political connections of the *buyers* of firms. In contrast, the pre-privatization connection of *firms* is empirically unrelated to the financial benefits during the dictatorship and the political behavior in democracy. However, given that we cannot fully discard the presence of unobserved characteristics driving both controversies and political behaviors, we cannot distinguish between privatization reforms creating or facilitating the persistence of political corporations.

The main contribution of this paper is to show how privatization reforms can help political corporations to emerge and persist over time. Previous research has shown that corrupt privatizations have a negative effect on firm performance (Fisman and Wang, 2014), political reasons are usually behind the origins of these reforms (Boycko, Shleifer

⁴ Khwaja and Mian (2005) show that politically connected firms in Pakistan used government banks to extract rents. See also Claessens, Djankov, Fan and Lang (2002), Sapienza (2004), Lucca, Seru and Trebbi (2014), and González and Prem (2019).

and Vishny, 1994; López-de-Silanes, Shleifer and Vishny, 1997), and privatizations might be used to gain political support (Bel, 2010). However, there is little empirical work outside of these contributions and the role of firms as vehicles to preserve economic and political power has been relatively overlooked. We add to this literature showing how firms sold to politically connected buyers may extract rents from the state using the credit market and avoiding taxes, and may attempt to influence politics by forming new connections and engaging in campaign finance.

This paper also constitutes an example of how authoritarian regimes can affect the functioning of young democracies, namely using policies to take control of firms and transmit their economic and political power. Why and how authoritarian regimes affect democracies is a long-standing theoretical question in the social sciences (O'Donnell and Schmitter, 1986; Linz and Stepan, 1996; Acemoglu and Robinson, 2008; Acemoglu, Ticchi and Vindigni, 2010). But only recently scholars have been able to empirically document the legacies of non-democracies. Previous research emphasizes the importance of local politicians inherited from a dictatorship (Martínez Bravo, 2014; Martínez Bravo, Mukherjee and Stegmann, 2017), and the role of elites during transition (Albertus and Menaldo, 2014, 2018). Similar legacies could arise from corrupt democracies.

This paper also contributes to the literature studying political corporations (Zingales, 2017), the persistence of elites (Acemoglu and Robinson, 2008), and the “revolving door” in politics (Blanes i Vidal, Draca and Fons-Rose, 2012). As emphasized by Zingales (2017, p. 113), large firms are important political actors throughout the world but “the commonly prevailing view of the firm ignores all elements of politics and power.” We contribute to this literature by showing the origins of political corporations. In doing so, our analysis constitutes an example of the dictatorial origins of elites attempting to capture a democracy (Grossman and Helpman, 1994; Wantchekon, 2000; Acemoglu and Robinson, 2008; Acemoglu, Ticchi and Vindigni, 2011). Our results emphasize the importance of the “revolving door” to explain elite persistence and provide one policy-related mechanism behind the “iron law of oligarchy” (Michels, 1915).

Finally, our work sheds light on mechanisms that businesspeople linked to authoritarian regimes may use to extract rents. Earlier theoretical work has emphasized that rent extraction might foster stable political coalitions (Brough and Kimenyi, 1986). Recent empirical work has shown how rent extraction is exacerbated in authoritarian regimes (Hodler and Raschky, 2014; Burgess, Jedwab, Miguel, Morjaria and Padró-i-Miquel, 2015). More closely related, Atanasov (2005) shows that as much as 85% of firm value was extracted during Bulgaria’s mass privatization in the 1990s. We contribute to this literature by showing evidence of rent extraction using state-owned banks, political connections, electoral campaigns, and tax avoidance. Our analysis highlights how market and institutional structures can influence firm behavior by affecting the marginal returns and costs of lobbying in new democracies. Dictatorships create economic rents to be protected and political connections lower the costs of exerting influence.

THE PRIVATIZATIONS OF THE PINOCHET REGIME

Augusto Pinochet led a dictatorship from the 1973 coup d'état against President Salvador Allende until March 1990; 17 months after citizens rejected his continuation in office in a referendum known as the "1988 plebiscite" (October 5, 1988). Following an agreement between the regime and the opposition, a presidential election with candidates from all parties was held in December 1989. The opposition won and Chile returned to democracy. Despite contentious debates about Pinochet's legacies, there is little evidence testing the persistent effects of his policies.⁵

The economic policies implemented by Pinochet aimed to decrease government spending, control inflation, decrease trade tariffs, and sell state owned firms. A group of economists - known as the "Chicago Boys" - designed and implemented these policies and their effects are now a source of controversy among supporters and critics of the regime. Supporters argue that the macroeconomic stability and high growth rates in the 1990s were a direct consequence of the regime's policies. Critics point to corruption during the Pinochet years and the currently high level of inequality. One of the most important controversies lies around privatizations.

The privatization process had several objectives. First, the regime was influenced by economists who believed in the efficiency of private property, a popular sentiment among right-wing parties after the economic instability during Allende's government (1970-1973). One of the regime's goals was to privatize firms previously nationalized by Allende. There were also political reasons, to unite businesspeople behind the government, particularly after the 1982 economic crisis, and to gain their support before the 1988 plebiscite.⁶ There is limited evidence suggesting that privatizations were used as a financing tool.

Mass privatizations are difficult to implement. To gain popular support, the regime used Margaret Thatcher's framing of "popular capitalism" and justified the process as a "diffusion of property to make Chile a country of owners" (Huneus, 2006,

⁵ Huneus (2006) provides a detailed analysis of the Pinochet regime, and Cavallo, Salazar and Sepúlveda (2011) provide detailed accounts of important events. According to data collected by Treisman (2017), Chile's democratization is a common one: elections have ended almost half of dictatorships in the last two-hundred years.

⁶ Huneus (2006, ch. 9) provides a nice summary of the privatization process. Other accounts include Hachette and Lüders (1992) and Hachette (2001). Bel (2010) shows a similar political use of privatizations in Nazi Germany.

p. 314).⁷ The regime sold firms in two rounds. The first came in the second half of the 1970s, was organized by the Production Development Corporation, and aimed at re-privatizing companies expropriated by Allende. The second round used the “popular capitalism” strategy and began after the 1982 economic crisis, when the state gained control of several firms. Figure 1-A plots the number of privatizations per year, where these two waves are visible.

There is limited information about the implementation of privatizations. A commission called by the Congress after the return to democracy produced the most detailed account (Congress Report, 2004). The second chapter highlights three key characteristics. First, information about firms being sold and their sale prices was scarce, debilitating the quality of the process. Second, firms were sold using different methods, and the explanation for the method chosen is mostly unclear. Some firms were sold using public auctions, prequalifying interested buyers, negotiating prices, and allowing buyers to use credit. But data on interested buyers, prequalifications, and bids is unfortunately missing. When the number of buyers was expected to be low the firm was sold using a direct sale (Hachette and Lüders, 1992). Packages of shares were also sold gradually in the stock market “to avoid concentration of economic power and unjustified subsidies” (Marcel, 1989, p. 31). And third, the legal framework to regulate the process allowed the sales to unfold the way they did: almost everybody was legally able to buy shares and the procedure was loose enough for people to negotiate the price and the method of payment.

Although Pinochet’s privatizations are perceived as relatively successful (Galal, 1994), some sales have generated controversies, permeating the debate about Pinochet’s legacies. Given the amount of assets sold—approximately US \$3.6 billion according to Meller (1998, p. 268)—the controversy is understandable. On one hand, critics argue that some privatizations were used to transfer resources from the state to a handful of buyers who were close to Pinochet. On the other hand, supporters argue that privatizations increased firm performance and benefited the economy. We gather the most comprehensive firm-level data to shed light on this debate.

DATA CONSTRUCTION

We use annual firm-level data digitized from administrative documents kept by Chile’s regulatory agency *Superintendencia de Valores y Seguros*, an independent institution equivalent to the Securities and Exchange Commission in the U.S. By law, all firms listed in the Chilean stock market have to submit yearly reports. These firms are among the largest in the country.

⁷ The Ministry of Economics stated, “Private property is one of the pillars of a free society and one of the keys to success of advanced Western societies. For the right to property to really be effective, it must come with extensive, massive and indiscriminate access to property” (*Estrategia*, May 12-18, 1986).

The reports reveal balance sheets, income statements, debts, and the names of board members and owners. The information was standardized in 1985, and thus firms have reported the same variables since then. Before that year, however, firms reported balance sheets, income statements, and other scattered information. We digitize the reports and standardize the monetary information to 1998 Chilean pesos using the consumer price index of the Central Bank. The Online Appendix presents an example of a report. All reports were audited and have been used by well-known investigations of the period.⁸

Next, we match the reports with the 387 firms privatized by Pinochet (Congress Report, 2004).⁹ We found 50 firms in our data and the list of privatized firms. The remaining 337 firms were small, unlisted private companies with only a few shareholders. These firms were not mandated to submit reports and their information remains undisclosed. Among the 50 firms with reports we find popular companies sold underpriced to buyers connected to Pinochet. For example, the dataset includes the Chemical and Mining Society of Chile, sold to Pinochet's son-in-law and recently involved in corruption scandals; and the National Electricity Company, sold to a former dictatorship collaborator. The data also includes companies mentioned by Marcel (1989) and Mönckeberg (2001), the latter a best selling book studying Pinochet's privatizations. Although data limitations prevent us from a thorough comparison of firms with and without reports, we know the latter were privatized on average three years earlier and the former were presumably larger and relatively more important in the economic history of the country.

Controversial privatizations

We classify firms into types of privatizations using a k -means cluster analysis with two variables that characterize the privatization process of a firm. First, we collect information about the people involved in the sale and construct a measure of "social distance" to the Pinochet regime. Second, we use multiple historical sources to recover sale prices and construct a measure of underpricing that can be compared across firms. We say a privatization was "controversial" if a firm was sold relatively underpriced and the transaction involved people connected to Pinochet.

⁸ Examples of journalistic investigations using anecdotal data from the reports include Mönckeberg (2001), Tromben (2016), and Guzmán (2017), among others. To the best of our knowledge the only papers using 1980s reports in an econometric framework are González and Prem (2018a,b, 2019), who study the role of political connections in Chile's democratization. Academic articles using post 1990s reports include Khanna and Palepu (2000) and Martínez, Stöhr and Quiroga (2007).

⁹ There were 725 firms privatized by Pinochet, but 338 of these were being nationalized and the regime re-privatized them immediately after the 1973 coup.

The first variable is the social distance between people involved in the sale and Pinochet. To construct it, we proceed in two steps. In the first step, we identify the buyers and study their relation to the regime. We classify a buyer as linked to the regime if they had worked for the regime before the privatization. Similarly, in the second step we use the names of board members, study their job history prior to the privatization, and identify those who had previously worked for the regime. The Online Appendix provides details about this procedure. Table 1 presents summary statistics. Overall 8% of board members and 42% of buyers had worked for Pinochet. Then we combine both measures linearly to create a one-dimensional metric of “closeness to the Pinochet regime.”

The second variable measures the extent of underpricing. There are unfortunately no records of auctions, participants, and bids in these sales. Therefore, to construct it we compare the price per share paid in the privatization with the book value per share, which we obtained by dividing the book value of equity in the year before the privatization over the number of shares available, ensuring all prices are in comparable currencies and taking inflation values into account. For companies that were returned to their previous owners without payment, and for bankrupt companies, we assume that the price per share and book value per share coincide. Thus our underpricing variable is the ratio between the difference in book value and privatization price per share over the book value per share. Hence, higher positive values indicate more underpricing. This measure allows us to compare prices across privatizations. Again, Table 1 presents descriptive statistics.

To provide some validation for the underpricing variable, we constructed two alternative measures. The first one combines the prices paid by buyers with the present value of future cash flows. To estimate future cash flows we use the pre-privatization ones, available only for a subset of firms. The second measure combines the same prices with estimates of firm value, available for a small number of firms. These estimates were calculated by contemporaneous consulting companies or by other researchers. The Online Appendix provides more details. Reassuringly, our underpricing variable is positive correlated with both of these alternative measures (p -values of 0.09 and <0.01 respectively). We interpret these correlations as providing some validity for the underpricing variable we use throughout the analysis.

The last step employs a k -means clustering algorithm (Steinhaus, 1957) using underpricing and closeness-to-the-regime as inputs. This algorithm is an unsupervised learning approach that classifies firms in groups. We choose it due to its simplicity and wide use in empirical research. Figure 2-A presents results. The y -axis measures relative underpricing and the x -axis the closeness-to-the-regime. As can be seen, and confirmed statistically in Table 1, there is a group of firms sold underpriced and those involved in the sale had close ties to the regime.¹⁰ The algorithm finds 22 firms that had, under our

¹⁰ Figures 2-B and 2-C show that this classification is robust to the use of other algorithms. We also detect similar groups when we use multi-clustering techniques. We use two groups for simplicity; techniques to estimate the number of clusters (Tibshirani, Walther and Hastie, 2001) deliver non-robust numbers.

definition, controversial privatization processes. Marcel (1989) and Mönckeberg (2001) classified all these controversial privatizations as “corrupt” due to underpricing, which serves as a partial check to the approach.

Politics in democracy

To study how privatized firms evolved, we first analyze firm-level economic outcomes. We then look at three dimensions that can be affected by firms: the dynamic formation of political connections, campaign finance, and tax avoidance (Fisman, 2001; Claessens, Feijen and Laeven, 2008; Zucman, 2013).

We construct datasets that measure: (i) which firms formed political connections, (ii) which firms contributed to political campaigns, and (iii) which board members appeared in the Panama Papers. The first uncovers the employment of politicians as board members. We collect the names of all people working as Ministers and similar high-level positions during the Pinochet dictatorship, calling them “politicians of the *old* regime.” We also gather the names of all Ministers and similar high-level positions of *La Concertación*, coalition in power in the 1990s, calling them “politicians of the *new* regime.” Then we gather the names of all board members in our data and identify politicians using a probabilistic record-matching algorithm.¹¹ Using this approach, we create an indicator for firms with connections to the old and new regimes.

We also use recently declassified documents with the names of firms contributing to political campaigns and avoiding taxes using tax havens. We observe legal and illegal campaign contributions separately. The latter is a list of firms that illegally financed political campaigns in the 2013 presidential election. The Chilean tax authority made it public in 2014.¹² The list reveals, for example, that SQM - firm with a controversial privatization - transferred resources to candidates before the election. Overall, 37% and 19% of firms in our data financed political campaigns legally and illegally respectively. For comparison, less than 1% of privatized firms *outside* of our data contributed to campaigns legally and none contributed illegally.

To measure tax avoidance, we match the list of board members in democracy with the list of people who appeared in the Panama Papers using the same probabilistic record-

¹¹ The algorithm produces a similarity index with support at the unit interval. We checked case by case among high index values and defined a match if: (i) there was an obvious misspelling, (ii) there was a missing name but the two last names were the same and in correct order, or (iii) there was a missing last name but the individual had the same two names in correct order. We identified 30 board members as former politicians.

¹² The illegality of these contributions arises because firms “hired” candidates for services that were never provided, a transfer of money that allowed firms to pay fewer taxes. Data on illegal financing of political campaigns is unfortunately only available for the 2013 presidential election.

matching algorithm. We found 13 board members who worked in 15 firms, 10 of which were controversial.

RESULTS

This section presents five findings. First, there were few differences across firms with and without controversies *before* their privatization. Second, the stock market value of firms with controversies decreased temporarily after the announcement of the transition from dictatorship to democracy. Third, firms with controversies obtained more loans from state banks before the transition. Fourth, firms with controversial privatizations grew at a higher rate during the dictatorship. Five, controversial firms formed political connections with the new regime, engaged in campaign finance, and their boards were more likely to appear in the Panama Papers.

Before and during privatization

How different were firms before privatization? To answer this question, we use the reports before the privatization year of each firm. To gain statistical accuracy about firms' fundamentals, we take three-year averages of the logarithm of assets, logarithm of sales, return over equity, and leverage. We choose these variables because they were available for all firms. In addition, we constructed the changes in these variables by taking the difference between year one and three before privatization to study pre-trends, we constructed Tobin's q , and we collected the dates when firms were established. We compare these 10 variables and the privatization year.

Table 2 compares firms. In addition to firms in our data, we include two other groups: firms without privatization but with reports, and firms with privatization but without reports. For the former group we present summary statistics before the average privatization year in the firm's industry, but the patterns are similar if we use nearby years. For the latter group there is unfortunately little information and, therefore, we can only observe their privatization year and industry. The Online Appendix presents the distribution of firms by industry in our data and for all privatizations, where we see that our data over-represent the manufacturing industry and under-represent the wholesale and retail trade industry, but other industries (e.g. electricity and mining) are well represented.

Each row in Table 2 presents the average and standard deviation of one of 11 variables. Columns 1 and 2 examine controversial and uncontroversial privatizations separately. Column 3 presents p -values for differences in means across groups, with and

without correction for small sample inference.¹³ Column 4 uses the Kolmogorov-Smirnov test to compare the distribution of variables across groups (Kolmogorov, 1933; Smirnov, 1933). Columns 1-4 show few statistically significant differences in profitability, growth prospects as measured by Tobin's q and asset growth, indebtedness, or firm age before privatization. The exception is firm size; we observe controversial firms were on average smaller. Although our ability to detect differences across firms may be affected by the sample size, the majority of differences are also of relatively small economic magnitude.¹⁴ When compared to firms in our data, column 5 reveals that firms privatized by the regime were significantly larger, older, and had lower performance, but had similar debt compared to other firms with reports but not privatized.

To improve our understanding of privatization characteristics Table 3 presents different regression specifications using underpricing (columns 1-4) and closeness-to-the-regime (columns 5-7) as separate dependent variables, and pre-privatization variables and industry fixed effects as predictors. All in all, we observe that firms sold in the 1980s exhibited significantly more underpricing (p -value<0.05) and the underpricing was larger when the buyers were close to the regime (p -value<0.10). In contrast, the importance of pre-privatization variables is economically smaller. These results suggest that there might be a relationship between both privatization characteristics that we discuss below.

In sum, we interpret Tables 2 and 3 as evidence that, although the privatization decision may have been driven by firm dynamics, the *type* of privatization - i.e. controversial versus uncontroversial - seems not to have been driven by firms' behavior. In what follows we present several econometric exercises supporting this interpretation.

The stock market

We use the framework of Fisman (2001) to test whether firms with controversial processes benefited financially from Pinochet. We study the stock market value of controversial firms after an exogenous shock that increased the probability of political transition.¹⁵ If controversial firms benefited from the dictatorship, we expect to see a decrease in their value after the unexpected outcome of the referendum that ended the dictatorship. This referendum was held on October 5 of 1988 and had Pinochet running to

¹³ See Robinson and Robinson (2001) for details about permutation tests and Rossi (2014) for an application. We calculate p -values using Monte Carlo simulations with 1,000 random permutations.

¹⁴ These differences are similar when we use within-industry comparisons. The Online Appendix presents industries by privatization type, shows the similarity across firms *within* the first and second waves of privatizations, and further confirms that there are few differences across firms using the subsample privatized in the 1980s, where we observe more variables due to report standardization (see data section).

¹⁵ Fisman (2001) used health shocks suffered by Indonesia's dictator. Subsequent papers have used unexpected electoral outcomes (e.g. Ferguson and Voth 2008; Dube, Kaplan and Naidu 2011; Fisman, Fisman, Galef, Khurana and Wang (2012); Luechinger and Moser 2014).

remain in office for the next eight years (with yes or no votes). The regime wanted to validate themselves as democratic in front of the international community. Both the rejection of Pinochet's continuation and the regime's acknowledgement of results were unexpected.¹⁶

To measure changes in the stock market, we digitize daily stock prices of listed firms from newspaper *El Mercurio*, available at Chile's National Library. We restrict attention to firms that were traded for at least four months before the plebiscite to analyze abnormal returns (that is. the difference between returns and expected returns):

$$AR_{it} = R_{it} - (a_i + b_i R_{mt}) \quad (1)$$

where R_{it} is the stock return of firm i on day t , R_{mt} is the market return on day t , and we estimate the parameters a_i , b_i using pre-plebiscite data. As for robustness, we also looked at cumulative abnormal returns, defined as $\sum_{t=0}^{t=j} AR_{it}$ (see Campbell et al. 1997 for details). The usage of pre-plebiscite data leaves us with 41 firms, 20 of which were controversial. We present estimates of the following regression graphically:

$$CAR_{ijt} = b_t \text{Controversial}_i + d_t X_i + n_{jt} + e_{ijt} \quad (2)$$

where $CAR_{ijt} = \sum_{k=0}^t AR_{ik}$ is the cumulative abnormal return for firm i , which operates in industry j , from the day of the plebiscite up to t days; Controversial_i is an indicator for controversial firms; X_i represent pre-privatization controls (i.e., assets, sales, return over equity, and leverage); n_{jt} is a set of industry fixed effects, and e_{ijt} is a mean zero error term. The parameter of interest is b_t and measures the differential cumulative abnormal return for firms with controversial privatizations. All parameters in equation (2) are indexed by t because we estimate it separately for $t=1,3,5,8,10$.

Figure 3-A presents daily abnormal returns by type of privatization, and Table 4 the corresponding regression estimates. Consistent with our hypothesis we find a statistically significant decrease in abnormal returns among controversial firms the day after the plebiscite. The drop in abnormal returns corresponds to approximately 7.5 percentage points (Table 4-A, column 1, p -value<0.01), it lasts for at least ten days, and it is robust to the inclusion of pre-privatization controls. Moreover, these results are similar

¹⁶ González and Prem (2018a, 2019) provide details about the plebiscite, show the unexpectedness of the outcome by studying stock prices and show how televised political campaigns influenced electoral results.

when accounting for a potential non-normality in the distribution of abnormal returns and the cross-sectional correlation between stocks in the day of the event (Kolari and Pynnönen, 2010). When compared to prominent estimates in the literature, we calculate that this drop in returns is larger than the one in Fisman (2001) and similar to those in Ferguson and Voth (2008) and Acemoglu, Johnson, Kermani, Kwak and Mitton (2013).

Figures 3-B through 3-E show that these patterns are particular to the announcement of the transition. We observe *similar* abnormal returns around other important political events, namely the day when Pinochet was nominated to be on the ballot at the plebiscite (August 30, 1988), the last constitutional reform in dictatorship (July 30, 1989), the 1989 presidential election (December 14, 1989), and when the new government took office (March 3, 1990). As highlighted in prior literature, the behavior of Chilean investors is also consistent with controversial firms having disproportionately benefitted from their connections to Pinochet's regime.

The credit market under dictatorship

The credit market can reveal whether firms with and without controversial privatizations were receiving a differential treatment from the regime. To study this market, we use information about firms' outstanding debt with *Banco del Estado* (Bank of the State, the only state owned bank in the country) and other types of banks.¹⁷ We study firm debt financing with these banks in the period between October 1988 and March 1990. In particular, we estimate the following regression before and after the plebiscite:

$$Y_{ijt}^k = b_t^k \text{Controversial}_{ij} + d_t^k X_{ij} + n_{jt}^k + e_{ijt}^k \quad (3)$$

where i indexes firms, j industries, t periods, and k the type of bank (i.e., state-owned, private, or international). The dependent variable Y_{ijt}^k is an indicator for firms with outstanding debt with bank k in period t , the average interest rate with this bank, leverage, or the logarithm of total debt. We study two periods, before and after the plebiscite, i.e. 1986-1987 and 1988-1990. All regressions include pre-privatization controls X_{ij} (i.e., assets, sales, return over equity, and leverage) and industry fixed effects by period, n_{jt} .

The coefficients of interest b_t^k measure the within-industry differences among controversial privatizations in the outcome of interest while controlling for pre-

¹⁷ Anecdotaly, León-Dermota (2002) argues that between October 1988 and March 1990, Banco del Estado lost a significant amount of wealth because of dubious financial operations. The president of this bank during this period was a "Chicago Boy" appointed directly by Pinochet in November 1988.

privatization differences. Note that we allow coefficients to differ by period and bank type.

Table 5-A presents estimates of equation (3) after the plebiscite. Column 1 shows that controversial privatizations were 30 percentage points more likely to have loans from Banco del Estado between 1988 and 1990 (p -value <0.05), when it was known Pinochet would be leaving. This result is consistent with the findings in Khwaja and Mian (2005) and suggests that the dictatorship used the credit market to benefit these firms; and it is also consistent with the evidence in González and Prem (2019), which finds that firms in the Pinochet's social network obtained more loans from state owned banks between 1988 and 1990. Column 4 shows that these loans had 4 percentage points lower interest rates, but this estimate relies on a smaller sample and it is only statistically significant when using small sample inference. In contrast, we do not observe any of these patterns between controversial firms and private or international banks and point estimates are of significantly smaller economic relevance (see columns 2, 3, 5, and 6). Finally, column 7 shows that there are no statistically significant differences in leverage between privatizations, which suggest firms either substituted loans across banks or increased their equity in this period, and column 8 shows that controversial firms had more total debt.

Although the reader might be concerned that controversial privatizations were potentially different in unobservable dimensions, and this is the reason why we observe a different credit market for these firms, the evidence suggests this was probably not the case. Table 5-B presents estimates of equation (3) using reports *before* the plebiscite and we do not find statistically significant differences in state loans or interest rates. Moreover, most point estimates are economically smaller than in panel A and patterns with other banks are again similar across types of firms. Interactions between controversial firms and the state bank seem to have changed over time, but we can only reject the similarity of coefficients in column 1 of panels A and B with a p -value of 0.11 when we use a pooled panel specification. Point estimates also suggest total debt increased in 1988-90, but we cannot reject that it remained similar. Because of this and other concerns below we discuss additional robustness checks.

The beginning of democracy

Controversial privatizations differed significantly at the very beginning of democracy. We consider a version of equation (3) with time-invariant coefficients and measuring the dependent variable in 1990. To be consistent, we consider the same four firm-level outcomes (assets, sales, return over equity, and leverage) and also stock returns since the year of privatization. Note that we again control for pre-privatization variables and include industry fixed effects in our estimation.

Table 6 presents results. Columns 1 and 2 show that controversial firms grew faster than other firms in the same industry during the dictatorship. Given that we are

controlling for previous size and these firms were smaller, this result means that controversial firms partially caught up in terms of size. Results using the logarithm of sales as dependent variable confirm this faster growth, although the point estimate is not statistically significant. In contrast, columns 3 and 4 show that there was little difference in indebtedness levels (i.e. leverage) and profitability (i.e. return over equity). Finally, column 5 shows that stock returns since the year of privatization were statistically similar between controversial and uncontroversial firms, although the point estimate suggests that the stock returns of controversial firms were lower.

Overall, results reveal that firms with controversial privatizations grew significantly more in dictatorship but experienced little improvement in their profitability.

Politics in democracy

Are controversial firms influencing politics in democracy? We focus on three sources of distortions: the employment of politicians, the financing of political campaigns, and tax avoidance. We begin by studying employment of politicians as board members, empirically associated with rent extraction (e.g., Khwaja and Mian, 2005; Goldman et al. 2013) and thus an important source of misallocation (e.g. Cingano and Pinotti, 2013). Because misallocation affects total factor productivity (Hsieh and Klenow, 2009), understanding the formation of these connections is critical.

We study the evolution of political connections in a dynamic fashion. We estimate equation (3) using as the dependent variable an indicator for firms that employed at least one politician for their board. To capture dynamics, we measure this employment in different points in time and use three types of politicians: (i) former politicians of the Pinochet regime who enjoyed significant political power at the beginning of democracy and who we call “politicians of the old regime”; (ii) politicians of the new democratic incumbent coalition opposed to Pinochet called *Concertación*, who we call “politicians of the new regime”; and (iii) any of the previous politicians, who we call “any politician.”

Table 7 shows that controversial firms were 25 percentage points more likely to employ any politician after the dictatorship, 25 percentage points more likely to employ a politician from the Pinochet regime at the beginning of democracy, and 40 percentage points more likely to employ politicians of the new regime after 15 years of democracy. These coefficients represent economically large magnitudes and the dynamics are revealing. Controversial firms *substituted* connections from the old to the new regime after a decade in democracy. These connections reverted almost perfectly and in 2005 we observe more than half of controversial firms in our data having connections to the new democratic coalition. In contrast, politicians of the old regime were no longer in these firms by 2005.

Controversial firms may also distort the political arena via financing political campaigns. This is the case studied in Claessens, Feijen and Laeven (2008), which shows

that Brazilian firms that contributed to political campaigns had higher stock returns because they benefited from preferential access to bank financing. In addition, political contributions have also been found to affect public procurement (Baltrunaite, 2019). Although perhaps intuitive, this type of analysis has been relatively scarce because data on campaign contributions can be difficult to obtain.

The list of firms that *illegally* financed political campaigns was revealed after an extensive investigation by the Chilean tax authority. Accusations of illegal campaign financing before the presidential election of 2013 were the motivation behind that investigation. The illegality of these transfers took the form of monetary payments from firms to politicians for “services” that were never delivered. These interactions were summarized, and the list of firms participating was publicized in the press. We also observe the list of firms that contributed to campaigns legally between 2005 and 2013. We construct two indicator variables, one for illegal and another one for legal campaign finance. We observe that 46% of firms in our data legally contributed to political campaigns in the period between 2005 and 2013, and 22% contributed illegally in 2013.

We follow the same econometric strategy and estimate equation (3) using an indicator for legal or illegal campaign finance as the dependent variable. The last rows in Table 7 present results. Estimated coefficients show that controversial privatizations were 31 percentage points more likely to legally finance political campaigns (p -value <0.05) and 19 percentage points more likely to contribute illegally, although the latter result is not statistically significant at conventional levels (p -value 0.19). These differences are economically meaningful. On one hand, only 37 and 19% of uncontroversial privatizations contributed legally and illegally (see column 3). On the other hand, more than 68 and 37% of controversial privatizations did. These results suggest that controversial firms indeed seem to have attempted to exert influence in the political arena.

The last row in Table 7 shows that firms with controversial privatizations employed board members in democracy who were 36 percentage points more likely to appear in the Panama Papers (p -value 0.02). This difference is large, as more than half of controversial firms employed at least one board member who appeared in these documents. In contrast, only 18 percent of uncontroversial firms employed a board member from the list. We highlight that this is a *legal* behavior, but it nevertheless decreases tax revenues and it is therefore important to study.

Robustness and omitted variables

A variety of econometric exercises suggest our findings are robust and the effect of unobservables is minimal. We begin by showing similar estimates when we include additional control variable or exclude particular firms from the estimation. Additionally, the effects of controversies are similar, and if anything larger, if we use the processes

studied by Marcel (1989) and Mönckeberg (2001) to define controversial privatizations. Finally, we show results are also robust to the use of modern matching estimators and techniques that adjust for the effect of unobservables, suggesting omitted variables are not driving our results. Table 8 presents all of these additional results.

We begin showing robustness to additional controls. Scholars have argued the two waves of privatization were different from each other, as the former privatized firms nationalized by Salvador Allende, and the latter privatized long-standing state-owned firms. To check for this potential confounding factor, we constructed an indicator that identifies the “privatization wave” of a firm and included it as an additional control. Column 4 shows that the results controlling by wave are similar. Another potential confounder could be a change in the controller of a firm, but column 5 shows similar results if we eliminate the few firms that changed controllers between 1990 and 2005.¹⁸

A different classification of firms and the exclusion of single firms from estimation provide more robustness to the results. First, our clustering algorithm could have captured unobservable variables, so it is important to check if results are driven by the procedure we chose. Besides using other clustering algorithms, we also classified firms as controversial if these were mentioned as “corrupt” by Marcel (1989) or Mönckeberg (2001), who argue 8 of our 50 firms were sold underpriced.¹⁹ Column 7 in Table 8 shows results are larger using their classification. Second, we checked if results changed when we exclude one firm at the time from the estimation. Results in the Online Appendix confirm that our estimates are not driven by single observations.

Another threat is the omission of variables that could be correlated with controversies and explain the outcomes of interest. Two econometric techniques suggest the estimates are robust and the effect of omitted variables is minimal. First, we use matching techniques to perform improved comparisons. Operationally, we calculate the probability of controversies in a privatization using pre-privatization variables and industry fixed effects. Then we perform three estimations, one in which we follow Crump, Hotz, Imbens and Mitnik (2009) and restrict the sample to firms that have similar probabilities of controversies (Table 8, column 1), another in which we simply control for the probability of controversies (column 2), and a last one in which we create a counterfactual for each firm using the k -nearest neighbors (column 3).²⁰ The second strategy uses the predictive power of observable variables to adjust the coefficient of interest by considering the effect of unobservables. This “coefficient stability approach” -

¹⁸ Donelli, Larraín and Urzúa (2013) show that changes in control are rather unusual in Chile, with most firms having the same controlling shareholder since 1990.

¹⁹ Hence, we classify these 8 firms as controversial and use the remaining 42 as uncontroversial. Importantly, we emphasize that the clustering algorithm indeed classifies these 8 firms as controversial.

²⁰ The first matching technique omits six firms from estimation and the second and third techniques drop two firms without a counterfactual in the same industry (see the Online Appendix).

first proposed by Altonji, Elder and Taber (2005) and refined by Oster (2019) - again delivers similar estimates (Table 8, column 6).

We conclude that the evidence suggests the existence of a preferential treatment flowing from the regime to controversial privatizations and these firms operated as political corporations in the democracy period.

DISCUSSION AND INTERPRETATION

Are results explained by characteristics of the buyers or by characteristics of the firms? Maybe buyers used whatever firm they could buy to channel their economic and political objectives. Or maybe firms had some characteristic (e.g., they were politically connected before privatization) that made them obtain benefits from Pinochet, grew more, and be more political after the return to democracy.

This section begins by providing evidence suggesting that both underpricing and closeness-to-the-regime appear to be statistically relevant. However, we emphasize that a potential causal relationship between these two characteristics makes it difficult to gauge their relative contribution. The section ends with a discussion using an econometric decomposition of previous estimates. Our conclusion is that the political connections of the buyers are more likely to explain our results.

Privatization characteristics

To estimate the relative importance of privatization characteristics, we use a version of equation (3) in which we unbundle controversies:

$$Y_{ijt} = b_1 \text{Closeness}_i + b_2 \text{Underpricing}_i + d X_{ij} + n_j + e_{ijt} \quad (4)$$

where Y_{ijt} is one of the economic or political outcomes from previous sections, X_{ij} are pre-privatization controls, n_j are industry fixed effects, and e_{ijt} is a robust error term with a mean of zero. The variables that characterize privatizations are closeness-to-the-regime and underpricing. When estimating equation (4) our goal is to gauge the relative importance of b_1 and b_2 . To accomplish this, we compare the statistical significance and magnitude of these estimates. For the former, we simply test if b_1 and b_2 are statistically different from zero. For the latter, we use standardized effects, i.e. we compare the response of each outcome to a change of one standard deviation in each of these variables. The standard deviation of underpricing is 0.45 and the standard deviation of the closeness-to-the-regime variable is 0.27.

Table 9 presents estimation results of b_1 (column 1) and b_2 (column 2) for all outcomes in the paper, the p -value for the hypothesis $b_1=b_2$ (column 3), and the p -value for the multiple hypothesis $b_1=0$ and $b_2=0$ (column 4). Both privatization characteristics are negatively associated with outcomes. When trying to gauge their relative importance, however, a mixed picture emerges. On one hand, the coefficient is generally larger in magnitude for underpricing. On the other hand, the coefficient associated with closeness-to-the-regime is a more precise estimate, as we observe more statistically significant results at conventional levels for this variable.

The main challenge to interpret the similar econometric importance of privatization characteristics is the potential causal relationship between them. It is plausible that a firm was sold underpriced *because* the people involved in the sale were linked to the Pinochet regime. In particular, there are two possible interpretations. First, people involved in an underpriced sale had an arguably tighter connection and this is why prices were low. If true, then the characteristics of buyers should be the main explanation for our results. Second, there is some characteristic of these firms that made them attractive for individuals linked to Pinochet. Are findings explained by people involved in the sale or by some firm characteristic?

Politically connected buyers and politically connected firms

We now examine the relative importance of politically connected buyers versus pre-privatization political connectedness of firms. Figure 2 shows that all firms classified as controversial were bought by people closed to Pinochet. Board members and buyers compose this “closeness-to-the-regime” variable. Table 1 shows that controversial firms had significantly more politically connected *buyers*: 96% versus none. In contrast, the share of board members linked to the regime before privatization is similar across firms before privatization. To study the relative importance of buyers and firms we omit the underpricing variable - which could be contaminated by the buyers and hence be a “bad control” - and estimate the following regression:

$$Y_{ijt} = w_1 \text{Buyer connection}_i + w_2 \text{Board connection}_i + d X_{ij} + n_j + e_{ijt} \quad (5)$$

where *Buyer connection_i* is an indicator that takes the value of one for firms bought by someone linked to Pinochet, and *Board connection_i* is an indicator that takes the value of one for firms with board connections to Pinochet before the corresponding privatization process. The latter is our definition of political connections in the previous section and

the one used in González and Prem (2019). The remaining variables are defined as before.

Before presenting estimates, it is useful to provide descriptive statistics and check for pre-privatization differences. On one hand, the set of firms bought by connected buyers is almost the same than the set of controversial firms. On the other hand, there are 18 firms with political connections and 32 unconnected firms before privatization. The Online Appendix compares pre-privatization characteristics between firms with and without politically connected buyers, and between firms with and without political connections before privatizations respectively. The comparison in the former is almost identical to the one in Table 2. The comparison in the latter reveals that politically connected firms had lower leverage and were more likely to have been privatized during the 1980s.

Table 10 presents estimates of equation (5). When analyzing $w1$ there are two econometric patterns across outcomes. First, the benefits firms obtained during the dictatorship period seem to be entirely explained by the political connections of the buyers. Notably, their connections are able to explain the decrease in the stock market value and the additional loans these firms obtain from the state bank. Second, the formation of connections to the new democratic regime and the appearance in the Panama Papers is also driven by buyers' connections: firms with a connected buyer are 37 percentage points more likely to employ a politician of the new regime towards 2005 and 34 percentage points more likely to hire board members with money in tax havens.

Two patterns emerge from the analysis of $w2$. In the first place, none of the coefficients associated to benefits during the dictatorship is statistically different from zero and the point estimates are of small economic magnitude. Firms with political connections before privatization are also not more likely to appoint board members who appeared in the Panama Papers. In addition, there is a significant persistence in the connections to the old regime. In particular, these firms were 39 percentage points more likely to be connected to a politician of the old regime in 1995 and this number decreases only to 28 percentage points in 2005. This pattern is in stark contrast to the one among firms with politically connected buyers.

What would have happened if politically connected buyers bought a different set of firms? This is a difficult question to answer. Table 10 suggests that buyers would have behave similarly in other firms, but it might be the case that unobserved firm characteristics *explain* why buyers bought the firms they bought. Our analysis cannot fully rule out characteristics of firms that are unobserved to us as econometricians but observed by the buyers of firms. If politically connected buyers were acquiring certain firms precisely because they were political in the past, then our findings reveal how privatization reforms facilitate the *persistence* of these firms over time. Because political connections prior to the privatization cannot explain our results, the evidence suggests

that controversial firms *transformed* into political corporations. Unfortunately, we cannot fully rule out other unobserved political characteristics of firms.

Finally, we would like to highlight potential explanations for the behavior of connected buyers after the dictatorship period ended. Why were they exerting influence in the new democratic period? We believe there are at least two reasons. First, connected buyers seemed to have benefited from the dictatorship. If these benefits translated into a better position of their firms in the market, then they acquired economic rents that needed to be protected. An example would be the acquisition of government contracts during the dictatorship that are not guaranteed in the new democratic period. Lobbying could help to perpetuate these contracts, making the returns to lobbying potentially higher for controversial firms. Second, the political connections of controversial firms can be particularly valuable in new democracies that are still under the influence of the previous regime. Augusto Pinochet remained a powerful political force in the years after the transition, acting as Commander-in-Chief of the Army (1973-1998) and then Senator for life (1998-2002). The institutional framework made the cost of exerting influence lower for controversial firms, at least until 1998 when Pinochet was detained in London. Both of these explanations imply that controversial firms were more likely to make efforts to influence politics.

CONCLUSION

We have studied the privatization program implemented by the Pinochet dictatorship in Chile and found evidence of firms sold to politically connected buyers transforming into political corporations operating in democracy. While Pinochet was still in power, we found that these firms had higher stock market valuation and had access to more loans from state banks. After Pinochet left power, firms sold to connected buyers formed dynamic political connections, financed political campaigns, and decreased tax revenues by avoiding taxes. These findings are important because they reveal how authoritarian regimes can transfer their economic and political power using firms as vehicles and affect the functioning of young democracies.

These results have at least two implications. First, they suggest that benefits from regulating privatization processes may be greater than previously thought. There may be significant benefits from policies that increase competition among potential buyers or demand minimum requirements to buy state owned firms. Second, our findings suggest caution when interpreting the effects of democratizations. Indeed, the functioning of a new democracy depends on how and if dictatorships manage to transfer their economic and political power across regimes.

We believe our findings open new and interesting questions about privatization. For example, although we have shown how privatizations implemented in dictatorship

can influence politics even after democratization, whether and when these effects will disappear are still open questions. Recent scandals in campaign finance in Chile have made incumbent politicians design regulations that attempt to decrease the influence of firms in politics.

REFERENCES

- Acemoglu, Daron, Johnson, Simon, Kermani, Amir, Kwak, James and Mitton, Todd. "The Value of Connections in Turbulent Times: Evidence from the United States." *Journal of Financial Economics* 121, (2016): 368-391.
- Acemoglu, Daron and Robinson, James. "Persistence of Power, Elites, and Institutions." *American Economic Review* 98, no. 1 (2008): 267-293.
- Acemoglu, Daron, Ticchi, Davide and Vindigni, Andrea. "A Theory of Military Dictatorships." *American Economic Journal: Macroeconomics* 2, no. 1 (2010): 1-42.
- Acemoglu, Daron, Ticchi, Davide and Vindigni, Andrea. "Emergence and Persistence of Inefficient States." *Journal of the European Economic Association* 9, no. 2 (2011): 177-208.
- Albertus, Michael and Menaldo, Victor. "Gaming Democracy: Elite Dominance during Transition and the Prospects for Redistribution." *British Journal of Political Science* 44, no. 3 (2014): 575-603.
- Albertus, Michael and Menaldo, Victor. *Authoritarianism and the Elite Origins of Democracy*. Cambridge University Press, 2018.
- Altonji, Joseph G., Elder, Todd E. and Taber, Christopher R. "Selection on Observed and Unobserved Variables: Assessing the Effectiveness of Catholic Schools." *Journal of Political Economy* 113, no. 1 (2005): 151-184.
- Atanasov, Vladimir. "How Much Value Can Blockholders Tunnel? Evidence from the Bulgarian mass privatization auctions." *Journal of Financial Economics* 76, no. 1 (2005): 191-234.
- Baltrunaite, Audinga. "Political Contributions and Public Procurement: Evidence from Lithuania." *Journal of the European Economic Association*, forthcoming.
- Baran, Zeyno. "The Turkish Challenge." *Journal of International Affairs* 54, no. 1 (2000): 127-146.

Barberis, Nicholas, Boycko, Maxim, Shleifer, Andrei and Tsukanova, Natalia. "How does Privatization Work? Evidence from the Russian shops." *Journal of Political Economy* 104, no. 4 (1996): 764-790.

Bel, Germà. "Against the Mainstream: Nazi Privatization in 1930s Germany." *Economic History Review* 63, no. 1 (2010): 34-55.

Black, Bernard, Kraakman, Reinier and Tarassova, Anna. "Russian Privatization and Corporate Governance: What Went Wrong?" *Stanford Law Review* 52, (2000): 1731-1808.

Blanes i Vidal, Jordi, Draca, Mirko and Fons-Rosen, Christian. "Revolving Door Lobbyists." *American Economic Review* 102, no. 7 (2012): 3731-48.

Boycko, Maxim, Shleifer, Andrei and Vishny, Robert W. "Voucher Privatization." *Journal of Financial Economics* 35, (1994): 249-266.

Boycko, Maxim, Shleifer, Andrei and Vishny, Robert W. "A Theory of Privatisation." *Economic Journal* 106, (1996): 309-319.

Boycko, Maxim, Shleifer, Andrei and Vishny, Robert W. *Privatizing Russia*. MIT Press, 1997.

Brocas, Isabelle, Carrillo, Juan D., Wang, Stephanie W. and Camerer, Colin. "Imperfect Choice or Imperfect Attention? Understanding Strategic Thinking in Private Information Games." *Review of Economic Studies* 81, no. 3 (2014): 944-970.

Brough, Wayne T. and Kimenyi, Mwangi S. "On the Inefficient Extraction of Rents by Dictators." *Public Choice*, no. 48 (1986): 37-48.

Burgess, Robin, Jedwab, Remi, Miguel, Edward, Morjaria, Ameet and Padró-i-Miquel, Gerard. "The Value of Democracy: Evidence from Road Building in Kenya." *American Economic Review* 105, no. 6 (2015): 1817-1851.

Campbell, John Y., Lo, Andrew W. and MacKinlay, A. Craig. *The Econometrics of Financial Markets*. Princeton University Press, 1997.

Cavallo, Ascanio, Salazar, Manuel and Sepúlveda, Oscar. *La Historia Oculta del Régimen Militar: Memoria de una Época 1973–1988*. Uqbar editores, 2011.

Celarier, Michelle. "Privatization: A Case Study in Corruption." *Journal of International Affairs* 50, no. 2 (1997): 531-543.

Cingano, Federico and Pinotti, Paolo. "Politicians at Work: The Private Returns and

Social Costs of Political Connections.” *Journal of the European Economic Association* 11, no 2 (2013): 433-465.

Claessens, Stijn, Djankov, Simeon, Fan, Joseph P. and Lang, Larry H. “Disentangling the Incentive and Entrenchment Effects of Large Shareholdings.” *Journal of Finance* 57, no. 6 (2002): 2741-2771.

Claessens, Stijn, Feijen, Erik and Laeven, Luc. “Political Connections and Preferential Access to Finance: The Role of Campaign Contributions.” *Journal of Financial Economics* 88, no. 3 (2008): 554-580.

Colonelli, Emanuele and Prem, Mounu. “Corruption and Firms: Evidence from Random Audits in Brazil.” Unpublished Manuscript, 2017.

Congress Report, Transparencia y patrimonio público, in ‘Informe de la comisión investigadora encargada de analizar presuntas irregularidades en las privatizaciones de empresas del estado ocurridas con anterioridad al año 1990’, chapter 2, 2004.

Crone, Theodore. “An Alternative Definition of Economic Regions in the United States Based on Similarities in State Business Cycles.” *Review of Economics and Statistics* 87, no. 4 (2005): 617-626.

Crump, Richard K., Hotz, V. Joseph, Imbens, Guido W. and Mitnik, Oscar A. “Dealing with Limited Overlap in Estimation of Average Treatment Effects.” *Biometrika* 96, no. 1 (2009): 187-199.

Donelli, Marcelo, Larraín, Borja and Urzúa, Francisco. “Ownership Dynamics with Large Shareholders: An Empirical Analysis.” *Journal of Financial and Quantitative Analysis* 48, no. 2 (2013): 579-609.

D’Souza, Juliet and Megginson, William L. “The Financial and Operating Performance of Privatized Firms during the 1990s.” *Journal of Finance* LIV, no. 4 (1999): 1397-1438.

Dube, Arindrajit, Kaplan, Ethan and Naidu, Suresh. “Coups, Corporations, and Classified Information.” *Quarterly Journal of Economics* 126, no. 3 (2011): 1375-1409.

Ellman, Matthew and Wantchekon, Leonard. “Electoral Competition Under the Threat of Political Unrest.” *Quarterly Journal of Economics* 115, no. 2 (2000): 499-531.

Estrin, Saul, Hanousek, Jan, Kocenda, Evzen and Svejnar, Jan. “The Effects of Privatization and Ownership in Transition Economies.” *Journal of Economic Literature* 47, no. 3 (2009): 699-728.

Faccio, Mara and Hsu, Hung-Chia. "Politically Connected Private Equity and Employment." *Journal of Finance* 72, no. 2 (2017): 539-573.

Faccio, Mara, McConnell, John J. and Masulis, Ronald W. "Political Connections and Corporate Bailouts." *Journal of Finance* 61, no. 6 (2006): 2597-2635.

Ferguson, Thomas and Voth, Hans-Joachim. "Betting on Hitler: The Value of Political Connections in Nazi Germany." *Quarterly Journal of Economics* 123, no. 1 (2008): 101-137.

Fisman, David, Fisman, Raymond, Galef, Julia, Khurana, Rakesh and Wang, Yongxian. "Estimating the Value of Political Connections to Vice-President Cheney." *The B.E. Journal of Economic Analysis and Policy* 13, no. 3 (2012).

Fisman, Raymond. "Estimating the Value of Political Connections." *American Economic Review* 91, no. 4 (2001): 1095-1102.

Fisman, Raymond and Wang, Yongxiang. "Corruption in Chinese privatizations." *Journal of Law, Economics, and Organization* 31, no. 1 (2014): 1-29.

Frydman, Roman, Gray, Cheryl, Hessel, Marek and Rapaczynski, Andrzej. "When does Privatization Work? The Impact of Private Ownership on Corporate Performance in the Transition Economies." *Quarterly Journal of Economics* 114, no. 4 (1999): 1153-1191.

Galal, Ahmed. *Welfare Consequences of Selling Public Enterprises: An Empirical Analysis*. World Bank, 1994.

Goldman, Eitan, Rocholl, Jörg and So, Jongil. "Politically Connected Boards of Directors and the Allocation of Procurement Contracts." *Review of Finance* 17, no. 5 (2013): 1617-1648.

González, Felipe and Prem, Mounu. "Can Television Bring Down a Dictator? Evidence from Chile's "No" campaign." *Journal of Comparative Economics* 46, no. 1 (2018a): 349-361.

--- "The Value of Political Capital: Dictatorship Collaborators as Business Elites." *Journal of Economic Behavior and Organization* 155, (2018b): 217-230.

--- "Losing Your Dictator: Firms during Political Transition." Unpublished Manuscript, 2019.

Green, Richard and Haskel, Jonathan. *Seeking premier-league economy: the role of privatization*. In David Card, Richard Blundell and Richard B. Freeman, eds, "Seeking a

premier economy: the economic effects of British economic reforms, 1980-2000.” University of Chicago Press, 2004.

Grossman, Gene M. and Helpman, Elhanan. “Protection for Sale.” *American Economic Review* 84, no. 4 (1994): 833-850.

Guzmán, Juan Andrés and Rojas, Jorge. *Empresarios Zombies: La Mayor Elusión Tributaria de la Elite Chilena*. Catalonia: Universidad Diego Portales, 2017.

Hachette, Dominique. “Privatizaciones: reforma estructural pero inconclusa.” In Felipe Larraín and Rodrigo Vergara, eds, “La transformación económica de Chile.” Centro de Estudios Públicos, Santiago de Chile, 2001.

Hachette, Dominique and Lüders, Rolf. *Privatización en Chile*. Centro Internacional para el Desarrollo Económico, 1992.

Hodler, Roland and Raschky, Paul A. “Regional Favoritism.” *Quarterly Journal of Economics* 129, no. 2 (2014): 995-1033.

Hsieh, Chang-Tai and Klenow, Peter J. “Misallocation and Manufacturing TFP in China and India.” *Quarterly Journal of Economics* 124, no. 4 (2009): 1403-1448.

Huneeus, Carlos. *The Pinochet Regime*. Lynne Rienner Publishers, 2006.^[L]_{SEP}]

Khanna, Tarun and Palepu, Krishna. “The Future of Business Groups in Emerging Markets: Long-Run Evidence from Chile.” *The Academy of Management Journal* 43, no. 3 (2000): 268-285.^[L]_{SEP}]

Khwaja, Asim I. and Mian, Atif. “Do Lenders Favor Politically Connected Firms? Rent Provision in an Emerging Financial Market.” *Quarterly Journal of Economics* 120, no. 4 (2005): 1371-1411.

Kolari, James W. and Pynnönen, Seppo. “Event Study Testing with Cross-Sectional Correlation of Abnormal Returns.” *Review of Financial Studies* 23, no. 11 (2010): 3996-4025.^[L]_{SEP}]

Kolmogorov, Andrey. “Sulla Determinazione Empirica di una Legge di Distribuzione.” *Giornale dell’Istituto Italiano degli Attuari* 4, (1933): 83-91.^[L]_{SEP}]

La Porta, Rafael and López-de-Silanes, Florencio. “The Benefits of Privatization: Evidence from Mexico.” *Quarterly Journal of Economics* 114, no. 4 (1999): 1193-1242.

Leon-Dermota, Ken.*And Well Tied Down: Chile’s Press Under Democracy*. Praeger, 2003.

Linz, Juan J. and Stepan, Alfred. *Problems of Democratic Transition and Consolidation: Southern Europe, South America, and Post-Communist Europe*. Baltimore: Johns Hopkins University Press, 1996.

López-de-Silanes, Florencio, Shleifer, Andrei and Vishny, Robert W. "Privatization in the United States." *RAND Journal of Economics* 28, no. 3 (1997): 447-471.

Lucca, David, Seru, Amit and Trebbi, Francesco. "The Revolving Door and Worker Flows in Banking Regulation." *Journal of Monetary Economics* 65, (2014): 17-32.

Luechinger, Simon and Moser, Christoph. "The Value of the Revolving Door: Political Appointees and the Stock Market." *Journal of Public Economics* 119, (2014): 93-107.

Marcel, Mario. "Privatización y Finanzas Públicas: El Caso de Chile, 1985-88." *Colección Estudios CIEPLAN* 26, (1989): 5-60.

Martínez Bravo, Mónica. "The Role of Local Officials in New Democracies: Evidence from Indonesia." *American Economic Review* 104, no. 4 (2014): 1244-87.

Martínez Bravo, Mónica, Mukherjee, Priya and Stegmann, Andreas. "The Non-Democratic Roots of Elite Capture: Evidence from Soeharto Mayors in Indonesia." *Econometrica* 85, no. 6 (2017): 1991-2010.

Martínez, Jon I., Stöhr, Bernhard S. and Quiroga, Bernardo. "Family Ownership and Firm Performance: Evidence from Public companies in Chile." *Family Business Review* XX, no. 2 (2007): 83-94.

Meggison, William L. and Netter, Jeffrey M. "From State to Market: A Survey of Empirical Studies on Privatization." *Journal of Economic Literature* 39, no. 2 (2001): 321-389.

Meller, Patricio. *Un Siglo de Economía Política Chilena*. Andrés Bello, 1998.

^[L]_[SEP]Michels, Robert. *Political Parties: A Sociological Study of the Oligarchical Tendencies of Modern Democracy*. New York: Hearst's International LibraryCo, 1915.

^[L]_[SEP]Milovanović, Milić. "Property Rights, Liberty, and Corruption in Serbia." *The Independent Review* XII, no. 2 (2007): 213-234.

Mönckeberg, María Olivia. *El Saqueo de los Grupos Económicos al Estado Chileno*, Ediciones B, 2001.

O'Donnell, Guillermo and Schmitter, Phillipe C. *Transitions from Authoritarian Rule: Tentative Conclusions about Uncertain Democracies*. The Johns Hopkins University

Press, 1986.

Oster, Emily. "Unobservable Selection and Coefficient Stability: Theory and Evidence." *Journal of Business Economics and Statistics* 37, no. 2 (2019): 187-204.

Robinson, Marti J. and Robinson, John. "Permutation Tests for Linear Models." *Australian and New Zealand Journal of Statistics* 43, no. 1 (2001): 75-88.

Rossi, Martin. "The Impact of Individual Wealth on Posterior Political Power." *Journal of Economic Behavior and Organization* 106, no. 1 (2014): 469-480.

Saba, Roberto P. and Manzetti, Luigi. "Privatization in Argentina: The Implications for Corruption." *Crime, Law and Social Change* 25, (1997): 353-369.

Sapienza, Paola. "The Effects of Government Ownership on Bank Lending." *Journal of Financial Economics* 72, no. 2 (2004): 357-384.

Smirnov, Nikolai. "Estimate of Deviation between Empirical Distribution Functions in Two Independent Samples." *Bulletin Moscow University* 2, (1933): 3-16.

Steinhaus, Hugo. "Sur la Division des Corps Matériels en Parties." *Bulletin De L'Académie Polonaise des Sciences* IV, no. 12 (1957): 801-804.

Tangri, Roger and Mwenda, Andrew. "Corruption and Cronysm in Uganda's Privatization in the 1990s." *African Affairs* 100, (2001): 117-133.

Tibshirani, Robert, Walther, Guenther and Hastie, Trevor. "Estimating the Number of Clusters in a Data Set Via the Gap Statistic." *Journal of the Royal Statistical Society: Series B (Statistical Methodology)* 63, no. 2 (2001): 411-423.

Treisman, Daniel. "Democracy by Mistake." NBER Working Paper 23944, Cambridge, MA, 2017.

Tromben, Carlos. *Crónica Secreta de la Economía Chilena*. Ediciones B, 2016.

Zingales, Luigi. "Towards a Political Theory of the Firm." *Journal of Economic Perspectives* 31, no. 3 (2017): 113-130.

Zucman, Gabriel. "Missing Wealth of Nations: Are Europe and the U.S. Net Debtors or Net Creditors?" *Quarterly Journal of Economics* 128, no. 3 (2013): 1321-1364.

TABLE 1
CHARACTERIZATION OF PRIVATIZATION PROCESSES

	Subsample of firms			
	All firms	With controversial processes	Without controversial processes	Difference (2)-(3)
	(1)	(2)	(3)	(4)
Share of board with links to regime	0.08	0.12	0.06	0.06
	(0.15)	(0.18)	(0.12)	[0.16]
Buyer has links to the regime	0.42	0.96	0.00	0.96***
	(0.50)	(0.21)	(0.00)	[0.00]
Closeness to the regime	0.25	0.54	0.03	0.51***
	(0.27)	(0.09)	(0.06)	[0.00]
Underpricing in privatization	0.08	0.23	-0.03	0.26**
	(0.45)	(0.39)	(0.48)	[0.04]
Number of firms	50	22	28	

Notes: Averages and standard deviation (in parentheses) in columns 1-3 and p -values for a double size t -test in square brackets in column 4. Significance level: *** $p < 0.01$, ** $p < 0.05$, * $p < 0.1$.

TABLE 2
FIRMS BEFORE PRIVATIZATION

Difference between (1) and (2)						
	Firms with controversial privatizations	Firms with uncontroversial privatizations	Means p- value [perm. test]	Distributions K-S p-value	Firms without privatization but with reports	Firms with privatization
	(1)	(2)	(3)	(4)	(5)	(6)
Logarithm of assets	20.8 (1.1)	23.9 (1.4)	0.10 [0.10]	0.14	16.2 (1.3)	–
Logarithm of sales	19.0 (1.4)	23.2 (1.4)	0.04 [0.04]	0.12	15.1 (1.8)	–
Return over equity	0.15 (0.05)	0.19 (0.03)	0.42 [0.40]	0.31	0.38 (0.62)	–
Leverage	0.42 (0.05)	0.42 (0.05)	0.99 [0.99]	0.96	0.36 (0.22)	–
Δ Logarithm of assets	0.03 (0.05)	0.01 (0.06)	0.82 [0.81]	0.49	-0.02 (0.24)	–
Δ Logarithm of sales	0.05 (0.10)	0.07 (0.12)	0.89 [0.89]	0.69	0.01 (0.40)	–
Δ Return over equity	0.03 (0.17)	-0.14 (0.14)	0.46 [0.44]	0.85	-0.34 (0.63)	–
Δ Leverage	0.08 (0.06)	0.10 (0.05)	0.86 [0.87]	0.40	0.29 (0.77)	–
Tobin's q_t	0.58 (0.08)	0.57 (0.06)	0.93 [0.94]	0.86	–	–
Years since established	40 (5)	49 (7)	0.36 [0.39]	0.83	31 (21)	–
Year of privatization	1983 (1)	1981 (1)	0.09 [0.10]	0.22	–	1979 (5)
Number of firms	22	28			25	188

Notes: Are there observable differences between firms with controversial and uncontroversial privatization processes *before* privatization? This table provides evidence by presenting averages of variables in the reports before the year each firm was privatized. Column 3 presents the p -value for differences in means across groups in columns 1 and 2. Column 4 compares distributions in columns 1 and 2 and presents the p -value from the Kolmogorov-Smirnov (K-S) test (Kolmogorov, 1933; Smirnov, 1933). For reference, column 5 presents descriptive statistics for firms that were not privatized and have annual reports; we use the average privatization year in the firm's industry. Column 6 presents the privatization year for firms without reports. We present standard deviations in parenthesis and p -values with and without correction for inference in small sample.[†] Sub-sample of 41 firms. More details in the data and results sections.

TABLE 3
UNDERSTANDING PRIVATIZATION CHARACTERISTICS

Dependent variable	Underpriced (average of 0.08)				Closeness-to-the-regime (average of 0.25)		
	(1)	(2)	(3)	(4)	(5)	(6)	(7)
Logarithm of assets	0.00	-0.01	0.03	0.02	0.01	0.01	0.02
	(0.02)	(0.02)	(0.02)	(0.02)	(0.01)	(0.01)	(0.02)
Logarithm of sales	0.00	0.00	0.00	0.02	-0.02***	-0.03***	-0.02***
	(0.01)	(0.01)	(0.01)	(0.01)	(0.01)	(0.01)	(0.01)
Leverage	0.07	0.25	0.04	0.16	-0.08	-0.21	-0.27
	(0.20)	(0.28)	(0.28)	(0.27)	(0.13)	(0.17)	(0.18)
Return over equity	-0.06	0.06	0.19	0.27	-0.06	-0.21	-0.16
	(0.20)	(0.33)	(0.33)	(0.36)	(0.18)	(0.23)	(0.23)
1980s privatization wave			0.67**	0.57**			0.21
			(0.30)	(0.26)			(0.23)
Closeness-to-the-regime				0.46*			
				(0.24)			
Number of firms	50	50	50	50	50	50	50
R-squared	0.02	0.13	0.21	0.27	0.15	0.22	0.25
Industry fixed effects	No	Yes	Yes	Yes	No	Yes	Yes

Notes: What pre-privatization variables predict privatization characteristics? This table presents estimates from cross-sectional regressions using privatization characteristics as dependent variable - i.e. underpricing or closeness to the regime - and pre-privatization variables as predictors. More details in the data section. Robust standard errors in parentheses. Significance level: *** $p < 0.01$, ** $p < 0.05$, * $p < 0.1$.

TABLE 4
THE STOCK MARKET

Days after the plebiscite:	1 day	3 days	5 days	8 days	10 days
	(1)	(2)	(3)	(4)	(5)
Panel A: without controls					
Controversial privatization	-0.08***	-0.06***	-0.09***	-0.06*	-0.06*
	(0.03)	(0.02)	(0.03)	(0.03)	0.03
	[0.00]	[0.00]	[0.01]	[0.08]	[0.09]
Number of firms	41	41	41	41	41
R-squared	0.18	0.16	0.17	0.08	0.08
Pre-privatization controls (X_i)	No	No	No	No	No
Industry fixed effects (η_j)	Yes	Yes	Yes	Yes	Yes
Panel B: with controls					
Controversial privatization	-0.07**	-0.05**	-0.07**	-0.04	-0.03
	(0.03)	(0.02)	(0.04)	(0.04)	(0.04)
	[0.03]	[0.04]	[0.05]	[0.33]	[0.38]
Number of firms	41	41	41	41	41
R-squared	0.29	0.31	0.28	0.16	0.15
Pre-privatization controls (X_i)	Yes	Yes	Yes	Yes	Yes
Industry fixed effects (η_j)	Yes	Yes	Yes	Yes	Yes

Notes: Does the value of firms with controversial privatization processes changes after the unexpected announcement of Chile's transition to democracy in October 5th of 1988? Each column in this table provides evidence by presenting OLS estimates equation (2) in the paper. We collected data on stock prices from newspaper *El Mercurio*. Our sample decreases from 50 to 41 firms because in order to calculate abnormal returns we need to observe stock prices four months before the event we study, and we do not observe these for 9 firms. More details in the results section. Robust standard errors in parentheses and p -values correcting for small sample inference in square brackets. Significance level: *** $p < 0.01$, ** $p < 0.05$, * $p < 0.1$.

TABLE 5
THE CREDIT MARKET

	Banco del Estado	Private Banks	International Banks	Banco del Estado	Private Banks	International Banks	Leverage	Log total debt
Panel A: years 1988–1990	(1)	(2)	(3)	(4)	(5)	(6)	(7)	(8)
Controversial privatization	0.30**	-0.01	0.03	-0.04	-0.01	-0.01	0.00	1.55***
	(0.14)	(0.06)	(0.07)	(0.02)	(0.01)	(0.01)	(0.04)	(0.42)
	[0.05]	[0.89]	[0.68]	[0.04]	[0.57]	[0.30]	[0.96]	[0.00]
Number of firms	50	50	50	12	33	32	50	50
R-squared	0.44	0.19	0.22	0.38	0.01	0.04	0.47	0.39
Pre-privatization controls (X_i)	Yes	Yes	Yes	No	No	No	Yes	Yes
Industry fixed effects (η_i)	Yes	Yes	Yes	No	No	No	Yes	Yes
Avg. uncontroversial privatizations	0.19	0.96	0.93	0.13	0.09	0.10	0.33	16.41
Avg. firms without privatization	0.08	0.87	0.87	0.07	0.10	0.10	0.36	14.50
Panel B: years 1986–1987								
Controversial privatization	0.14	0.03	0.10	-0.01	-0.01	0.01	-0.01	1.34***
	(0.11)	(0.06)	(0.09)	(0.02)	(0.01)	(0.01)	(0.06)	(0.44)
	[0.30]	[0.76]	[0.26]	[0.78]	[0.71]	[0.46]	[0.90]	[0.01]
Number of firms	50	50	50	10	32	33	50	50
R-squared	0.57	0.49	0.25	0.01	0.01	0.02	0.64	0.42
Pre-privatization controls (X_i)	Yes	Yes	Yes	No	No	No	Yes	Yes
Industry fixed effects (η_i)	Yes	Yes	Yes	No	No	No	Yes	Yes
Avg. uncontroversial privatizations	0.11	0.93	0.89	0.08	0.08	0.08	0.41	16.5
Avg. firms without privatization	0.10	0.82	0.82	0.06	0.10	0.09	0.46	14.62

Notes: Each column presents estimates of equation (3) where we measure the dependent variable in 1988–1990 (Panel A) or in 1986–1987 (Panel B). Dependent variables measuring loans, interest rates, and leverage (debt over assets) are own construction from firm-level reports. Banco del Estado is the main state owned bank in Chile. More details in the results section. Robust standard errors in parentheses and p -values correcting for small sample inference in square brackets. Significance level: *** $p < 0.01$, ** $p < 0.05$, * $p < 0.1$.

TABLE 6
THE BEGINNING OF DEMOCRACY

	Logarithm assets	Logarithm sales	Leverage	Return over equity	Stock returns since year of privatization
	(1)	(2)	(3)	(4)	(5)
Controversial privatization	1.62***	0.92	0.04	0.01	-0.11
	(0.35)	(0.67)	(0.05)	(0.05)	(0.09)
	[0.00]	[0.20]	[0.57]	[0.93]	[0.34]
Number of firms	50	50	50	50	43
R-squared	0.48	0.44	0.45	0.34	0.58
Pre-privatization controls (X_i)	Yes	Yes	Yes	Yes	Yes
Industry fixed effects (η_j)	Yes	Yes	Yes	Yes	Yes
Avg. uncontroversial privatizations	17.77	17.21	0.32	0.16	0.23
Avg. firms without privatization	16.36	15.56	0.33	0.42	0.43

Notes: Each column in this table presents estimates of equation (3) with outcomes at the beginning of democracy, i.e. at the end of year 1990. More details in the results section. Robust standard errors in parentheses and p -values correcting for small sample inference in square brackets. Significance level: *** $p < 0.01$, ** $p < 0.05$, * $p < 0.1$.

TABLE 7
POLITICS IN DEMOCRACY

	Coefficient controversial privatization (β)	p -value permutation test	Average uncontroversial privatizations	R-squared
Dependent variable:	(1)	(2)	(3)	(4)
Employed any politician in 1995	0.25* (0.14)	[0.08]	0.18	0.25
Employed any politician in 2000	0.28* (0.15)	[0.08]	0.32	0.29
Employed any politician in 2005	0.27 (0.18)	[0.10]	0.26	0.24
Employed politician of the <i>old regime</i> in 1995	0.25* (0.14)	[0.07]	0.14	0.33
Employed politician of the <i>old regime</i> in 2000	0.23 (0.15)	[0.13]	0.25	0.27
Employed politician of the <i>old regime</i> in 2005	-0.09 (0.13)	[0.53]	0.22	0.29
Employed politician of the <i>new regime</i> in 1995	-0.02 (0.06)	[0.79]	0.07	0.05
Employed politician of the <i>new regime</i> in 2000	0.09 (0.11)	[0.38]	0.11	0.17
Employed politician of the <i>new regime</i> in 2005	0.40*** (0.15)	[0.00]	0.07	0.33
Legal campaign finance	0.31** (0.15)	[0.05]	0.36	0.37
Illegal campaign finance	0.18 (0.14)	[0.17]	0.18	0.21
Appeared in the Panama Papers	0.36** (0.15)	[0.02]	0.18	0.28
Number of firms	50			
Pre-privatization controls (X_i)	Yes			
Industry fixed effects (η_j)	Yes			

Notes: Each row in this table presents estimates of equation (3). The “old regime” corresponds to the Pinochet regime (1973–1990) and the “new regime” corresponds to the period after 1990. More details in the results section. Robust standard errors in parentheses and p -values correcting for small sample inference in square brackets. Significance level: *** $p < 0.01$, ** $p < 0.05$, * $p < 0.1$.

TABLE 8

ROBUSTNESS OF RESULTS AND OMITTED VARIABLES

	Truncate matching (Crump et al. 2009)	Matching controls pscore controversial	Matching using k- nearest neighbor	Adds control for privatization wave	Drops firms with takeovers	Coefficient stability (Oster 2017)	Journalistic investig. (Mönckeberg 2001)
Dictatorship	(1)	(2)	(3)	(4)	(5)	(6)	(7)
Cumulative abnormal returns (5 days)	-0.10*** (0.03)	-0.08** (0.03)	-0.11*** (0.04)	-0.09*** (0.03)	-0.10*** (0.04)	-0.03	-0.07* (0.04)
Indicator for loans with state bank	0.29** (0.14)	0.31** (0.14)	0.50*** (0.11)	0.31** (0.15)	0.14 (0.16)	0.16	0.46** (0.17)
Leverage	0.01 (0.04)	0.01 (0.04)	0.16* (0.09)	0.00 (0.04)	0.00 (0.05)	-0.01	0.06 (0.05)
Democracy							
Employed any politician 1995	0.29** (0.13)	0.27** (0.13)	0.10 (0.26)	0.26* (0.14)	0.27** (0.13)	0.60	0.53** (0.23)
Employed any politician 2005	0.28 (0.17)	0.26* (0.15)	0.40*** (0.12)	0.27 (0.18)	0.23 (0.23)	0.40	0.40* (0.23)
Employed politician of <i>old</i> regime 1995	0.29** (0.14)	0.28** (0.13)	0.30** (0.14)	0.26* (0.14)	0.23* (0.12)	0.50	0.41* (0.21)
Employed politician of <i>old</i> regime 2005	-0.09 (0.13)	-0.09 (0.13)	0.05 (0.10)	-0.08 (0.14)	-0.11 (0.20)	-0.14	-0.02 (0.13)
Employed politician of <i>new</i> regime 1995	-0.02 (0.07)	-0.01 (0.06)	-0.20 (0.21)	-0.03 (0.06)	0.02 (0.07)	0.09	0.09 (0.17)
Employed politician of <i>new</i> regime 2005	0.41*** (0.14)	0.40*** (0.14)	0.40*** (0.13)	0.39*** (0.14)	0.41** (0.17)	0.70	0.52** (0.21)
Legal campaign finance	0.32** (0.15)	0.33** (0.15)	0.35* (0.21)	0.29* (0.15)	0.37** (0.17)	0.46	0.35* (0.19)
Illegal campaign finance	0.16 (0.13)	0.19 (0.13)	-0.05 (0.18)	0.14 (0.13)	-0.01 (0.13)	0.51	0.51*** (0.18)
Appeared in the Panama Papers	0.34** (0.16)	0.33** (0.15)	0.20 (0.14)	0.33** (0.16)	0.29 (0.19)	0.67	0.50** (0.21)
Number of firms	44	48	48	50	43	50	50

Notes: Each estimate comes from a different estimation strategy. See the results section for details. Robust standard errors in parentheses. Significance level: *** $p < 0.01$, ** $p < 0.05$, * $p < 0.1$.

TABLE 9
UNBUNDLING THE IMPORTANCE OF PRIVATIZATION CHARACTERISTICS

	Closeness to the regime	Underpricing in sale	p -value (1) = (2)	p -value (1)=0 & (2)=0
Dictatorship	(1)	(2)	(3)	(4)
Cumulative abnormal returns (5 days)	-0.03** (0.01)	-0.03 (0.02)	0.86	0.02
Indicator for loans with state bank	0.12 (0.08)	0.11 (0.08)	0.95	0.03
Average interest rate with state bank	-0.01 (0.01)	-0.02 (0.01)	0.87	0.09
Leverage	0.00 (0.02)	0.01 (0.03)	0.73	0.92
Democracy				
Employed any politician 1995	0.09 (0.07)	0.17* (0.09)	0.51	0.05
Employed any politician 2005	0.14 (0.08)	-0.04 (0.11)	0.24	0.26
Employed politician of <i>old regime</i> 1995	0.08 (0.07)	0.15* (0.08)	0.58	0.04
Employed politician of <i>old regime</i> 2005	-0.02 (0.07)	-0.05 (0.09)	0.83	0.81
Employed politician of <i>new regime</i> 1995	-0.02 (0.03)	0.06 (0.06)	0.26	0.53
Employed politician of <i>new regime</i> 2005	0.17 (0.07)	0.07 (0.07)	0.36	0.02
Legal campaign finance	0.15** (0.07)	0.02 (0.10)	0.31	0.11
Illegal campaign finance	0.12* (0.07)	-0.07 (0.09)	0.12	0.20
Appeared in the Panama Papers	0.15* (0.08)	0.05 (0.07)	0.41	0.11

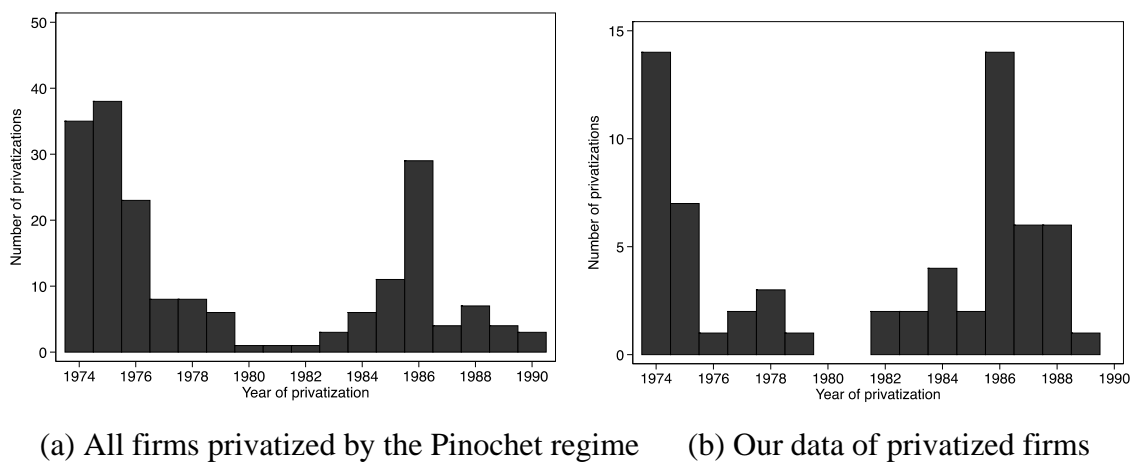
Notes: Each row in this table presents two OLS estimates from a single regression that includes pre-privatization controls and industry fixed effects. See the discussion section for details. Robust standard errors in parentheses. Significance level: *** $p < 0.01$, ** $p < 0.05$, * $p < 0.1$.

TABLE 10
THE IMPORTANCE OF POLITICALLY CONNECTED BUYERS

	Politically connected buyers during privatization	Politically connected firm before privatization	p-value (1)=(2)	p-value (1)=0 & (2)=0
Dictatorship	(1)	(2)	(3)	(4)
Cumulative abnormal returns (5 days)	-0.10*** (0.03)	0.00 (0.03)	0.05	0.01
Indicator for loans with state bank	0.32** (0.14)	-0.03 (0.17)	0.10	0.08
Average interest rate with state bank	-0.04** (0.03)	0.00 (0.01)	0.14	0.30
Leverage	0.01 (0.05)	-0.04 (0.07)	0.61	0.86
Democracy				
Employed any politician 1995	0.09 (0.12)	0.48*** (0.16)	0.07	0.01
Employed any politician 2005	0.19 (0.19)	0.16 (0.19)	0.92	0.27
Employed politician of <i>old regime</i> 1995	0.10 (0.11)	0.44*** (0.14)	0.05	0.01
Employed politician of <i>old regime</i> 2005	-0.15 (0.12)	0.25 (0.15)	0.05	0.15
Employed politician of <i>new regime</i> 1995	-0.03 (0.08)	0.02 (0.10)	0.79	0.94
Employed politician of <i>new regime</i> 2005	0.37** (0.16)	-0.06 (0.16)	0.10	0.07
Legal campaign finance	0.26* (0.14)	0.21 (0.17)	0.85	0.10
Illegal campaign finance	0.20 (0.14)	0.10 (0.18)	0.66	0.30
Appeared in the Panama Papers	0.34*** (0.16)	-0.08 (0.17)	0.08	0.10

Notes: Each row in this table presents two OLS estimates from a single regression that includes pre-privatization controls and industry fixed effects. See the discussion section for details. Robust standard errors in parentheses. Significance level: *** $p < 0.01$, ** $p < 0.05$, * $p < 0.1$.

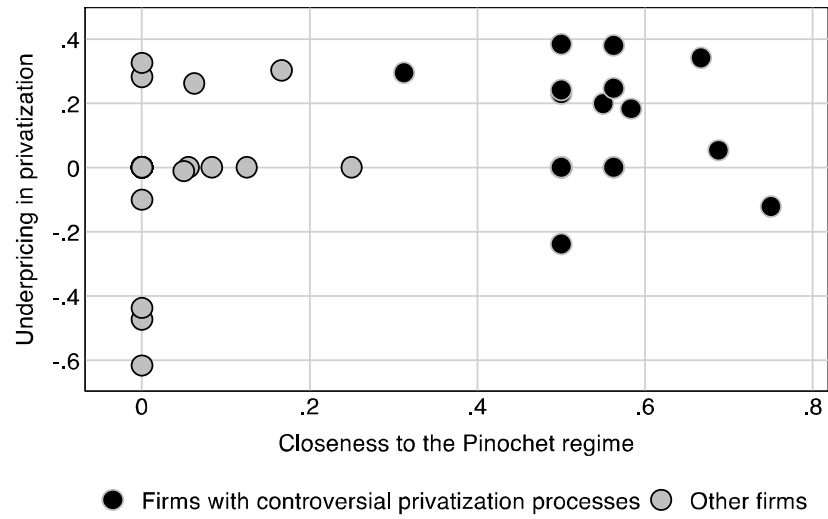
FIGURE 1
PRIVATIZATIONS BY YEAR



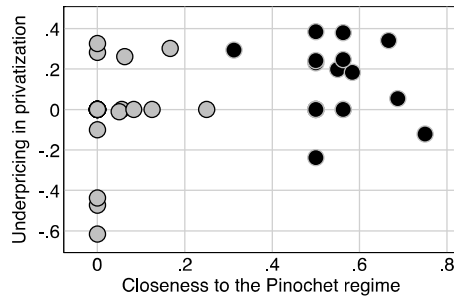
(a) All firms privatized by the Pinochet regime (b) Our data of privatized firms

Notes: This figure shows the distribution of privatizations by year during the Pinochet dictatorship (1973-1990). Panel (a) shows all privatizations implemented by the regime as presented in Congress Report (2004). Panel (b) shows the distribution of privatizations in our dataset.

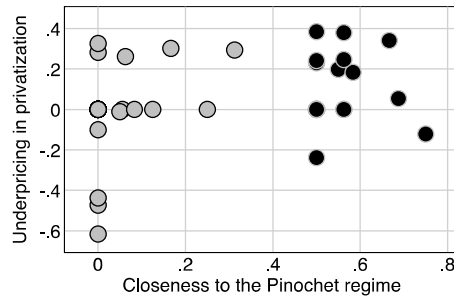
FIGURE 2
DETECTING CONTROVERSIAL PRIVATIZATION PROCESSES



(a) *k*-means clustering algorithm



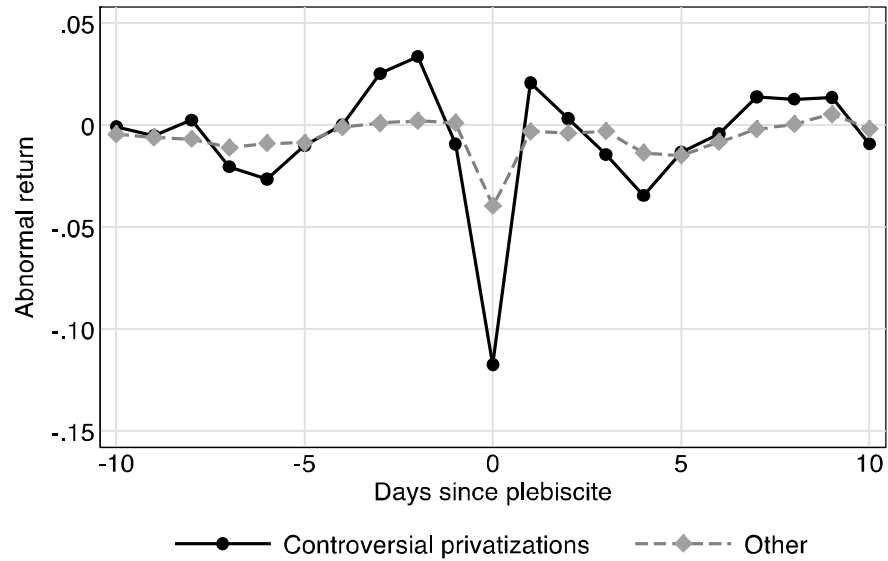
(b) Spectral clustering



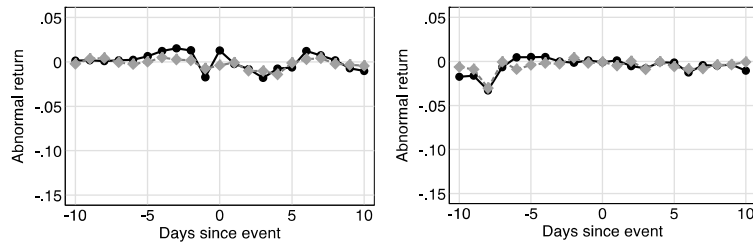
(c) Agglomeration clustering

Notes: We classify firms using different clustering algorithms. See the data section for details.

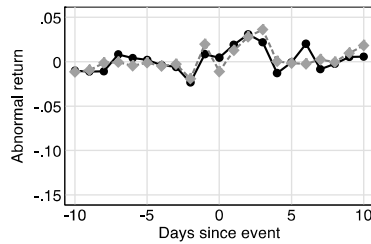
Figure 3
THE STOCK MARKET



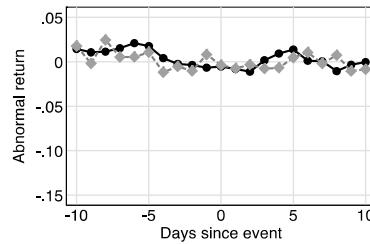
(a) Announcement of transition



(b) Pinochet gets nominated



(c) Constitutional reform



(d) 1989 Presidential Election (e) New government takes office

Notes: Own construction using stock price data hand-collected from contemporary newspaper *El Mercurio*, available at Chile's National Library. See the results section for details.