



City Research Online

City, University of London Institutional Repository

Citation: Buccheri, F., De Martino, A., Pereira, R. G., Brouwer, P. W. & Egger, R. (2022). Phonon-limited transport and Fermi arc lifetime in Weyl semimetals. *Physical Review B*, 105(8), 085410. doi: 10.1103/physrevb.105.085410

This is the accepted version of the paper.

This version of the publication may differ from the final published version.

Permanent repository link: <https://openaccess.city.ac.uk/id/eprint/27856/>

Link to published version: <https://doi.org/10.1103/physrevb.105.085410>

Copyright: City Research Online aims to make research outputs of City, University of London available to a wider audience. Copyright and Moral Rights remain with the author(s) and/or copyright holders. URLs from City Research Online may be freely distributed and linked to.

Reuse: Copies of full items can be used for personal research or study, educational, or not-for-profit purposes without prior permission or charge. Provided that the authors, title and full bibliographic details are credited, a hyperlink and/or URL is given for the original metadata page and the content is not changed in any way.

Phonon-limited Transport and Fermi Arc Lifetime in Weyl Semimetals

Francesco Buccheri,¹ Alessandro De Martino,² Rodrigo G. Pereira,^{3,4} Piet W. Brouwer,⁵ and Reinhold Egger¹

¹*Institut für Theoretische Physik, Heinrich-Heine-Universität, D-40225 Düsseldorf, Germany*

²*Department of Mathematics, City, University of London, EC1V 0HB London, UK*

³*International Institute of Physics, Universidade Federal do Rio Grande do Norte, Natal, RN, 59078-970, Brazil*

⁴*Departamento de Física Teórica e Experimental, Universidade Federal do Rio Grande do Norte, Natal, RN, 59078-970, Brazil*

⁵*Dahlem Center for Complex Quantum Systems and Institut für Physik, Freie Universität Berlin, Arnimallee 14, D-14195 Berlin, Germany*

(Dated: February 11, 2022)

Weyl semimetals harbor topological Fermi-arc surface states which determine the nontrivial charge current response to external fields. We here study the quasiparticle decay rate of Fermi arc states arising from their coupling to acoustic phonons, as well as the phonon-limited conductivity tensor for a clean Weyl semimetal slab. Using the phonon modes for an isotropic elastic continuum with a deformation potential coupling to electrons, we determine the temperature dependence of the quasiparticle decay rate, both near and far away from the arc termination points. By solving the coupled Boltzmann equations for the bulk and arc state distribution functions in the slab geometry, we show how the linear response conductivity depends on key parameters such as the temperature, the chemical potential, the geometric shape of the Fermi arcs, or the slab width. The chiral nature of Fermi arc states causes an enhancement of the longitudinal conductivity along the chiral direction at low temperatures, together with a $1/T^2$ scaling regime at intermediate temperatures without counterpart for the conductivity along the perpendicular direction.

I. INTRODUCTION

Reaching a firm understanding of three-dimensional Weyl semimetal (WSM) materials represents an important goal of modern condensed matter physics [1–7]. WSMs are characterized by a gapped quasiparticle spectrum throughout the Brillouin zone, with the exception of an even number of nondegenerate band touchings called Weyl nodes. Due to the breaking of inversion and/or time-reversal symmetry, Kramers degeneracy is absent and relativistic Weyl fermions represent the relevant low-energy degrees of freedom. The Weyl nodes act as sources (or sinks) of Berry curvature and thus can be associated with a topological charge [8]. As a consequence, many interesting physical effects of topological origin have been predicted and observed in WSMs. For instance, WSMs allow for striking manifestations of the chiral Adler-Bell-Jackiw anomaly [9, 10], such as a negative magnetoresistivity in parallel electric and magnetic fields [11–18]. The relativistic low-energy Weyl cone spectrum and the associated nontrivial response to external electromagnetic fields [19, 20] represent clear hallmarks of Weyl materials.

The gapless bulk Weyl nodes must coexist on general grounds with gapless and topologically protected *Fermi-arc surface states*, which connect the projections on the surface Brillouin zone of different Weyl nodes. These surface states are chiral, i.e., have a unidirectional sense of propagation, and define open curves as Fermi surface segments [21–34]. The Fermi arc parts of the Fermi surface seamlessly merge with the bulk quasiparticle parts at the arc termination points [6, 23, 35, 36]. Upon approaching the latter points, the penetration depth of the Fermi-arc surface states into the bulk diverges.

Angle-resolved photoemission spectroscopy (ARPES)

and scanning tunneling microscopy (STM) experiments have confirmed the existence of Fermi arc states in various transition metal compounds such as TaAs, TaP, NbAs, or NbP [4, 5, 37–46]. Moreover, for the magnetic WSM material $\text{Co}_3\text{Sn}_2\text{S}_2$, Fermi arc states have been observed by ARPES and STS [47, 48]. These surface-sensitive probe techniques have shown that the geometric shape and the corresponding spin orientations of a constant-energy arc in the surface Brillouin zone depends on the specific WSM material. At the same time, however, Fermi-arc surface states are directly responsible for a plethora of universal (material-independent) phenomena, e.g., density of states oscillations [49], supercurrent oscillations [50], unusually quantized semiclassical orbits in a magnetic field [51, 52], or anomalous charge [22, 28, 53, 54] and heat transport [55, 56]. Fermi arc states are also connected to the anomalous Hall effect in magnetic WSMs [15, 35, 57]. The latter has recently been observed experimentally [58–61].

Based on topological arguments, one may expect that arc states give rise to non-dissipative transport phenomena. However, the gapless nature of WSMs implies that this is a rather subtle issue. Indeed, if arc and bulk states are connected by some arc-bulk scattering mechanism, arc transport will generally be dissipative. Such a mechanism has been identified in terms of elastic disorder scattering in Ref. [24], see also Ref. [62]. We note that Weyl points survive the presence of weak disorder [63, 64], which also implies that arc states remain well-defined [25, 65]. Disorder can arise due to randomly distributed impurities or due to sample inhomogeneities [66, 67]. However, ultrahigh mobilities have been reported for WSM materials, e.g., NbP [53], and disorder could even be eliminated altogether in fully controlled

artificial (metamaterial) WSM realizations [68].

In this work, we study the quasiparticle decay rate of Fermi arc states and the temperature-dependent conductivity for a clean (disorder-free) WSM slab, assuming that acoustic phonons provide the most important electron scattering and equilibration mechanism. We note that this quasiparticle decay rate also governs the energy transfer between electrons and phonons [69]. We will not take into account optical phonons, which have recently been studied both theoretically [70–75] and experimentally [76–78], but instead focus on acoustic phonons which dominate at low temperatures. While we investigate phonon-induced effects on the electronic properties of WSMs, it is also of significant interest to study electron-induced effects on phonon observables. For instance, recent works have addressed the Kohn anomaly [79–81], quantum oscillations of the sound velocity [82, 83] in WSMs, and the phonon magnetochiral effect where one finds a direction-dependent sound velocity in a magnetic field [84–86]. Future theoretical work could study such phenomena using the framework presented below.

Let us next describe the structure of this article, along with a summary of our main results. In Sec. II, we describe our model. The electronic properties of a WSM are modeled in terms of a well-known inversion-symmetric two-band model with broken time reversal symmetry, featuring just two Weyl nodes [87]. We consider a slab geometry with finite width L along the \hat{x} direction, see Fig. 1, where the Weyl points are separated by the vector $2k_W\hat{z}$ in the bulk Brillouin zone and the chiral direction is denoted by the unit vector \hat{y} . In Sec. IIA we diagonalize the electronic problem with boundary conditions parametrized by a phenomenological angle α [56]. At fixed energy, we obtain chiral Fermi-arc surface states whose dispersion generally has a curved geometrical shape in the surface Brillouin zone: For $\alpha = 0$, one finds straight arcs, while $\alpha \rightarrow \pi/2$ corresponds to widely open arcs. Next, in Sec. IIB, we specify our model for the phonon Hamiltonian based on isotropic elastic continuum theory, see also Refs. [88–90]. We assume that acoustic phonons couple to electrons via the deformation potential, see Sec. IIC. (Our theory can also be adapted to other phonon models, e.g., as obtained from *ab initio* calculations [91].) We introduce the relevant Bloch-Grüneisen temperature scales in Sec. IID.

In Sec. III, we apply Boltzmann theory to the case of phonon-induced transport in the WSM slab geometry of Fig. 1. In Sec. IIIA, we present the Boltzmann equations for the bulk and arc state distribution functions. We here focus on the linear response regime, where a linearized version of the Boltzmann equations is sufficient, see Sec. IIIB. Since sound velocities are typically two orders of magnitude below the Fermi velocity, we also implement a quasi-elastic approximation. Finally, in Sec. IIIC, we discuss the decay rate for bulk quasiparticles and the applicability conditions for our theory.

In Sec. IV, we address the temperature-dependent de-

cay rate Γ of Fermi arc states. This rate receives contributions from arc-arc scattering, see Sec. IVA, and from arc-bulk scattering, see Sec. IVB, and it may be observed through the linewidth of ARPES peaks [92]. We find different temperature scaling regimes which depend on the position along the arc. At low temperatures and away from the arc edges, the arc-arc contribution dominates and yields $\Gamma \propto T^3$ because arc-bulk scattering is activated in general. However, the activation energy for arc-bulk scattering vanishes upon approaching the arc edges, where we find a low-temperature regime with $\Gamma \propto T^{5/2}$.

In Sec. V, we discuss the temperature dependence of the conductivity tensor. We first provide qualitative arguments for the longitudinal conductivity along the chiral direction (σ_{yy}), see Sec. VA, and along the perpendicular direction (σ_{zz}), see Sec. VB. We find the same power law scaling for both conductivities at very low ($\sigma_{jj} \propto 1/T^5$) and at high ($\sigma_{jj} \propto 1/T$) temperatures. However, the chirality of arc states admits an intermediate regime with $\sigma_{yy} \propto 1/T^2$ which has no counterpart in σ_{zz} . We then describe a numerical solution of the coupled Boltzmann integral equations in Sec. VC. The corresponding results confirm our qualitative analysis in Secs. VA and VB. Apart from the temperature dependence of σ_{jj} , we study the effects of changing the surface parameter α , the chemical potential μ , or the slab width L .

The paper concludes with an outlook in Sec. VI. Technical details have been relegated to several Appendices. Throughout, the electron charge is denoted by $e < 0$ and we often set $k_B = \hbar = 1$.

II. MODEL

In this section, we describe the model employed in our study. In Sec. IIA, we introduce a two-band model for electrons in a WSM slab with only two Weyl nodes [87]. We impose boundary conditions which depend on a phenomenological angle α quantifying the curvature of topological Fermi arc states in the surface Brillouin zone [56]. A description of acoustic phonons using elastic continuum theory [88–90] is given in Sec. IIB. To allow for a theoretical description of phonon-mediated scattering of arc as well as bulk electron states, in Secs. IIA and IIB we give expressions for electron wavefunctions and phonon displacement fields in the bulk of the slab as well as near its surfaces. In Sec. IIC we discuss electron-phonon coupling in the framework of the deformation potential, using the wavefunctions and displacement fields calculated in Secs. IIA and IIB to construct the electron-phonon matrix elements. We discuss characteristic temperatures of our model in Sec. IID.

A. Electronic model and Fermi arc states

We start from a well-known two-band model for a WSM with only two Weyl nodes [20, 24, 56, 87] sepa-

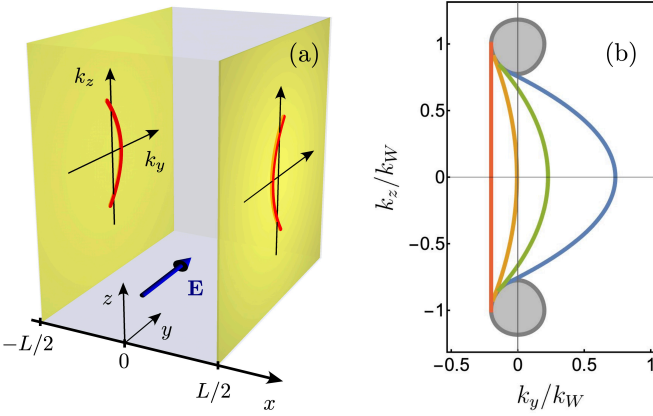


Figure 1. WSM slab geometry. (a) The sample is infinitely extended along the (y, z) -directions, with conserved momentum $\mathbf{k}_{\parallel} = (k_y, k_z)$, and has the transverse width L along the x -direction. Fermi-arc surface states are sketched in the surface Brillouin zone for $\alpha > 0$ and constant energy $\varepsilon > 0$. (b) Arc shapes in the (k_y, k_z) -plane, see Eq. (2.19), for the surface state at $x = -L/2$ with constant energy $\varepsilon = 0.2k_W v$ and different angles $\alpha = 0, 0.4, 0.8, 1.2$ (from left to right). The shaded discs indicate phase space regions where bulk states are present. They appear slightly elongated in the z -direction due to the anisotropy of the bulk dispersion relation.

rated in the z direction in reciprocal space. We consider a slab geometry for which the system is taken as infinitely extended in the y and z directions, see Fig. 1. We use the notation $\mathbf{r} = (x, \mathbf{r}_{\parallel})$, where $\mathbf{r}_{\parallel} = (y, z)$ contains the in-plane coordinates, and use \hat{x} , \hat{y} , and \hat{z} to denote the unit vectors in the directions of the coordinate axes. In the same way, the momentum is written as $\mathbf{k} = (k_x, \mathbf{k}_{\parallel})$, where the in-plane momentum $\mathbf{k}_{\parallel} = (k_y, k_z)$ is conserved because of translation symmetry in the y and z directions. We write $k = |\mathbf{k}|$ and $k_{\parallel} = |\mathbf{k}_{\parallel}|$. In the x -direction, the slab has the width L . We choose the origin of the coordinate system such that the surfaces of the slab are at $x = \pm L/2$.

The electrons are described by the two-band Hamiltonian [20, 24, 56, 87]

$$H_0(\mathbf{k}) = v(\sigma_x k_x + \sigma_y k_y) + m(k_z) \sigma_z, \quad m(k_z) = \frac{v}{2k_W} (k_z^2 - k_W^2), \quad (2.1)$$

where $k_x = -i\partial/\partial x$, $\sigma_{x,y,z}$ are Pauli matrices acting in a combined spin-orbital space, and v is the Fermi velocity. The time-reversal symmetry breaking parameter $k_W > 0$ determines the distance between the two Weyl points in momentum space, which are at $\mathbf{k} = (0, 0, \pm k_W)$ and energy $\varepsilon = 0$. (The separation between the two Weyl points is assumed to be parallel to the sample surfaces.) A lattice model that has Eq. (2.1) as its low-energy limit was considered in Ref. [36]. One easily checks that H_0 is invariant under inversion I ,

$$H_0(k_x, \mathbf{k}_{\parallel}) = \sigma_z H_0(-k_x, -\mathbf{k}_{\parallel}) \sigma_z, \quad (2.2)$$

and under the magnetic twofold rotation symmetry $C_{2x}T$,

$$H_0(k_x, \mathbf{k}_{\parallel}) = \sigma_z H_0^*(-k_x, \mathbf{k}_{\parallel}) \sigma_z. \quad (2.3)$$

Although these symmetries are not essential for the temperature dependence of the low-temperature conductivity, their presence helps to simplify our expressions.

At $x = \pm L/2$ we impose boundary conditions for the two-component spinor $|\Phi(\mathbf{r})\rangle$, parameterized by the angles α_{\pm} [93]

$$|\Phi(\pm L/2, \mathbf{r}_{\parallel})\rangle = \pm M(\alpha_{\pm}) |\Phi(\pm L/2, \mathbf{r}_{\parallel})\rangle, \quad (2.4) \\ M(\alpha) = \sigma_y \cos \alpha + \sigma_z \sin \alpha.$$

Equation (2.4) automatically ensures that the transverse component of the charge current vanishes at the slab surfaces. Inversion symmetry imposes the condition $\alpha_- = -\alpha_+ \equiv \alpha$. Similar boundary conditions have been used before for related WSM models [24] and for different geometries [56, 94, 95]. The boundary condition (2.4) is compatible with the magnetic twofold rotation symmetry (2.3) and forces the pseudospin for $x = \pm L/2$ to be in the yz -plane, at an angle α_{\pm} with the positive (+) or negative (-) y axis. Specifically, setting $\alpha_- = -\alpha_+ = \alpha$, Eq. (2.4) implies that

$$\langle \xi_{\pm}(\alpha) | \Phi(\pm L/2) \rangle = 0, \quad (2.5)$$

where

$$|\xi_{\pm}(\alpha)\rangle = \begin{pmatrix} \pm \sin(\pi/4 + \alpha/2) \\ -i \cos(\pi/4 + \alpha/2) \end{pmatrix}. \quad (2.6)$$

1. Bulk states

The bulk spectrum of the Hamiltonian (2.1) is

$$\varepsilon_{\mathbf{k}, \eta=\pm}^{(b)} = \eta \sqrt{v^2(k_x^2 + k_y^2) + m^2(k_z)}. \quad (2.7)$$

The corresponding bulk eigenstates are ¹

$$|\Phi_{\mathbf{k}, \eta}^{(b)}(\mathbf{r})\rangle = e^{i\mathbf{k} \cdot \mathbf{r}} |\xi_{\mathbf{k}, \eta}\rangle, \quad (2.8)$$

with the normalized two-component spinors $|\xi_{\mathbf{k}, \eta}\rangle$

$$|\xi_{\mathbf{k}, \eta}\rangle = \frac{1}{\sqrt{(\varepsilon_{\mathbf{k}, \eta}^{(b)} + m(k_z))^2 + v^2(k_x^2 + k_y^2)}} \\ \times \begin{pmatrix} \varepsilon_{\mathbf{k}, \eta}^{(b)} + m(k_z) \\ v(k_x + ik_y) \end{pmatrix}. \quad (2.9)$$

¹ In this section, for the sake of notational simplicity, we omit various 2π normalization factors of the plane wave states which are fully restored from Sec. III on. Our expressions for the coupling matrix elements \mathcal{G} describing the various scattering processes are not affected by this notational simplification.

The bulk states have velocity

$$\mathbf{v}_\eta^{(b)}(\mathbf{k}) = \partial_{\mathbf{k}} \varepsilon_{\mathbf{k},\eta}^{(b)} = \frac{v^2(k_x \hat{x} + k_y \hat{y})}{\varepsilon_{\mathbf{k},\eta}^{(b)}} + \frac{vk_z m(k_z) \hat{z}}{k_W \varepsilon_{\mathbf{k},\eta}^{(b)}}. \quad (2.10)$$

In this work, we consider a positive chemical potential μ much larger than temperature, so that the negative energies $\varepsilon_{\mathbf{k},-}^{(b)}$ can be disregarded; we will drop the index η henceforth. For energies $0 < \varepsilon < vk_W/2$, which is the range corresponding to well-separated Weyl nodes, the bulk density of states (DoS) is

$$n_b(\varepsilon) = \frac{k_W \varepsilon}{2\pi^2 v^2} \left(\sqrt{1 + \frac{2\varepsilon}{vk_W}} - \sqrt{1 - \frac{2\varepsilon}{vk_W}} \right). \quad (2.11)$$

With the help of the boundary condition (2.4), we may find expressions for the bulk eigenstates of H_0 near the surfaces of the slab at $x = \pm L/2$. Labeling the states at the boundary by the in-plane momentum \mathbf{k}_\parallel and a positive transverse momentum $k_x > 0$, we write the bulk states near the surface at $x = \pm L/2$ as the combination of an incident plane wave at transverse momentum $\pm k_x$ and a reflected wave at transverse momentum $\mp k_x$,

$$|\Phi_{k_x, \mathbf{k}_\parallel}^{(b)\pm}(\mathbf{r})\rangle = e^{\pm ik_x(x \mp L/2) + i\mathbf{k}_\parallel \cdot \mathbf{r}_\parallel} |\xi_{(\pm k_x, \mathbf{k}_\parallel)}\rangle - r_{k_x, \mathbf{k}_\parallel}^\pm e^{\mp ik_x(x \mp L/2) + i\mathbf{k}_\parallel \cdot \mathbf{r}_\parallel} |\xi_{(\mp k_x, \mathbf{k}_\parallel)}\rangle, \quad (2.12)$$

where

$$r_{k_x, \mathbf{k}_\parallel}^\pm = \frac{\langle \xi_{\pm}(\alpha) | \xi_{(\pm k_x, \mathbf{k}_\parallel)} \rangle}{\langle \xi_{\pm}(\alpha) | \xi_{(\mp k_x, \mathbf{k}_\parallel)} \rangle} \quad (2.13)$$

is the (unitary) reflection amplitude. For $k_x = 0$ (bulk modes propagating parallel to the surfaces), one has $r_{k_x, \mathbf{k}_\parallel}^\pm = 1$, while for $k_y = m(k_z) = 0$ (bulk modes propagating perpendicular to the interface), one finds $r_{k_x, \mathbf{k}_\parallel}^\pm = ie^{-i\alpha}$.

2. Fermi-arc surface states

In addition to the bulk solutions (2.12), which have real transverse momentum k_x , there are Fermi-arc surface states localized at $x = \pm L/2$ with imaginary $k_x = i\kappa_\pm(\mathbf{k}_\parallel)$ [87]. The corresponding two-component spinor eigenstates decay exponentially away from the respective surface with decay length $\kappa_\pm^{-1}(\mathbf{k}_\parallel)$,

$$|\Phi_{\mathbf{k}_\parallel}^{(s)\pm}(\mathbf{r})\rangle = \sqrt{2\kappa_\pm(\mathbf{k}_\parallel)} e^{\pm \kappa_\pm(\mathbf{k}_\parallel)(x \mp L/2) + i\mathbf{k}_\parallel \cdot \mathbf{r}_\parallel} |\xi_{\mp}(-\alpha)\rangle, \quad (2.14)$$

where we find

$$\kappa_\pm(\mathbf{k}_\parallel) = \mp k_y \sin \alpha - \frac{m(k_z)}{v} \cos \alpha. \quad (2.15)$$

The arc state (2.14) exists only for \mathbf{k}_\parallel for which $\kappa_\pm(\mathbf{k}_\parallel) > 0$, and the dispersion relation is given by

$$\varepsilon_{\mathbf{k}_\parallel}^{(s)\pm} = \pm vk_y \cos \alpha - m(k_z) \sin \alpha. \quad (2.16)$$

The velocity of the arc states near the surface at $x = \pm L/2$ is locally orthogonal to the constant-energy arc in the surface Brillouin zone,

$$\mathbf{v}_\parallel^{(s)\pm}(\mathbf{k}_\parallel) = \pm v \cos(\alpha) \hat{y} - \frac{k_z}{k_W} v \sin(\alpha) \hat{z}. \quad (2.17)$$

In later calculations, we will find it convenient to employ the variables (ε, k_z) instead of $\mathbf{k}_\parallel = (k_y, k_z)$ to parameterize the arc states at the surface at $x = \pm L/2$. Using Eq. (2.16), we see that constant-energy arc states form an open curve in the surface Brillouin zone. The termination points correspond to an inverse penetration depth $\kappa_\pm(\mathbf{k}_\parallel) \rightarrow 0$, so that the arc states spread over the entire sample and surface and bulk states merge [93]. The arc at constant energy $\varepsilon > 0$ extends in the interval

$$-\bar{k}_W(\varepsilon) \leq k_z \leq \bar{k}_W(\varepsilon), \quad \bar{k}_W(\varepsilon) = k_W \sqrt{1 - \frac{2\varepsilon}{vk_W}} \sin \alpha. \quad (2.18)$$

If the variables (ε, k_z) are used, the y -component of the momentum as a function of the energy and k_z is given by

$$k_y^\pm(\varepsilon, k_z) = \pm \frac{\varepsilon + m(k_z) \sin \alpha}{v \cos \alpha}. \quad (2.19)$$

and the inverse decay length becomes

$$\kappa_\pm(\varepsilon, k_z) = \frac{\bar{k}_W(\varepsilon)^2 - k_z^2}{2k_W \cos \alpha}. \quad (2.20)$$

When expressed in terms of the energy, κ_\pm is the same for both surfaces, so that we may omit the index \pm if we use the variable combination (ε, k_z) .

For $\alpha = 0$, one obtains a straight Fermi arc with $-k_W \leq k_z \leq k_W$ for all ε and $k_y^\pm = \pm \varepsilon/v$. Moreover, for $\varepsilon \rightarrow 0$, we observe that $\bar{k}_W(\varepsilon) = k_W$ for arbitrary α . Arc shapes in the surface Brillouin zone for a few characteristic values of (α, ε) are illustrated in Fig. 1(b). The k_z -resolved DoS associated with Fermi arc states is given by

$$n_{\text{FA}}(\varepsilon, k_z) = \int \frac{dk_y}{2\pi} \delta(\varepsilon - \varepsilon_{\mathbf{k}_\parallel}^{(s)\pm}) = \frac{1}{2\pi v \cos \alpha}, \quad (2.21)$$

for $-\bar{k}_W(\varepsilon) < k_z < \bar{k}_W(\varepsilon)$. The total DoS of the arc states is obtained by integrating Eq. (2.21) over k_z ,

$$n_{\text{FA}}(\varepsilon) = \frac{\bar{k}_W(\varepsilon)}{2\pi^2 v \cos \alpha}. \quad (2.22)$$

Equation (2.22) predicts a very large DoS for widely open Fermi arc curves with α approaching $\pi/2$, which arises because the total arc length diverges in this somewhat artificial limit.

While the penetration depth diverges when approaching the arc ends for $k_z \rightarrow \pm \bar{k}_W(\varepsilon)$, the minimal penetration depth occurs at the arc center. For $k_z = 0$, we find $\kappa^{-1} \approx (2 \cos \alpha)/k_W$ at small energies, see Eq. (2.20). Throughout, we assume that $k_W L \gg 1$, so that Fermi arc

states on opposite surfaces have exponentially small overlap away from the arc termination points. Large WSM crystals of dimensions up to 1.5 mm have been reported in the literature [43], corresponding to $k_W L \sim 10^6$ for typical values of k_W . This justifies the neglect of the overlap of the arc states of opposing surfaces.

B. Phonon model

In this work, we study how low-energy quasiparticles in WSMs, arc states as well as bulk states, are scattered by acoustic phonons in the slab geometry of Fig. 1(a). Within the isotropic elastic continuum description, the properties of acoustic phonons are determined by only two elastic constants, the longitudinal and transverse sound velocities c_l and c_t , where $c_t < c_l$ [88]. The sound velocities c_l and c_t are typically much smaller than the Fermi velocity v of the electrons. For example, for TaAs, one has $c_l \simeq 2 \times 10^3$ m/s and a Fermi velocity $v \simeq 1.16 \times 10^5$ m/s [96], so that $c_{l,t}/v \sim 10^{-2}$. We note that the optical phonon gap in WSMs is typically of order 10 meV. For instance, density functional calculations for the magnetic WSM material ZrCo₂Sn find an optical phonon gap ~ 15 meV [97]. Our theory neglects optical phonons and holds for energies well below this scale.

Quite generally, we may distinguish three types of acoustic phonons in the slab geometry: longitudinal bulk phonon modes of wavevector $\mathbf{q} = (q_x, \mathbf{q}_\parallel)$, for which the displacement field $\mathbf{u}_\mathbf{q}$ is collinear with \mathbf{q} ; transverse bulk phonon modes, for which $\mathbf{u}_\mathbf{q}$ is perpendicular to \mathbf{q} ; and Rayleigh modes, which are exponentially localized at one of the two surfaces at $x = \pm L/2$. For each three-dimensional wavevector \mathbf{q} , there are one longitudinal and two transverse bulk modes with frequencies $\Omega_\mathbf{q}^{(l)} = c_l q$ and $\Omega_\mathbf{q}^{(t)} = c_t q$, respectively; for each in-plane wavevector \mathbf{q}_\parallel , there is additionally one Rayleigh mode at each interface.

While the full phonon spectrum for an isotropic elastic continuum in the slab geometry is known [88, 90, 98], for a theory of phonon-mediated scattering between bulk electrons, between arc states, and between arc and bulk states, it is sufficient to know the phonon modes in the bulk and in the vicinity of the surfaces at $x = \pm L/2$, respectively. For this purpose, it suffices to consider an infinite or semi-infinite geometry, which considerably simplifies calculations. Note that the same approach was taken in Sec. II A for the electronic wavefunctions.

The equation of motion for the displacement field $\mathbf{u}(\mathbf{r}, t) = \mathbf{u}(\mathbf{r})e^{-i\Omega t}$ is

$$-\Omega^2 \mathbf{u} = c_t^2 \nabla^2 \mathbf{u} + (c_l^2 - c_t^2) \nabla (\nabla \cdot \mathbf{u}). \quad (2.23)$$

Since the transverse phonon modes have no deformation potential, in the interior of the slab only the longitudinal acoustic mode couples to the electrons. For a longitudinal mode with wavevector \mathbf{q} , the displacement is in the

direction

$$\hat{u}^{(l)}(\mathbf{q}) = (q_x \hat{x} + \mathbf{q}_\parallel)/q. \quad (2.24)$$

The corresponding displacement field is

$$\mathbf{u}(\mathbf{r}) = \int d\mathbf{q} \frac{e^{i\mathbf{q} \cdot \mathbf{r}}}{\sqrt{2\rho_M \Omega_\mathbf{q}^{(l)}}} \left[a_\mathbf{q}^{(l)} \hat{u}^{(l)}(\mathbf{q}) + a_{-\mathbf{q}}^{(l)\dagger} \hat{u}^{(l)}(-\mathbf{q}) \right], \quad (2.25)$$

where ρ_M is the volume mass density and $a_\mathbf{q}^{(l)}$ is the annihilation operator for the longitudinal phonon mode.

At the surfaces with $x = \pm L/2$, we apply stress-free boundary conditions [88],

$$\begin{aligned} (c_l^2 - 2c_t^2) \nabla \cdot \mathbf{u} &= -2c_t^2 \partial_x u_x, \\ 0 &= \partial_x u_y + \partial_y u_x, \\ 0 &= \partial_x u_z + \partial_z u_x. \end{aligned} \quad (2.26)$$

The boundary conditions are compatible with the inversion symmetry I and the magnetic twofold rotation symmetry $C_{2x}T$. To find the displacement fields in the vicinity of the surfaces at $x = \pm L/2$, it is necessary to consider the transverse phonon modes, too. The reason is that the boundary condition at $x = \pm L/2$ couples longitudinal and transverse modes. The transverse modes can be separated into a mode for which the displacement \mathbf{u} is in the plane spanned by \hat{x} and $\hat{q}_\parallel = \mathbf{q}_\parallel/q_\parallel$, and a mode for which \mathbf{u} is perpendicular to both \hat{x} and \hat{q}_\parallel . The boundary condition at $x = \pm L/2$ only mixes the first of these two transverse modes with the longitudinal mode. The displacement of this transverse mode is in the direction $(q_\parallel \hat{x} - q_x \hat{q}_\parallel)/q$ and we choose

$$\hat{u}^{(t)}(\mathbf{q}) = i(q_\parallel \hat{x} - q_x \hat{q}_\parallel)/q \quad (2.27)$$

so that we have

$$\hat{u}^{(\lambda)}(-\mathbf{q})^* = -\hat{u}^{(\lambda)}(\mathbf{q}), \quad \lambda = l, t. \quad (2.28)$$

The second transverse phonon mode is a horizontal shear wave, which is not mixed with the longitudinal mode upon reflection at the surface. This mode has no associated deformation potential and, hence, need not be discussed further.

Upon reflection from the interface, the in-plane wavevector \mathbf{q}_\parallel and the frequency Ω are conserved, but the transverse wavevector component q_x is not. Specifically, a transverse mode with transverse wavevector component $\pm q_x$ (with $q_x > 0$) incident on the surface at $x = \pm L/2$ is reflected as a superposition of a transverse mode with $\mp q_x$ and a longitudinal mode with transverse wavevector component

$$q_x^{(l,t)} \equiv \frac{1}{c_l} \sqrt{q^2 c_t^2 - q_\parallel^2 c_l^2}. \quad (2.29)$$

In the same way, a longitudinal mode with transverse wavevector component $\pm q_x$ incident on the surface at $x = \pm L/2$ is reflected as a superposition of a longitudinal

mode with $\mp q_x$ and a transverse mode with transverse wavevector component

$$q_x^{(t,l)} \equiv \frac{1}{c_t} \sqrt{q^2 c_l^2 - q_{\parallel}^2 c_t^2}. \quad (2.30)$$

The normalized displacement field $\mathbf{w}_{q_x, \mathbf{q}_{\parallel}}^{(\lambda)\pm, \text{in}}$ of a mode incident on the surface at $x = \pm L/2$ with a longitudinal ($\lambda = l$) or transverse ($\lambda = t$) polarization contains contributions from the incident and the reflected waves,

$$\mathbf{w}_{q_x, \mathbf{q}_{\parallel}}^{(\lambda)\pm, \text{in}}(x) = e^{\pm i q_x (x \mp L/2)} \hat{u}^{(\lambda)}(\pm q_x, \mathbf{q}_{\parallel}) + \sum_{\lambda'} s_{q_x, \mathbf{q}_{\parallel}}^{(\lambda', \lambda) \pm} e^{\mp i q_x^{(\lambda', \lambda)} (x \mp L/2)} \hat{u}^{(\lambda')}(\mp q_x^{(\lambda', \lambda)}, \mathbf{q}_{\parallel}), \quad (2.31)$$

where $q_x^{(\lambda, \lambda)} = q_x$. Explicit expressions for the reflection amplitudes s^{\pm} are given in App. A. In the same way, one finds that the normalized displacement field of a phonon reflected from the surface at $x = \pm L/2$ in mode λ is

$$\mathbf{w}_{q_x, \mathbf{q}_{\parallel}}^{(\lambda)\pm, \text{out}}(x) = e^{\mp i q_x (x \mp L/2)} \hat{u}^{(\lambda)}(\mp q_x, \mathbf{q}_{\parallel}) + \sum_{\lambda'} s_{q_x, \mathbf{q}_{\parallel}}^{(\lambda', \lambda) \pm *} e^{\pm i q_x^{(\lambda', \lambda)} (x \mp L/2)} \hat{u}^{(\lambda')}(\pm q_x^{(\lambda', \lambda)}, \mathbf{q}_{\parallel}). \quad (2.32)$$

Since $c_t < c_l$, the transverse wavenumber $q_x^{(l,t)}$ of the longitudinal mode may be imaginary. If that is the case, the longitudinal phonon mode decays exponentially away from the surface at $x = \pm L/2$. Equation (2.31) also holds in this case, provided the square root with positive imaginary part is chosen in Eq. (2.29).

Equation (2.23) also allows for solutions that are exponentially localized at the surfaces at $x = \pm L/2$. These are called Rayleigh modes and their frequency is [90, 99, 100]

$$\Omega_{\mathbf{q}_{\parallel}}^{(R)} = c_R q_{\parallel}, \quad (2.33)$$

where $c_R < c_t$. The precise value of the Rayleigh-mode velocity c_R depends on the ratio c_l/c_t [100]. The Rayleigh mode may be considered as a superposition of longitudi-

nal and transverse phonon modes with imaginary q_x ,

$$q_x^{(\lambda, R)} = i \frac{q_{\parallel}}{c_{\lambda}} \sqrt{c_{\lambda}^2 - c_R^2}, \quad \lambda = l, t. \quad (2.34)$$

The normalized displacement field for the Rayleigh mode at the surface at $x = \pm L/2$ then reads

$$\begin{aligned} \mathbf{w}_{\mathbf{q}_{\parallel}}^{(R)\pm}(x) &= \sum_{\lambda'} s_{\mathbf{q}_{\parallel}}^{(\lambda', R) \pm} e^{\pm i q_x^{(\lambda', R)} (x \mp L/2)} \\ &\times \hat{u}^{(\lambda')}(\mp q_x^{(\lambda', R)}, \mathbf{q}_{\parallel}), \end{aligned} \quad (2.35)$$

where the coefficients $s_{\mathbf{q}_{\parallel}}^{(\lambda', R) \pm}$ are determined by the boundary conditions. The normalization of the displacement field for the Rayleigh modes is chosen such that $\int dx |\mathbf{w}_{\mathbf{q}_{\parallel}}^{(R)\pm}(x)|^2 = 1$. We again refer to App. A for detailed expressions for the coefficients.

Combining contributions from bulk and surface modes, we may write the displacement field in the vicinity of the interface at $x = \pm L/2$ as

$$\begin{aligned} \mathbf{u}(\mathbf{r}) &= \sum_{\lambda=l,t} \int_0^{\infty} dq_x \int d\mathbf{q}_{\parallel} \frac{e^{i \mathbf{q}_{\parallel} \cdot \mathbf{r}_{\parallel}}}{\sqrt{2 \rho_M \Omega_{\mathbf{q}}^{(\lambda)}}} \left[\mathbf{w}_{q_x, \mathbf{q}_{\parallel}}^{(\lambda)\pm, \text{in}}(x) a_{q_x, \mathbf{q}_{\parallel}}^{(\lambda)\pm, \text{in}} + \mathbf{w}_{q_x, -\mathbf{q}_{\parallel}}^{(\lambda)\pm, \text{out}*}(x) a_{q_x, -\mathbf{q}_{\parallel}}^{(\lambda)\pm, \text{out}\dagger} \right] \\ &+ \int d\mathbf{q}_{\parallel} \frac{e^{i \mathbf{q}_{\parallel} \cdot \mathbf{r}_{\parallel}}}{\sqrt{2 \rho_M \Omega_{\mathbf{q}_{\parallel}}^{(R)}}} \left[\mathbf{w}_{\mathbf{q}_{\parallel}}^{(R)\pm}(x) a_{\mathbf{q}_{\parallel}}^{(R)\pm} + \mathbf{w}_{-\mathbf{q}_{\parallel}}^{(R)\pm*}(x) a_{-\mathbf{q}_{\parallel}}^{(R)\pm\dagger} \right], \end{aligned} \quad (2.36)$$

where $a_{q_x, \mathbf{q}_{\parallel}}^{(\lambda)\pm, \text{in}}$ and $a_{q_x, \mathbf{q}_{\parallel}}^{(\lambda)\pm, \text{out}}$ are the annihilation operators for a longitudinal ($\lambda = l$) or transverse ($\lambda = t$) bulk phonon of in-plane wavevector \mathbf{q}_{\parallel} and transverse wavevector component $\pm q_x$ incident on or reflected from the interface at $x = \pm L/2$, respectively, and $a_{\mathbf{q}_{\parallel}}^{(R)\pm}$ is the annihilation operator for a Rayleigh surface phonon of in-plane wavevector \mathbf{q}_{\parallel} at the interface at $x = \pm L/2$.

The phonon model described here captures the essen-

tial physics of phonon-induced scattering in WSMs while allowing for analytical progress. Since WSMs are typically found in anisotropic materials [43], where also so-called chiral phonon modes are possible [101] (for experiments on WSMs with broken inversion symmetry, see Ref. [102]), this model may be too simple to allow for a detailed quantitative comparison with experimental data. However, many low- T transport phenomena are directly linked to scattering properties of topological

arc states which are largely independent of the detailed phonon model.

C. Electron-phonon interaction

Next we address the coupling between electrons and phonons, where we focus on the electron-phonon interaction Hamiltonian H_{ep} resulting from the deformation potential. Other coupling mechanisms or more exotic vibrational modes, such as chiral phonons [101, 103], may also emerge in low-energy WSM theories. For example, the coupling to unconventional pseudoscalar phonons can generate a deformation potential that is different for Weyl nodes of opposite chiralities [70, 71]. Furthermore, elastic gauge field interactions (“pseudo-magnetic fields”) have been addressed in Refs. [71, 104–108], and piezoelectric interactions can be important in WSMs with broken inversion symmetry [109]. With minor modifications, such types of couplings can be included in our theory, see also Ref. [98]. For definiteness, however, we focus on the deformation potential which often gives the dominant electron-phonon coupling in WSM materials [69, 71, 110].

We here assume that the electron-phonon interaction is diagonal in spin-orbital space and given by [89, 98]

$$H_{\text{ep}} = g_0 \nabla \cdot \mathbf{u}(\mathbf{r}), \quad (2.37)$$

with a deformation potential coupling g_0 (of dimension energy). The displacement field $\mathbf{u}(\mathbf{r})$ is expressed in terms of phonon creation and annihilation operators as in Eq. (2.36). Using Thomas-Fermi theory for a simple esti-

mate [69, 111], one obtains $g_0 \sim n/n_b(\mu)$, where n is the electron density and $n_b(\varepsilon)$ the bulk DoS, see Eq. (2.11). We therefore expect large values of g_0 for $0 < \mu \ll vk_W$. However, since g_0 is affected by screening processes, it is difficult to reliably estimate its value for realistic materials. Strong electron-phonon couplings have recently been reported for the type-II WSM material WP_2 [78].

For phonon-mediated scattering of electrons in the interior of the slab, there is a contribution from longitudinal phonons only. Upon substitution of Eqs. (2.8) and (2.25) into Eq. (2.37), we find that the matrix element for scattering between bulk states $|\Phi_{\mathbf{k}}^{(b)}\rangle$ is of the form [26]

$$\langle \Phi_{\mathbf{k}'}^{(b)} | H_{\text{ep}} | \Phi_{\mathbf{k}}^{(b)} \rangle = \mathcal{G}_{\mathbf{k}', \mathbf{k}}^{(bbl)} \left(a_{\mathbf{q}}^{(l)} - a_{-\mathbf{q}}^{(l)\dagger} \right) \quad (2.38)$$

with $\mathbf{q} = \mathbf{k}' - \mathbf{k}$. The bulk-bulk amplitudes $\mathcal{G}_{\mathbf{k}, \mathbf{k}'}$ are

$$\mathcal{G}_{\mathbf{k}', \mathbf{k}}^{(bbl)} = i \frac{g_0 \sqrt{\Omega_{\mathbf{q}}^{(l)}}}{c_l \sqrt{2\rho_M}} \langle \xi_{\mathbf{k}'} | \xi_{\mathbf{k}} \rangle. \quad (2.39)$$

We note in passing that the factor $\langle \xi_{\mathbf{k}'} | \xi_{\mathbf{k}} \rangle$ in Eq. (2.39) is characteristic for Weyl fermions and causes a suppression of intra-node backscattering. Since this factor is absent for conventional fermions, the bulk-bulk decay rate is reduced by a factor 1/2 in the Weyl case, see Eq. (3.27) below.

Taking the phonon modes to be in thermal equilibrium at temperature T , according to Fermi’s Golden Rule, the corresponding bulk-bulk transition rate is

$$W_{\mathbf{k}', \mathbf{k}}^{(bb)} = 2\pi |\mathcal{G}_{\mathbf{k}', \mathbf{k}}^{(bbl)}|^2 \left\{ n_B(\Omega_{\mathbf{q}}^{(l)}) \delta(\varepsilon_{\mathbf{k}'}^{(b)} - \varepsilon_{\mathbf{k}}^{(b)} - \Omega_{\mathbf{q}}^{(l)}) + [n_B(\Omega_{\mathbf{q}}^{(l)}) + 1] \delta(\varepsilon_{\mathbf{k}'}^{(b)} - \varepsilon_{\mathbf{k}}^{(b)} + \Omega_{\mathbf{q}}^{(l)}) \right\}, \quad (2.40)$$

where $n_B(\Omega)$ is the Planck function (Bose-Einstein function at zero chemical potential).

To obtain the matrix elements for scattering between arc states, or between arc and bulk states, at the surface at $x = \pm L/2$, we substitute Eqs. (2.12) and (2.14) for the electronic states and Eqs. (2.36) for the displacement field. This gives arc-bulk interaction matrix elements of the form

$$\langle \Phi_{\mathbf{k}', \mathbf{k}_{\parallel}}^{(b)\pm} | H_{\text{ep}} | \Phi_{\mathbf{k}_{\parallel}}^{(s)\pm} \rangle = \sum_{\lambda=l,t} \int_0^\infty dq_x \mathcal{G}_{\mathbf{k}', \mathbf{k}_{\parallel}, q_x}^{(bs\lambda)\pm} \left(a_{q_x, \mathbf{q}_{\parallel}}^{(\lambda)\pm, \text{in}} - a_{q_x, -\mathbf{q}_{\parallel}}^{(\lambda)\pm, \text{out}\dagger} \right) + \mathcal{G}_{\mathbf{k}', \mathbf{k}_{\parallel}}^{(bsR)\pm} \left(a_{\mathbf{q}_{\parallel}}^{(R)\pm} - a_{-\mathbf{q}_{\parallel}}^{(R)\pm\dagger} \right) \quad (2.41)$$

with $\mathbf{q}_{\parallel} = \mathbf{k}'_{\parallel} - \mathbf{k}_{\parallel}$. Because H_{ep} is local, there is no direct phonon-induced scattering between arc states at different surfaces. Of course, electrons may transition between different surfaces via intermediate bulk states. Such processes are accounted for in the Boltzmann theory that will be developed in Sec. III. Detailed expressions for the arc-arc amplitudes $\mathcal{G}^{(ss)\pm}$ and the arc-bulk amplitudes $\mathcal{G}^{(sb)\pm}$ and $\mathcal{G}^{(bs)\pm}$ are given in App. B, where we also specify the matrix elements of H_{ep} for bulk-arc and arc-arc scattering.

The arc-arc, arc-bulk, and bulk-arc transition rates have contributions from scattering mediated by longitudinal bulk, transverse bulk, and Rayleigh phonons. In particular, the arc-bulk transition rate has the form

$$W_{\mathbf{k}', \mathbf{k}_{\parallel}}^{(bs)\pm} = 2\pi \sum_{\lambda=l,t} \int_0^\infty \frac{dq_x}{2\pi} |\mathcal{G}_{\mathbf{k}', \mathbf{k}_{\parallel}, q_x}^{(bs\lambda)\pm}|^2 \left\{ n_B(\Omega_{\mathbf{q}}^{(\lambda)}) \delta(\varepsilon_{\mathbf{k}'}^{(b)} - \varepsilon_{\mathbf{k}_{\parallel}}^{(s)\pm} - \Omega_{\mathbf{q}}^{(\lambda)}) + [n_B(\Omega_{\mathbf{q}}^{(\lambda)}) + 1] \delta(\varepsilon_{\mathbf{k}'}^{(b)} - \varepsilon_{\mathbf{k}_{\parallel}}^{(s)\pm} + \Omega_{\mathbf{q}}^{(\lambda)}) \right\} \\ + 2\pi |\mathcal{G}_{\mathbf{k}', \mathbf{k}_{\parallel}}^{(bsR)\pm}|^2 \left\{ n_B(\Omega_{\mathbf{q}_{\parallel}}^{(R)}) \delta(\varepsilon_{\mathbf{k}'}^{(b)} - \varepsilon_{\mathbf{k}_{\parallel}}^{(s)\pm} - \Omega_{\mathbf{q}_{\parallel}}^{(R)}) + [n_B(\Omega_{\mathbf{q}_{\parallel}}^{(R)}) + 1] \delta(\varepsilon_{\mathbf{k}'}^{(b)} - \varepsilon_{\mathbf{k}_{\parallel}}^{(s)\pm} + \Omega_{\mathbf{q}_{\parallel}}^{(R)}) \right\}, \quad (2.42)$$

where $\mathbf{q}_{\parallel} = \mathbf{k}'_{\parallel} - \mathbf{k}_{\parallel}$ and $\mathbf{q} = (q_x, \mathbf{q}_{\parallel})$. Expressions for the

bulk-arc and arc-arc transition rates are given in App. B.

D. Characteristic temperatures

For conventional electron-phonon coupled systems, the crossover temperature separating the low- and high- T regimes is the Bloch-Grüneisen temperature $T_{\text{BG}} = 2c_{\text{ph}}k_F$, where c_{ph} is the sound velocity and k_F the Fermi momentum [112]. Only phonons with momentum $q \sim 2k_F$ can efficiently backscatter electrons. The frequency of such phonons is $\sim 2c_{\text{ph}}k_F$. Clearly, for $T \ll T_{\text{BG}}$, such processes are rare events, while they proliferate for $T \gg T_{\text{BG}}$.

For the WSM model considered in this paper, it is useful to introduce an “effective Bloch-Grüneisen” crossover temperature as

$$k_{\text{B}}T_{\text{BG}} = c_l k_{\text{W}}. \quad (2.43)$$

The rationale behind Eq. (2.43) is that momentum exchange for arc-arc scattering and for scattering between the Weyl cones is naturally limited by $q \lesssim k_{\text{W}}$, since $2k_{\text{W}}$ is the distance between the Weyl points and the “length” of the Fermi arcs in reciprocal space. For $T \ll T_{\text{BG}}$, phonons with $q \ll k_{\text{W}}$ dominate the phonon-induced scattering. For arc states, scattering is then local in reciprocal space. For bulk states, the two Weyl points are effectively decoupled if $T \ll T_{\text{BG}}$.

In practice, T_{BG} can weakly depend on other parameters, e.g., the angle α , the chemical potential μ or the relevant phonon mode. We here disregard such details and use the longitudinal sound velocity c_l to define the effective Bloch-Grüneisen temperature. (Note that the various phonon mode velocities differ by factors of order one, which is not relevant for the definition of a crossover scale.) To give an estimate, for the WSM material TaAs, the closest pair of Weyl nodes is separated by $k_{\text{W}} \approx 0.1\pi/a_0$, with the lattice constant $a_0 \approx 3.4 \times 10^{-10}$ m [43]. Using $c_l \approx 2 \times 10^3$ m/s [96, 113], we obtain $T_{\text{BG}} \approx 13$ K.

For bulk quasiparticles, there is a second characteristic temperature for *intra-node* scattering processes, which is the conventional Bloch-Grüneisen temperature corresponding to the radius μ/v of the Fermi surface at each Weyl node,

$$k_{\text{B}}T_{\text{BG}}^{(b)} = 2c_l\mu/v. \quad (2.44)$$

We observe that for $0 < \mu \ll vk_{\text{W}}$, an intermediate temperature regime opens up,

$$T_{\text{BG}}^{(b)} \ll T \ll T_{\text{BG}}, \quad (2.45)$$

where the phonon-induced inter-node backscattering of bulk quasiparticles is frozen out but backscattering processes within a given Weyl node can proliferate at the same time.

III. BOLTZMANN THEORY

We now describe the Boltzmann approach [111] for the calculation of phonon-induced electronic transport

observables in a clean WSM slab, using the model discussed in Sec. II. The applicability of the Boltzmann equation requires that the slab width $L \gg v/\mu$ is much larger than the electron wavelength and that $L \gg c_l/T$ is much larger than the thermal phonon wavelength. We consider a chemical potential $T \ll \mu \ll k_{\text{W}}v$, so that the two Fermi surfaces at the two Weyl nodes are well separated in reciprocal space. This condition automatically ensures that the slab width is much larger than the typical transverse width of the arc states.

We consider the linear response of the system to a homogeneous electric field $\mathbf{E}_{\parallel} = E_y \hat{y} + E_z \hat{z}$ applied parallel to the surface, see Fig. 1(a). Along the transverse direction, the current must vanish ($J_x = 0$) such that the induced transverse gradient of the electrochemical potential will be implicitly determined by $E_{y,z}$. The relation between the in-plane electrical field \mathbf{E}_{\parallel} and the in-plane current density \mathbf{J}_{\parallel} defines the conductivity tensor $\mathbf{J}_{\parallel} = \hat{\sigma} \mathbf{E}_{\parallel}$. The resistivity tensor is then given by $\hat{\rho} = \hat{\sigma}^{-1}$.

In Sec. III A, we discuss the Boltzmann equations for a WSM slab in a uniform in-plane electric field, using the transition rates for phonon-induced scattering from Sec. II C. Since we study only the linear transport regime in this work, it is sufficient to linearize the distribution functions and the collision integrals with respect to the applied electric field, see Sec. III B. In addition, the smallness of the ratio between sound and Fermi velocities allows us to employ a quasi-elastic approximation such that the linearized Boltzmann equations can be solved for each electron energy ε separately. Conditions for the validity of the Boltzmann approach and the various approximations used are discussed in Sec. III C.

A. Boltzmann equation

The Boltzmann equation describes the dynamics and the spatial variations of the distribution functions $f_{\mathbf{k}}^{(b)}(\mathbf{r}, t)$ and $f_{\mathbf{k}_{\parallel}}^{(s)\pm}(\mathbf{r}_{\parallel}, t)$ of bulk electrons and arc states. For the case of a time-independent homogeneous in-plane electric field \mathbf{E}_{\parallel} , the distribution functions are independent of \mathbf{r}_{\parallel} and t . Moreover, we assume that the typical time for bulk-arc scattering is large in comparison to the transit time across the width of the slab, so that the bulk distribution function is also independent of the transverse coordinate x . (The precise conditions are discussed in Sec. III C.) With these simplifications, the Boltzmann equation takes the form

$$e\mathbf{E}_{\parallel} \cdot \partial_{\mathbf{k}} f_{\mathbf{k}}^{(b)} = \mathcal{I}_{\mathbf{k}}^{(bb)} + \frac{1}{L} \sum_{\pm} \mathcal{I}_{\mathbf{k}}^{(sb)\pm} \quad (3.1)$$

$$e\mathbf{E}_{\parallel} \cdot \partial_{\mathbf{k}_{\parallel}} f_{\mathbf{k}_{\parallel}}^{(s)\pm} = \mathcal{I}_{\mathbf{k}_{\parallel}}^{(ss)\pm} + \mathcal{I}_{\mathbf{k}_{\parallel}}^{(bs)\pm}, \quad (3.2)$$

where $\mathcal{I}^{(bb)}$, $\mathcal{I}^{(sb)\pm}$, $\mathcal{I}^{(bs)\pm}$, and $\mathcal{I}^{(ss)\pm}$ are the collision integrals for bulk-bulk, bulk-arc, arc-bulk, and arc-arc

scattering, respectively². The factor $1/L$ in Eq. (3.1) arises from a proper consideration of the normalization of bulk and surface electron states. Specular reflection at the surfaces of the slab at $x = \pm L/2$ implies the conditions

$$f_{(k_x, \mathbf{k}_{\parallel})}^{(b)} = f_{(-k_x, \mathbf{k}_{\parallel})}^{(b)}, \quad (3.3)$$

consistent with the form (2.12) of the bulk states at the sample surfaces. We will use Eq. (3.3) to restrict consid-

eration of the bulk distribution function $f_{\mathbf{k}}^{(b)}$ to positive values of k_x .

The collision integrals are then expressed in terms of the transition rates discussed in Sec. II C. For the bulk-bulk and arc-bulk collision integrals, we have

$$\begin{aligned} \mathcal{I}_{\mathbf{k}}^{(bb)} &= \int_{-\infty}^{\infty} \frac{dk'_x}{2\pi} \int \frac{d\mathbf{k}'_{\parallel}}{(2\pi)^2} \left\{ W_{\mathbf{k}, \mathbf{k}'}^{(bb)} f_{\mathbf{k}'}^{(b)} (1 - f_{\mathbf{k}}^{(b)}) - W_{\mathbf{k}', \mathbf{k}}^{(bb)} f_{\mathbf{k}}^{(b)} (1 - f_{\mathbf{k}'}^{(b)}) \right\}, \\ \mathcal{I}_{\mathbf{k}_{\parallel}}^{(bs)\pm} &= \int_0^{\infty} \frac{dk'_x}{2\pi} \int \frac{d\mathbf{k}'_{\parallel}}{(2\pi)^2} \left\{ W_{\mathbf{k}_{\parallel}, \mathbf{k}'}^{(bs)\pm} f_{\mathbf{k}'}^{(b)} (1 - f_{\mathbf{k}_{\parallel}}^{(s)\pm}) - W_{\mathbf{k}', \mathbf{k}_{\parallel}}^{(bs)\pm} f_{\mathbf{k}_{\parallel}}^{(s)\pm} (1 - f_{\mathbf{k}'}^{(b)}) \right\}. \end{aligned} \quad (3.4)$$

The transition rates $W^{(bb)}$ and $W^{(bs)}$ are given in Eqs. (2.40) and (2.42), respectively. The transition rate $W^{(sb)}$ is given in Eq. (B10), and the collision integrals for bulk-arc and arc-arc scattering can be found in App. C. Our expressions for the transition rates ensure that these collision integrals vanish identically in thermal equilibrium.

Next we observe that the in-plane current density

$$\mathbf{J}_{\parallel} = \mathbf{J}_{\parallel}^{(b)} + \sum_{\pm} \mathbf{J}_{\parallel}^{(s)\pm} \quad (3.5)$$

has contributions from the bulk and from the current carried by the arc states,

$$\mathbf{J}_{\parallel}^{(b)} = eL \int \frac{d\mathbf{k}}{(2\pi)^3} \mathbf{v}_{\parallel}^{(b)}(\mathbf{k}) f_{\mathbf{k}}^{(b)}, \quad (3.6)$$

$$\mathbf{J}_{\parallel}^{(s)\pm} = e \int \frac{d\mathbf{k}_{\parallel}}{(2\pi)^2} \mathbf{v}_{\parallel}^{(s)\pm}(\mathbf{k}_{\parallel}) f_{\mathbf{k}_{\parallel}}^{(s)\pm}. \quad (3.7)$$

Here $\mathbf{v}_{\parallel}^{(b)}(\mathbf{k})$ is the in-plane velocity of bulk states, see Eq. (2.10), and $\mathbf{v}_{\parallel}^{(s)\pm}(\mathbf{k}_{\parallel})$ is the velocity of the arc states at the surface at $x = \pm L/2$, see Eq. (2.17). The factor L in Eq. (3.6) arises because we consider two-dimensional current densities, so the bulk current density is actually integrated over x , which produces the factor L . The transverse response to the applied field is characterized by the difference eV_{\perp} of the chemical potentials for the surface states at the surfaces at $x = L/2$ and $x = -L/2$,

$$eV_{\perp} = \int \frac{d\mathbf{k}_{\parallel}}{(2\pi)^2} \frac{f_{\mathbf{k}_{\parallel}}^{(s)+} - f_{-\mathbf{k}_{\parallel}}^{(s)-}}{n_{\text{FA}}(\varepsilon_{\mathbf{k}_{\parallel}}^{(s)+})}, \quad (3.8)$$

where $n_{\text{FA}}(\varepsilon)$ is the DoS of arc states in Eq. (2.22).

B. Linear response and quasi-elastic approximation

To linear order in the applied electric field, we may expand the arc-state distribution function as

$$f_{\mathbf{k}_{\parallel}}^{(s)\pm} = n_{\text{F}}(\varepsilon_{\mathbf{k}_{\parallel}}^{(s)\pm}) + \varphi_{\mathbf{k}_{\parallel}}^{(s)\pm} \left(-\frac{dn_{\text{F}}(\varepsilon_{\mathbf{k}_{\parallel}}^{(s)\pm})}{d\varepsilon_{\mathbf{k}_{\parallel}}^{(s)\pm}} \right), \quad (3.9)$$

where $n_{\text{F}}(\varepsilon) = 1/(e^{(\varepsilon-\mu)/T} + 1)$ is the Fermi-Dirac distribution function. Similarly, the linearized bulk distribution function $f_{\mathbf{k}}^{(b)}$ is encoded by $\varphi_{\mathbf{k}}^{(b)}$. With this Ansatz, the collision integrals are expanded to linear order in $\varphi_{\mathbf{k}}^{(b)}$ and $\varphi_{\mathbf{k}_{\parallel}}^{(s)\pm}$, whereas the distribution functions on the left-hand side of Eqs. (3.1) and (3.2) can be replaced by the equilibrium distribution functions.

After linearization, the Boltzmann equation becomes

$$-e\mathbf{E}_{\parallel} \cdot \mathbf{v}_{\parallel}^{(b)}(\mathbf{k}) = \mathcal{J}_{\mathbf{k}}^{(bb)} + \frac{1}{L} \sum_{\pm} \mathcal{J}_{\mathbf{k}}^{(sb)\pm}, \quad (3.10)$$

$$-e\mathbf{E}_{\parallel} \cdot \mathbf{v}_{\parallel}^{(s)\pm}(\mathbf{k}_{\parallel}) = \mathcal{J}_{\mathbf{k}_{\parallel}}^{(bs)\pm} + \mathcal{J}_{\mathbf{k}_{\parallel}}^{(ss)\pm}, \quad (3.11)$$

where the linearized collision integrals for bulk-bulk and arc-bulk scattering are given by

$$\mathcal{J}_{\mathbf{k}}^{(bb)} = \int_{-\infty}^{\infty} \frac{dk'_x}{2\pi} \int \frac{d\mathbf{k}'_{\parallel}}{(2\pi)^2} \mathcal{W}_{\mathbf{k}', \mathbf{k}}^{(bb)} (\varphi_{\mathbf{k}'}^{(b)} - \varphi_{\mathbf{k}}^{(b)}), \quad (3.12)$$

$$\mathcal{J}_{\mathbf{k}_{\parallel}}^{(bs)\pm} = \int_0^{\infty} \frac{dk'_x}{2\pi} \int \frac{d\mathbf{k}'_{\parallel}}{(2\pi)^2} \mathcal{W}_{\mathbf{k}', \mathbf{k}_{\parallel}}^{(bs)\pm} (\varphi_{\mathbf{k}'}^{(b)} - \varphi_{\mathbf{k}_{\parallel}}^{(s)\pm}).$$

The bulk-bulk kernel $\mathcal{W}_{\mathbf{k}', \mathbf{k}}^{(bb)}$ reads

sponse and can safely be ignored here.

² In addition, there is a Berry curvature component along the x -direction. However, this term does not generate a net Hall re-

$$\begin{aligned} \mathcal{W}_{\mathbf{k}',\mathbf{k}}^{(bb)} = 2\pi |\mathcal{G}_{\mathbf{k}',\mathbf{k}}^{(bb)}|^2 & \left\{ [n_B(\Omega_{\mathbf{q}}^{(l)}) + n_F(\varepsilon_{\mathbf{k}}^{(b)} + \Omega_{\mathbf{q}}^{(l)})] \delta(\varepsilon_{\mathbf{k}'}^{(b)} - \varepsilon_{\mathbf{k}}^{(b)} - \Omega_{\mathbf{q}}^{(l)}) \right. \\ & \left. + [n_B(\Omega_{\mathbf{q}}^{(l)}) + 1 - n_F(\varepsilon_{\mathbf{k}}^{(b)} - \Omega_{\mathbf{q}}^{(l)})] \delta(\varepsilon_{\mathbf{k}'}^{(b)} - \varepsilon_{\mathbf{k}}^{(b)} + \Omega_{\mathbf{q}}^{(l)}) \right\}, \end{aligned} \quad (3.13)$$

where $\mathbf{q} = \mathbf{k}' - \mathbf{k}$, and the arc-bulk kernel is given by

$$\begin{aligned} \mathcal{W}_{\mathbf{k}',\mathbf{k}_{\parallel}}^{(bs)\pm} = 2\pi \sum_{\lambda} \int_0^{\infty} \frac{dq_x}{2\pi} |\mathcal{G}_{\mathbf{k}',\mathbf{k}_{\parallel},q_x}^{(bs\lambda)\pm}|^2 & \left\{ [n_B(\Omega_{\mathbf{q}}^{(\lambda)}) + n_F(\varepsilon_{\mathbf{k}_{\parallel}}^{(s)\pm} + \Omega_{\mathbf{q}}^{(\lambda)})] \delta(\varepsilon_{\mathbf{k}'}^{(b)} - \varepsilon_{\mathbf{k}_{\parallel}}^{(s)\pm} - \Omega_{\mathbf{q}}^{(\lambda)}) \right. \\ & \left. + [n_B(\Omega_{\mathbf{q}}^{(\lambda)}) + 1 - n_F(\varepsilon_{\mathbf{k}_{\parallel}}^{(s)\pm} - \Omega_{\mathbf{q}}^{(\lambda)})] \delta(\varepsilon_{\mathbf{k}'}^{(b)} - \varepsilon_{\mathbf{k}_{\parallel}}^{(s)\pm} + \Omega_{\mathbf{q}}^{(\lambda)}) \right\} \\ & + 2\pi |\mathcal{G}_{\mathbf{k}',\mathbf{k}_{\parallel}}^{(bsR)\pm}|^2 \left\{ [n_B(\Omega_{\mathbf{q}_{\parallel}}^{(R)}) + n_F(\varepsilon_{\mathbf{k}_{\parallel}}^{(s)\pm} + \Omega_{\mathbf{q}_{\parallel}}^{(R)})] \delta(\varepsilon_{\mathbf{k}'}^{(b)} - \varepsilon_{\mathbf{k}_{\parallel}}^{(s)\pm} - \Omega_{\mathbf{q}_{\parallel}}^{(R)}) \right. \\ & \left. + 2\pi [n_B(\Omega_{\mathbf{q}_{\parallel}}^{(R)}) + 1 - n_F(\varepsilon_{\mathbf{k}_{\parallel}}^{(s)\pm} - \Omega_{\mathbf{q}_{\parallel}}^{(R)})] \delta(\varepsilon_{\mathbf{k}'}^{(b)} - \varepsilon_{\mathbf{k}_{\parallel}}^{(s)\pm} + \Omega_{\mathbf{q}_{\parallel}}^{(R)}) \right\}, \end{aligned} \quad (3.14)$$

where $\mathbf{q}_{\parallel} = \mathbf{k}'_{\parallel} - \mathbf{k}_{\parallel}$. Contributions involving phonon emission or absorption can easily be identified in the above expressions. Expressions for the bulk-arc and arc-arc collision terms along with the associated kernels are specified in App. C, see Eq. (C3).

Since the sound velocities c_l , c_t , and c_R are generally much smaller than the Fermi velocity v , the typical change of the electronic energy is small in comparison to the characteristic energy scales μ and $k_W v$ for chemical potential $T \ll \mu \ll k_W v$. This motivates the “quasi-elastic” approximation, in which the phonon energies are dropped from the energy-conserving delta functions in Eqs. (3.13), (3.14) and (C3). The phonon energies are retained in the arguments of the Planck functions n_B and Fermi-Dirac functions n_F .

Because energy is conserved after making the quasi-elastic approximation, it is advantageous to use the energy ε to label bulk states and arc states. For the bulk states, we eliminate the transverse momentum k_x in favor of ε ; for the arc states, we replace k_y in favor of ε . The integration over k'_x (for bulk states) and over k'_y (for arc states) in the expressions for the collision integrals can be performed with the help of the delta functions of energy in the scattering kernels of Eqs. (3.13), (3.14) and (C3), using

$$\begin{aligned} \int_0^{\infty} \frac{dk'_x}{2\pi} \delta(\varepsilon_{\mathbf{k}'}^{(b)} - \varepsilon) &= \frac{1}{2\pi |v_x^{(b)}(\varepsilon, \mathbf{k}'_{\parallel})|}, \\ \int \frac{dk'_y}{2\pi} \delta(\varepsilon_{\mathbf{k}'_{\parallel}}^{(s)\pm} - \varepsilon) &= \frac{1}{2\pi |v_y^{(s)\pm}(\varepsilon, k'_z)|}, \end{aligned} \quad (3.15)$$

where $v_x^{(b)}(\varepsilon, \mathbf{k}_{\parallel}) = \partial \varepsilon_{\mathbf{k}}^{(b)} / \partial k_x$ and $v_y^{(s)\pm}(\varepsilon, k_z) = \partial \varepsilon_{\mathbf{k}_{\parallel}}^{(s)\pm} / \partial k_y$ are the x and y components of the velocities of bulk and arc states, respectively, see Eqs. (2.10) and (2.17). The range of k_z -values at energy ε is $-\bar{k}_W(\varepsilon) \leq k_z \leq \bar{k}_W(\varepsilon)$, see Eq. (2.18).

In this notation, the equations of motion for the linear-

response corrections to the distribution function read

$$-e \mathbf{E}_{\parallel} \cdot \mathbf{v}_{\parallel}^{(b)}(\varepsilon, \mathbf{k}_{\parallel}) = \mathcal{J}_{\varepsilon, \mathbf{k}_{\parallel}}^{(bb)} + \frac{1}{L} \sum_{\pm} \mathcal{J}_{\varepsilon, \mathbf{k}_{\parallel}}^{(sb)\pm}, \quad (3.16)$$

$$-e \mathbf{E}_{\parallel} \cdot \mathbf{v}_{\parallel}^{(s)\pm}(\varepsilon, k_z) = \mathcal{J}_{\varepsilon, k_z}^{(bs)\pm} + \mathcal{J}_{\varepsilon, k_z}^{(ss)\pm}, \quad (3.17)$$

where the collision integrals are obtained from Eqs. (3.12) using the procedure described above. We refer to App. C for a detailed discussion of these collision integrals. The expressions (3.5)–(3.8) for the in-plane current density and the transverse voltage then become

$$\begin{aligned} \mathbf{J}_{\parallel}^{(b)} &= 2eL \int \frac{d\mathbf{k}_{\parallel}}{(2\pi)^2} \int \frac{d\varepsilon}{2\pi} \frac{\mathbf{v}_{\parallel}^{(b)}(\varepsilon, \mathbf{k}_{\parallel})}{|v_x^{(b)}(\varepsilon, \mathbf{k}_{\parallel})|} \left(-\frac{dn_F(\varepsilon)}{d\varepsilon} \right) \varphi_{\varepsilon, \mathbf{k}_{\parallel}}^{(b)}, \\ \mathbf{J}_{\parallel}^{(s)\pm} &= e \int \frac{dk_z}{2\pi} \int \frac{d\varepsilon}{2\pi} \frac{\mathbf{v}_{\parallel}^{(s)\pm}(\varepsilon, \mathbf{k}_{\parallel})}{|v_y^{(s)\pm}(\varepsilon, k_z)|} \left(-\frac{dn_F(\varepsilon)}{d\varepsilon} \right) \varphi_{\varepsilon, k_z}^{(s)\pm}, \end{aligned} \quad (3.18)$$

and

$$eV_{\perp} = \int \frac{dk_z}{2\pi} \int \frac{d\varepsilon}{2\pi} \frac{\varphi_{\varepsilon, k_z}^{(s)+} - \varphi_{\varepsilon, -k_z}^{(s)-}}{n_{FA}(\varepsilon) |v_y^{(s)+}(\varepsilon, k_z)|} \left(-\frac{dn_F(\varepsilon)}{d\varepsilon} \right). \quad (3.19)$$

Since in the quasi-elastic approximation the energy ε is conserved, the label ε will be dropped from the expressions if no confusion is possible. Finally, we note that the inversion symmetry of the problem allows to reduce the number of degrees of freedom by one half. The corresponding symmetry relations are summarized in App. C.

C. Scattering rate for bulk electrons

The scattering rate for bulk electrons is given by

$$\Gamma_{\mathbf{k}}^{(bb)} = \int \frac{dk'_x}{2\pi} \int \frac{d\mathbf{k}'_{\parallel}}{(2\pi)^2} \mathcal{W}_{\mathbf{k}',\mathbf{k}}^{(bb)}, \quad (3.20)$$

see Eq. (3.13). The probability of bulk-arc scattering for an electron incident on the surface at $x = \pm L/2$ is given

by

$$P_{\mathbf{k}}^{(sb)\pm} = \frac{1}{|v_x^{(b)}(\mathbf{k})|} \int \frac{d\mathbf{k}'_{\parallel}}{(2\pi)^2} \mathcal{W}_{\mathbf{k}'_{\parallel}, \mathbf{k}}^{(sb)\pm}, \quad (3.21)$$

where $v_x^{(b)}(\mathbf{k})$ is the transverse velocity, see Eq. (2.10). A necessary condition for the use of Fermi's Golden Rule to calculate the transition rates is

$$P_{\mathbf{k}}^{(sb)\pm} \ll 1. \quad (3.22)$$

Since the rates for phonon-induced scattering are strongly temperature dependent, this condition is always satisfied at sufficiently low temperatures. We here also assume that

$$P_{\mathbf{k}}^{(sb)\pm} \ll \frac{|v_x^{(b)}(\mathbf{k})|}{L\Gamma_{\mathbf{k}}^{(bb)}}. \quad (3.23)$$

This inequality ensures that the transit time of electrons between opposite surface is less than the escape time into the arc states, so that the distribution function of electrons in the bulk is uniform across the cross section of the slab. The inequality (3.23) follows from the inequality (3.22) if the bulk mean free path for electron-phonon scattering is larger than the slab width L , but it may still be satisfied if that is not the case. (In the ultra-low temperature regime $T \ll T_{\text{BG}}^{(b)}$, the rate $\Gamma_{\mathbf{k}}^{(bb)}$ in Eq. (3.23) should be replaced by the transport scattering rate, which leads to an even weaker condition on the slab width L than Eq. (3.23).)

We now consider the regime $\mu \ll k_W v$, where the intermediate temperature window $T_{\text{BG}}^{(b)} \ll T \ll T_{\text{BG}}$ opens up. Here the Bloch-Grüneisen temperature $T_{\text{BG}}^{(b)}$ for intra-node scattering of bulk quasiparticles has been defined in Eq. (2.44). Within this temperature window, the scattering rate for bulk quasiparticles with energy $\varepsilon = \mu$ can be calculated from Eq. (3.20), see also App. C, as

$$\Gamma^{(bb)} = \Gamma_0 \frac{T T_{\text{BG}}^{(b)2}}{T_{\text{BG}}^3} \Xi^{(bb,2)}, \quad (3.24)$$

where Γ_0 is a characteristic energy scale for the electron-phonon scattering rate,

$$\Gamma_0 = \frac{g_0^2 k_W^3}{\rho_M c_l v}, \quad (3.25)$$

and $\Xi^{(bb,2)}$ is a dimensionless numerical constant. For $\mu \ll k_W v$, we find $\Xi^{(bb,2)} = 1/8\pi$. On the other hand, in the high-temperature limit $T \gg T_{\text{BG}}$ (but still $T \ll k_W v$), one arrives at a similar result as in Eq. (3.24),

$$\Gamma^{(bb)} = \Gamma_0 \frac{T T_{\text{B}}^{(b)2}}{T_{\text{BG}}^3} \Xi^{(bb,1)}, \quad (3.26)$$

but with a different numerical constant $\Xi^{(bb,1)}$. For $\mu \ll k_W v$, we obtain $\Xi^{(bb,1)} = 2\Xi^{(bb,2)}$ since now bulk quasiparticles can also be efficiently scattered between different Weyl nodes. In the low temperature limit $T \ll T_{\text{BG}}^{(b)}$,

inter-node scattering is suppressed and intra-node scattering implies

$$\Gamma^{(bb)} = \Gamma_0 \frac{T^3}{T_{\text{BG}}^3} \Xi^{(bb,3)}, \quad (3.27)$$

with the numerical constant $\Xi^{(bb,3)} = 7\zeta(3)/4\pi$. Here $\zeta(s)$ is the Riemann zeta function and $\zeta(3) \simeq 1.202$.

Using $g_0 \sim 1$ eV and the above-mentioned TaAs material parameters with $\rho_M \approx 12$ g/cm³ for a rough estimate, we find $\Gamma_0 \sim 80$ GHz and hence $\Gamma_0/T_{\text{BG}} \sim 0.3$. The linear temperature dependence in Eq. (3.24) reflects the fact that intra-node backscattering processes proliferate in the temperature regime (2.45). The Boltzmann approach requires a sufficiently high charge carrier density, $\mu \gg \Gamma_{\mathbf{k}}^{(bb)}$ [13]. This situation is commonly realized in experiments [40, 43]. We note that very low carrier densities $\sim 10^{19}$ /cm³ have been reported for TaAs [114]. For $\mu \rightarrow 0$, a conductivity minimum is then expected, where disorder may cause puddles with local variations of the chemical potential [115]. Such effects are beyond the scope of Eqs. (3.1) and (3.2). Using the above parameter estimates, Eq. (3.24) predicts a bulk mean free path $\ell_{\text{ph}} \gtrsim 1$ mm for $T \lesssim T_{\text{BG}}$. We conclude that in a disorder-free WSM slab at low temperatures, electrons move ballistically along the transverse (\hat{x}) direction, i.e., $L \ll \ell_{\text{ph}}(T)$, for slab width $L \lesssim 1$ mm, such that the condition (3.23) is satisfied.

IV. FERMI ARC QUASIPARTICLE DECAY RATE

In this section, we discuss the phonon-induced scattering rate for Fermi arc states, which is the sum of the rate $\Gamma_{\mathbf{k}_{\parallel}}^{(ss)\pm}$ for arc-arc scattering and the rate $\Gamma_{\mathbf{k}_{\parallel}}^{(bs)\pm}$ for arc-bulk scattering,

$$\begin{aligned} \Gamma_{\mathbf{k}_{\parallel}}^{(ss)\pm} &= \int \frac{d\mathbf{k}'_{\parallel}}{(2\pi)^2} \mathcal{W}_{\mathbf{k}'_{\parallel}, \mathbf{k}_{\parallel}}^{(ss)\pm}, \\ \Gamma_{\mathbf{k}_{\parallel}}^{(bs)\pm} &= \int_0^\infty \frac{dk'_x}{2\pi} \int \frac{d\mathbf{k}'_{\parallel}}{(2\pi)^2} \mathcal{W}_{\mathbf{k}'_{\parallel}, \mathbf{k}_{\parallel}}^{(bs)\pm}. \end{aligned} \quad (4.1)$$

Expressions for the kernels $\mathcal{W}^{(ss)}$ and $\mathcal{W}^{(bs)}$ are given in Eqs. (C3) and (3.14), respectively. For each rate in Eq. (4.1), contributions from different phonon types add up. For simplicity, we focus on the Fermi arc states at the surface $x = +L/2$ and omit the superscript $+$ in what follows. We then separately describe the scattering rates $\Gamma_{\mathbf{k}_{\parallel}}^{(ss)}$ and $\Gamma_{\mathbf{k}_{\parallel}}^{(bs)}$ and their temperature dependence, where (unless noted otherwise) we focus on the regime $|\varepsilon - \mu| \ll T$.

A. Arc-arc decay rate

We consider first the decay rate of a Fermi-arc surface state with in-plane momentum \mathbf{k}_{\parallel} and energy $\varepsilon = \varepsilon_{\mathbf{k}_{\parallel}}^{(s)+}$

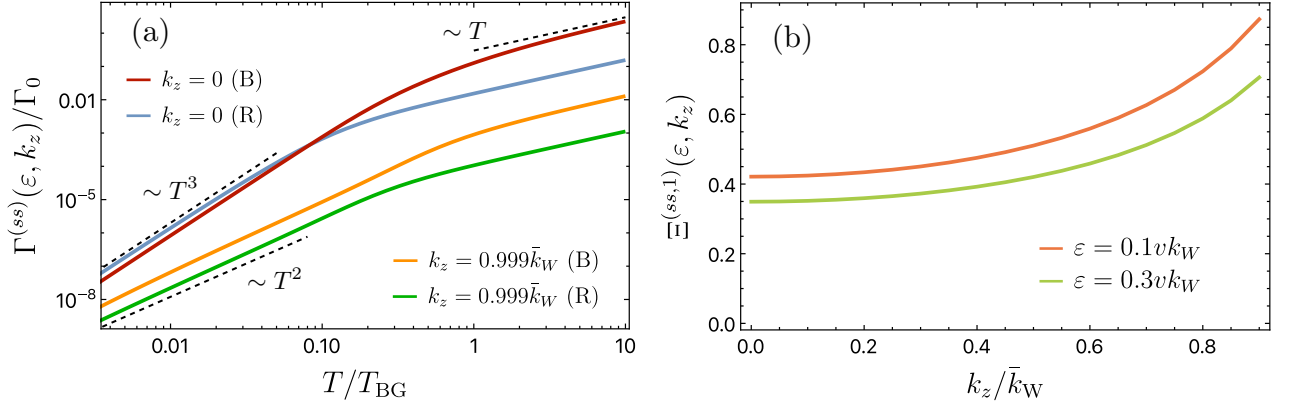


Figure 2. Arc-arc decay rate for $\alpha = 0.8$. In all figures, we use $c_l/v = 0.0170$ and $c_t/c_l = 0.571$. Panel (a) shows the temperature dependence of $\Gamma^{(ss)}(\varepsilon, k_z)$, see Eq. (4.2), on double-logarithmic scales for $\varepsilon = 0.1vk_W$ and two values of k_z , with Γ_0 in Eq. (3.25) and $T_{BG} = c_l k_W$, see Eq. (2.43). We distinguish contributions from the Rayleigh (R) mode and from bulk (B) phonon modes ($\lambda = l, t$). The dashed lines represent the T^3 and T^2 scaling near the arc center, see Eq. (4.8), and close to the arc edge, see Eq. (4.10), respectively. Panel (b) shows (for two different energies) the k_z -dependence of the rate for $T \gg T_{BG}$ as encoded by the coefficient $\Xi^{(ss,1)}(k_z)$ in Eq. (4.5).

due to phonon-induced arc-arc scattering. Using the expressions in Sec. IIB and in App. C, this rate is given by

$$\Gamma_{\mathbf{k}_{\parallel}}^{(ss)} = 2 \int \frac{dk'_z}{2\pi |v_y^{(s)+}(\varepsilon, k'_z)|} \left[|\mathcal{G}_{\mathbf{k}'_{\parallel}, \mathbf{k}_{\parallel}}^{(ssR)}|^2 \mathcal{F}(c_R q_{\parallel}) + \sum_{\lambda=l,t} \int_0^{\infty} \frac{dq_x}{2\pi} |\mathcal{G}_{\mathbf{k}'_{\parallel}, \mathbf{k}_{\parallel}, q_x}^{(ss\lambda)}|^2 \mathcal{F}(c_{\lambda} q) \right], \quad (4.2)$$

where we defined

$$\mathcal{F}(\Omega) = n_B(\Omega) + \frac{1}{2} [n_F(\varepsilon + \Omega) + 1 - n_F(\varepsilon - \Omega)]. \quad (4.3)$$

For $|\varepsilon - \mu| \ll T$, Eq. (4.3) can be simplified to $\mathcal{F}(\Omega) = 1/\sinh(\Omega/T)$. In Eq. (4.2), we use $\mathbf{k}'_{\parallel} = k'_y \hat{y} + k'_z \hat{z}$ with k'_y being the solution of $\varepsilon_{\mathbf{k}'_{\parallel}}^{(s)+} = \varepsilon$, $\mathbf{q}_{\parallel} = \mathbf{k}'_{\parallel} - \mathbf{k}_{\parallel}$, and $\mathbf{q} = (q_x, \mathbf{q}_{\parallel})$. From the Fermi arc dispersion relation (2.16), we find that

$$q_y = \frac{q_z(2k_z + q_z)}{2k_W} \tan \alpha \quad (4.4)$$

for the surface at $x = L/2$.

Representative numerical results for the temperature dependence of the arc-arc decay rate are shown in Fig. 2(a). In the low-temperature regime $T \ll T_{BG}$, with the effective Bloch-Grüneisen temperature in Eq. (2.43), we observe that the Rayleigh mode quantitatively gives the largest contribution since this phonon mode has the lowest frequency. The contributions from bulk ($\lambda = l, t$) phonon modes give the same temperature dependence but come with a smaller prefactor. At high temperatures, $T \gg T_{BG}$, bulk modes give the dominant contribution.

For temperatures $T \gg T_{BG}$, we may approximate $\mathcal{F}(\Omega) \approx T/\Omega$. After the integration over k'_z in Eq. (4.2),

one finds

$$\Gamma_{\mathbf{k}_{\parallel}}^{(ss)} \approx \Gamma_0 \frac{TT^*(\varepsilon, k_z)}{T_{BG}^2} \Xi^{(ss,1)}(\varepsilon, k_z) \quad (4.5)$$

$$= 2\pi \lambda^{(ss)}(\varepsilon, k_z) T,$$

with the rate Γ_0 in Eq. (3.25). The temperature scale

$$T^*(\varepsilon, k_z) = \frac{\kappa(\varepsilon, k_z)}{k_W} T_{BG} \quad (4.6)$$

goes to zero at the arc ends, see Eq. (2.20), and $\Xi^{(ss,1)}$ is a dimensionless numerical coefficient which depends on the position k_z along the arc. The second line in Eq. (4.5) defines the dimensionless electron-phonon coupling parameter $\lambda^{(ss)}$ [111, 112] due to arc-arc scattering which also depends on k_z . Using the matrix elements in App. B and typical material parameters, we obtain the numerical results for $\Xi^{(ss,1)}(k_z)$ shown in Fig. 2(b).

In what follows, we discuss the regime $T \ll T_{BG}$ and give explicit expressions for the Rayleigh mode contribution $\Gamma_{\mathbf{k}_{\parallel}}^{(ss,R)}$ only, for which analytical expressions can be obtained. Taking the matrix element $\mathcal{G}_{\mathbf{k}'_{\parallel}, \mathbf{k}_{\parallel}}^{(ssR)}$ from Eq. (B2) and replacing the integration variable in Eq. (4.2) by q_z , we find

$$\Gamma_{k_z}^{(ss,R)\pm} = \frac{4g_0^2 \xi^{(l)2} c_R}{c_l^2 \rho_M} \int \frac{dq_z}{2\pi} \frac{\mathcal{F}(c_R q_{\parallel})}{|v_y^{(s)\pm}(k_z + q_z)|} \quad (4.7)$$

$$\times \frac{q_{\parallel}^2 \kappa(k_z) \kappa(k_z + q_z)}{[\kappa(k_z) + \kappa(k_z + q_z) + \gamma_R q_{\parallel}]^2},$$

where $\xi^{(l)}$ and $\gamma_R = \sqrt{1 - (c_R/c_l)^2}$ are dimensionless constants, see Eqs. (A9)–(A11).

For $T \ll T_{BG}$ and staying away from the arc ends at $k_z = \bar{k}_W(\varepsilon)$, we may approximate $k_z + q_z \approx k_z$ and neglect the term proportional to q_{\parallel} in the denominator in

Eq. (4.7). Performing the integration over q_z and using Eq. (2.17) for $v_y^{(s)\pm}(\varepsilon, k'_z)$, we then find a T^3 scaling of the rate,

$$\Gamma_{\mathbf{k}_{\parallel}}^{(ss,R)\pm} \approx \Gamma_0 \left(\frac{T}{T_{\text{BG}}} \right)^3 \Xi^{(ss,2)}(k_z), \quad (4.8)$$

where

$$\Xi^{(ss,2)}(k_z) = \frac{7\zeta(3)\xi^{(l)2}c_l^2}{2\pi c_R^2} \frac{k_W}{\sqrt{k_W^2 \cos^2 \alpha + k_z^2 \sin^2 \alpha}} \quad (4.9)$$

is a numerical coefficient of order unity that only weakly depends on k_z .

The T^3 scaling law in Eq. (4.8) does not hold if $T \gtrsim T^*(\varepsilon, k_z)$, which occurs in the immediate vicinity of the arc ends. To describe the arc-arc scattering rate for k_z near the arc ends, we note that for $T^*(\varepsilon, k_z) \ll T \ll T_{\text{BG}}$, we may approximate $\kappa(k_z + q_z) \approx \bar{k}_W(\varepsilon)|q_z|/(k_W \cos \alpha)$, see Eq. (2.20), and neglect $\kappa(k_z)$ with respect to $\kappa(k_z + q_z)$ and q_{\parallel} in the denominator of Eq. (4.7). Performing the integral over q_z in Eq. (4.7), we now find a T^2 scaling law for the rate,

$$\Gamma_{\mathbf{k}_{\parallel}}^{(ss,R)} \approx \Gamma_0 \left(\frac{T}{T_{\text{BG}}} \right)^2 \frac{T^*(\varepsilon, k_z)}{T_{\text{BG}}} \Xi^{(ss,3)}(\varepsilon), \quad (4.10)$$

where $\Xi^{(ss,3)}(\varepsilon)$ is a numerical coefficient of order unity,

$$\Xi^{(ss,3)}(\varepsilon) = \frac{\pi \xi^{(l)2} c_l}{2c_R} \frac{\bar{k}_W(\varepsilon) k_W}{[\bar{k}_W(\varepsilon) + \gamma_R \bar{k}_W(\varepsilon)]^2}, \quad (4.11)$$

and we use

$$\tilde{k}_W(\varepsilon) = \sqrt{k_W^2 \cos^2 \alpha + \bar{k}_W(\varepsilon)^2 \sin^2 \alpha}. \quad (4.12)$$

The contributions of bulk ($\lambda = l, t$) phonon modes will renormalize the coefficients $\Xi^{(ss,2)}$ and $\Xi^{(ss,3)}$, but they do not affect the overall temperature dependence of the arc-arc scattering rate at low temperatures, cf. Fig. 2(a). Our numerical results show that the Rayleigh contribution to the arc-arc rate is at most slightly larger than the bulk phonon contribution, but both share the same power law temperature dependence of the rate.

Finally, we remark that similar estimates for the arc-arc rate can be made in the regime $|\varepsilon - \mu| \gg T$, but with the role of T replaced by $|\varepsilon - \mu|$ and different numerical coefficients $\Xi^{(ss,j)}$ for $j = 1, 2, 3$.

B. Arc-bulk decay rate

We next consider the decay rate of a Fermi arc state with in-plane momentum \mathbf{k}_{\parallel} and energy $\varepsilon = \varepsilon_{\mathbf{k}_{\parallel}}^{(s)+}$ due to phonon-induced arc-bulk scattering. Within the quasi-elastic approximation, the arc-bulk scattering rate is

given by the expression

$$\Gamma_{\mathbf{k}_{\parallel}}^{(bs)} = 2 \int \frac{d\mathbf{k}'_{\parallel}}{(2\pi)^2 |v_x^{(b)}(\varepsilon, \mathbf{k}'_{\parallel})|} \left[|\mathcal{G}_{\mathbf{k}', \mathbf{k}_{\parallel}}^{(bsR)}|^2 \mathcal{F}(c_R q_{\parallel}) + \sum_{\lambda=l,t} \int_0^\infty \frac{dq_x}{2\pi} |\mathcal{G}_{\mathbf{k}', \mathbf{k}_{\parallel}, q_x}^{(bs\lambda)}|^2 \mathcal{F}(c_{\lambda} q) \right]. \quad (4.13)$$

The matrix elements $\mathcal{G}_{\mathbf{k}', \mathbf{k}_{\parallel}}^{(bsR)}$ and $\mathcal{G}_{\mathbf{k}', \mathbf{k}_{\parallel}, q_x}^{(bs\lambda)}$ follow from Eqs. (B5)–(B7), where k'_x is the positive solution of

$$\varepsilon_{(\mathbf{k}'_x, \mathbf{k}'_{\parallel})}^{(b)} = \varepsilon, \quad (4.14)$$

and $\mathbf{q} = (q_x, \mathbf{q}_{\parallel})$ with $\mathbf{q}_{\parallel} = \mathbf{k}'_{\parallel} - \mathbf{k}_{\parallel}$.

The integration in Eq. (4.13) is restricted to those values of \mathbf{k}'_{\parallel} for which solutions of Eq. (4.14) exist. Using the bulk dispersion (2.7), Eq. (4.14) gives the condition

$$vk'_x = \sqrt{\varepsilon^2 - v^2 k_y'^2 - m^2(k'_z)}, \quad (4.15)$$

which, for $\varepsilon \ll k_W v$, effectively restricts the integration over \mathbf{k}'_{\parallel} to an approximately circular region of radius ε/v around the nodal points, see Fig. 1(b). For energies approaching the neutrality point, $\varepsilon \rightarrow 0$, the vanishing bulk DoS $n_b(\varepsilon) \propto \varepsilon^2$ in Eq. (2.11) thereby implies that the arc-bulk rate approaches zero for all k_z . The temperature dependence of the arc-bulk rate at finite ε is illustrated for $\alpha = 0.8$ in Fig. 3(a), where we separately show the contributions from bulk and from Rayleigh phonons as obtained by numerical integration of Eq. (4.13).

For $T \gg T_{\text{BG}}$ and $|\varepsilon - \mu| \ll T$, we may again use $\mathcal{F}(\Omega) \approx T/\Omega$. One then arrives at a linear temperature dependence of the arc-bulk scattering rate, see also Fig. 3(a),

$$\begin{aligned} \Gamma_{\mathbf{k}_{\parallel}}^{(bs)} &\approx \Gamma_0 \frac{T T_{\text{BG}}^{(b)2}}{T_{\text{BG}}^3} \Xi^{(bs,1)}(\varepsilon, k_z) \\ &= 2\pi \lambda^{(bs)}(\varepsilon, k_z) T, \end{aligned} \quad (4.16)$$

where $\Xi^{(bs,1)}$ is a k_z -dependent numerical coefficient which is of order unity away from the arc edges. The effective Bloch-Grüneisen temperature $T_{\text{BG}}^{(b)}$ has been defined in Eq. (2.44), and the factor $T_{\text{BG}}^{(b)2}/T_{\text{BG}}^2 \propto (\varepsilon/k_W v)^2$ reflects the suppression of the bulk DoS in the vicinity of the nodal points. With the dimensionless parameter $\lambda^{(bs)}$, the full electron-phonon coupling parameter for Fermi arc states is given by $\lambda = \lambda^{(ss)} + \lambda^{(bs)}$. Numerical results for $\Xi^{(bs,1)}$ are shown in Fig. 3(b). By comparing these results to those for arc-arc scattering in Fig. 2(b), we observe that arc-arc scattering generally dominates over arc-bulk scattering except in the vicinity of the arc termination points at $k_z = \pm \bar{k}_W(\varepsilon)$.

We now turn to the low-temperature regime $T \ll T_{\text{BG}}$, where it is essential that the arc and bulk states are non-overlapping in the in-plane momentum space, as illustrated in Fig. 1(b). As a result, for an arc state at

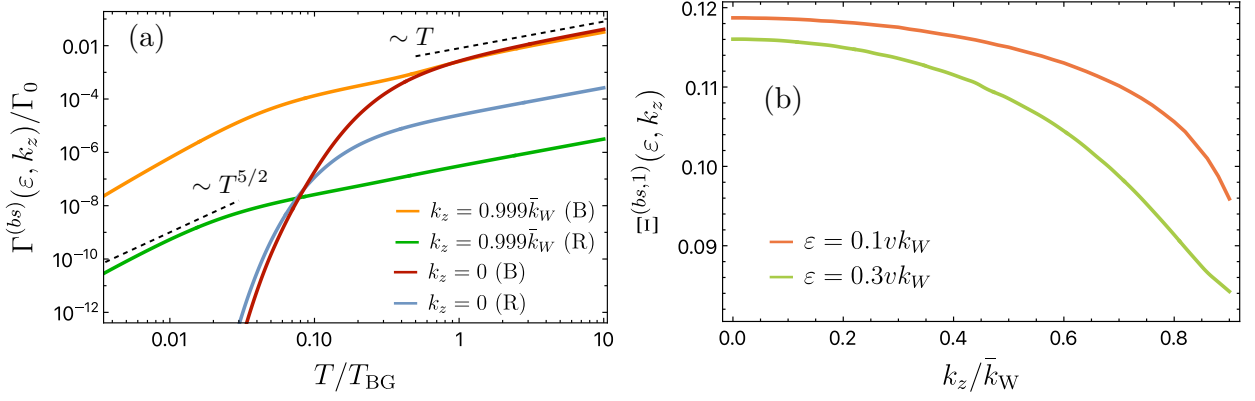


Figure 3. Arc-bulk decay rate $\Gamma^{(bs)}(\varepsilon, k_z)$ for energy $\varepsilon = 0.1vk_W$ and boundary angle $\alpha = 0.8$ as obtained by numerical integration of Eq. (4.13). Panel (a) shows the temperature dependence of $\Gamma^{(bs)}$ on double-logarithmic scales for two values of k_z . Equation (4.19) gives $\Omega_{\min}/T_{\text{BG}} \simeq 4.6 \times 10^{-6}$ for $k_z = 0.999\bar{k}_W$. As in Fig. 2(a), we separately show contributions from Rayleigh (R) and bulk (B) phonon modes. The dashed lines indicate power-law scaling with the respective exponents. Panel (b) shows the k_z -dependence of the coefficient $\Xi^{(bs,1)}$ determining the arc-bulk rate for $T \gg T_{\text{BG}}$, see Eq. (4.16), for two energies.

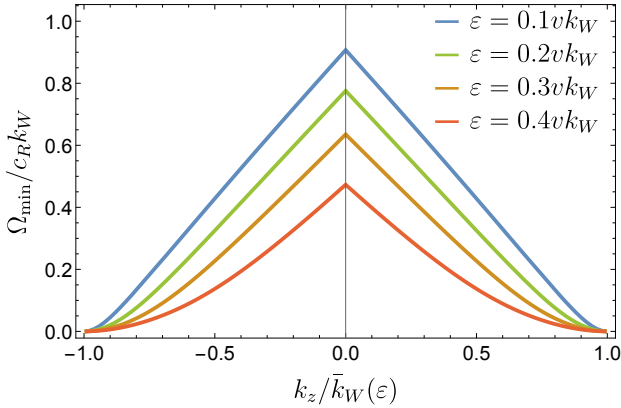


Figure 4. Phonon threshold energy for arc-bulk scattering, $\Omega_{\min}(\varepsilon, k_z)$, vs position along the arc, $k_z/\bar{k}_W(\varepsilon)$, for $\alpha = 0.5$ and several energies.

in-plane momentum \mathbf{k}_{\parallel} , there is a minimal (in-plane) phonon momentum $q_{\parallel} = |\mathbf{k}'_{\parallel} - \mathbf{k}_{\parallel}|$ required for arc-bulk scattering. (We recall that in the quasi-elastic approximation, the initial arc state at in-plane momentum \mathbf{k}_{\parallel} and the final bulk state at momentum \mathbf{k}' have the same energy ε .) For $\varepsilon \ll k_W v$, the support of bulk states is a disc of radius ε/v around the nodal points $\pm k_W$, see Fig. 1(b). Using Eq. (2.19) for $k_y(\varepsilon, k_z)$, an elementary geometric consideration then shows that the minimum in-plane phonon momentum is given by

$$q_{\min}(\varepsilon, k_z) = \sqrt{k_y(\varepsilon, k_z)^2 + (|k_z| - k_W)^2} - \frac{\varepsilon}{v}. \quad (4.17)$$

If the condition $\varepsilon \ll k_W v$ is not met, q_{\min} is determined from the condition (4.14) using a constrained minimization procedure.

Since the Rayleigh mode is the energetically lowest phonon branch, the existence of a threshold phonon mo-

mentum for arc-bulk scattering q_{\min} implies the threshold activation energy

$$\Omega_{\min}(\varepsilon, k_z) = c_R q_{\min}(\varepsilon, k_z). \quad (4.18)$$

Representative results for Ω_{\min} are shown in Fig. 4 for different values of $\varepsilon < vk_W/2$. The activation energy Ω_{\min} reaches its maximum value at the arc center, with a cusp-like dependence on k_z for $k_z \rightarrow 0$, and vanishes upon approaching the arc edges at $k_z = \pm \bar{k}_W(\varepsilon)$,

$$\Omega_{\min}(\varepsilon, k_z) \approx \frac{v c_R [|k_z| - \bar{k}_W(\varepsilon)]^2}{2\varepsilon \cos^2 \alpha}, \quad (4.19)$$

where we have again used $\varepsilon \ll vk_W$.

The existence of a finite activation gap implies an exponential suppression of the arc-bulk decay rate at temperatures $T \ll \Omega_{\min}(\varepsilon, k_z)$. As a result, arc-bulk scattering will be appreciable near the arc ends only. Up to numerical prefactors of order unity, analytical estimates for the arc-bulk rate at $T \ll T_{\text{BG}}$ can be obtained in a similar way as for the arc-arc rate in Sec. IV A by using the expressions in App. C. In the remainder of this section, we discuss the arc-bulk rate in different regimes defined by the relation between the temperature T , the activation gap $\Omega_{\min}(\varepsilon, k_z)$, and the intra-node Bloch-Grüneisen scale $T_{\text{BG}}^{(b)}$, where we assume $\varepsilon \ll vk_W$ throughout. Those results will also be used in Sec. V below.

First, let us consider the case away from the arc edges at $k_z = \pm \bar{k}_W(\varepsilon)$, where the condition $T_{\text{BG}}^{(b)} \ll \Omega_{\min}(\varepsilon, k_z)$ is fulfilled. For $\Omega_{\min} \ll T$, the arc-bulk scattering rate can be estimated as, cf. Eq. (4.16),

$$\Gamma^{(bs)} \sim \Gamma_0 \frac{T_{\text{BG}}^{(b)2} T}{T_{\text{BG}}^3}. \quad (4.20)$$

On the other hand, for $T_{\text{BG}}^{(b)} \ll T \ll \Omega_{\min}$, the activation gap causes an exponential suppression of the arc-bulk

| | | | |
|-----------------------------------|---|---|---|
| | $T \ll T_{\text{BG}}^{(b)}$ | | $T_{\text{BG}}^{(b)} \ll T$ |
| $\Gamma^{(bb)}$ | T^3 | | T |
| | $T \ll T^*$ | $T^* \ll T \ll T_{\text{BG}}$ | $T_{\text{BG}} \ll T$ |
| $\Gamma^{(ss)}$ | T^3 | T^2 | T |
| | $T \ll T_{\text{BG}}^{(b)} \ll \Omega_{\text{min}}$ | $T_{\text{BG}}^{(b)} \ll T \ll \Omega_{\text{min}}$ | $T_{\text{BG}}^{(b)} \ll \Omega_{\text{min}} \ll T$ |
| $\Gamma^{(bs)}$ away from arc end | $T^2 e^{-\Omega_{\text{min}}/T}$ | $e^{-\Omega_{\text{min}}/T}$ | T |
| | $T \ll \Omega_{\text{min}} \ll T_{\text{BG}}^{(b)}$ | $\Omega_{\text{min}} \ll T \ll T_{\text{BG}}^{(b)}$ | $\Omega_{\text{min}} \ll T_{\text{BG}}^{(b)} \ll T$ |
| $\Gamma^{(bs)}$ close to arc end | $T^2 e^{-\Omega_{\text{min}}/T}$ | $T^{5/2}$ | T |

Table I. Temperature dependence of the scattering rates in different parameter regimes. Putting $k_B = 1$, the Bloch-Grüneisen temperatures are given by $T_{\text{BG}} = c_l k_W$ and $T_{\text{BG}}^{(b)} = 2c_l \mu/v$, see Eqs. (2.43) and (2.44). The scale $T^*(\varepsilon, k_z)$ has been defined in Eq. (4.6) and goes to zero near the arc ends, and the arc-bulk activation energy $\Omega_{\text{min}}(\varepsilon, k_z)$ follows from Eqs. (4.17) and (4.18).

rate,

$$\Gamma^{(bs)} \sim \Gamma_0 \frac{T_{\text{BG}}^{(b)2} \Omega_{\text{min}}}{T_{\text{BG}}^3} e^{-\Omega_{\text{min}}/T}. \quad (4.21)$$

Finally, for $T \ll T_{\text{BG}}^{(b)}$, we obtain

$$\Gamma^{(bs)} \sim \Gamma_0 \frac{T^2 \Omega_{\text{min}}}{T_{\text{BG}}^3} e^{-\Omega_{\text{min}}/T}. \quad (4.22)$$

The exponential suppression of the arc-bulk rate away from the arc edges is consistent with the numerical results in Fig. 3(a).

We finally discuss what happens very close to the arc edges, where $\Omega_{\text{min}} \ll T_{\text{BG}}^{(b)}$. For details of the derivation, see App. D. First, for $T \gg T_{\text{BG}}^{(b)}$, a high-temperature regime as in Eq. (4.16) is realized, with

$$\Gamma^{(bs)} \sim \Gamma_0 \frac{T \Omega_{\text{min}}^{1/2} T_{\text{BG}}^{(b)3/2}}{T_{\text{BG}}^3}. \quad (4.23)$$

Second, for $\Omega_{\text{min}} \ll T \ll T_{\text{BG}}^{(b)}$, we obtain a nontrivial $T^{5/2}$ scaling law for the rate,

$$\Gamma^{(bs)} \sim \Gamma_0 \frac{T^{5/2} \Omega_{\text{min}}^{1/2}}{T_{\text{BG}}^3}. \quad (4.24)$$

This $T^{5/2}$ scaling law is consistent with the numerical results in Fig. 3(a). These numerical results also show that in this parameter range, the arc-bulk rate is always dominated by bulk phonon contributions. Nonetheless, the Rayleigh contribution yields the same power law exponent. Finally, for extremely low temperatures, $T \ll \Omega_{\text{min}}$, the rate will again be exponentially suppressed,

$$\Gamma^{(bs)} \sim \Gamma_0 \frac{T^2 \Omega_{\text{min}}}{T_{\text{BG}}^3} e^{-\Omega_{\text{min}}/T}. \quad (4.25)$$

A schematic overview summarizing the temperature dependence of the arc-bulk rate is given in Table I, which also includes the respective results for the bulk-bulk rate and for the arc-arc rate.

V. TRANSPORT PROPERTIES

In this section, we consider the phonon-limited linear conductivity tensor in a WSM slab for an electric field applied along the \hat{y} or \hat{z} direction, i.e., perpendicular or parallel to the separation between the Weyl points. A brief discussion of the Hall response is given in App. E. We here focus on the longitudinal conductivities σ_{yy} and σ_{zz} . We will first give qualitative considerations for σ_{yy} along the chiral direction \hat{y} , see Sec. V A, and similarly for σ_{zz} in Sec. V B. Subsequently, we will summarize the temperature dependence of σ_{yy} and σ_{zz} in different parameter regions as obtained by a numerical solution of the Boltzmann equation, see Sec. V C. Below we assume $\mu \ll v k_W$ to have a clear separation between the temperature scales $T_{\text{BG}}^{(b)}$ and T_{BG} .

A. Diagonal conductivity σ_{yy}

We first consider an electric field along the chiral direction \hat{y} and discuss the qualitative behavior of the conductivity σ_{yy} . These arguments are backed up by a numerical analysis of the full problem in Sec. V C. Since the current is carried by bulk electrons and by Fermi-arc surface states, we can write σ_{yy} as a sum of bulk and surface contributions,

$$\sigma_{yy} = \sigma_{yy}^{(b)} + \sigma_{yy}^{(s)}. \quad (5.1)$$

Each contribution may be estimated using the Drude formula,

$$\sigma_{yy}^{(b)} \sim \frac{e^2 \mu^2 L}{v} \tau_{\text{tr},y}^{(b)}, \quad \sigma_{yy}^{(s)} \sim e^2 v k_W \tau_{\text{tr},y}^{(s)}, \quad (5.2)$$

where $\tau_{\text{tr},y}^{(b)}$ and $\tau_{\text{tr},y}^{(s)}$ are transport relaxation time scales for bulk and Fermi arc electrons. Here we have used Eqs. (2.11) and (2.22) for the DoS of bulk and surface electrons, respectively. Below we will demonstrate that,

up to a numerical factor of order unity,

$$\frac{1}{\tau_{\text{tr},y}^{(b)}} \sim \Gamma_0 \times \begin{cases} \frac{T_{\text{BG}}^{(b)2} T}{T_{\text{BG}}^3} & \text{if } T \gg T_{\text{BG}}^{(b)}, \\ \frac{T^5}{T_{\text{BG}}^{(b)2} T_{\text{BG}}^3} & \text{if } T \ll T_{\text{BG}}^{(b)}, \end{cases} \quad (5.3)$$

and

$$\frac{1}{\tau_{\text{tr},y}^{(s)}} \sim \Gamma_0 \times \begin{cases} \frac{T_{\text{BG}}^{(b)2} T}{T_{\text{BG}}^3} & \text{if } T \gg T_{\text{BG}}, \\ \frac{T_{\text{BG}}^{(b)2} T^2}{T_{\text{BG}}^4} & \text{if } T'_{\text{BG}} \ll T \ll T_{\text{BG}}, \\ \frac{T^5}{T_{\text{BG}}^5} & \text{if } T \ll T'_{\text{BG}}, \end{cases} \quad (5.4)$$

with the temperature scale

$$T'_{\text{BG}} = \left(T_{\text{BG}}^{(b)2} T_{\text{BG}} \right)^{1/3}. \quad (5.5)$$

From Eq. (5.2), we then find $\sigma_{yy} \propto 1/T$ at high temperatures, $T \gg T_{\text{BG}}$. On the other hand, for ultra-low temperatures $T \ll T_{\text{BG}}^{(b)}$, we obtain $\sigma_{yy} \propto 1/T^5$, see also Ref. [26]. Interestingly, Eq. (5.4) admits a third power-law scaling regime with $\sigma_{yy} \propto 1/T^2$ at intermediate temperatures $T'_{\text{BG}} \ll T \ll T_{\text{BG}}$. This $1/T^2$ scaling is caused by the chirality of Fermi arc states and does not occur for σ_{zz} , see Sec. V B. However, it is only realized for sufficiently thin slabs. Indeed, the above equations imply that with the temperature-dependent crossover length scale

$$L_y = \frac{v^2 k_W T_{\text{BG}}}{\mu^2 T}, \quad (5.6)$$

the surface (bulk) contribution will dominate the conductivity σ_{yy} for a slab width $L \ll L_y$ ($L \gg L_y$). The $\sigma_{yy} \propto 1/T^2$ scaling is expected if $L \ll L_y$ holds for temperatures $T'_{\text{BG}} \ll T \ll T_{\text{BG}}$. For thicker slabs, the $1/T^2$ dependence is instead replaced by a conventional high-temperature law $\sigma_{yy} \propto 1/T$ for all $T \gg T_{\text{BG}}^{(b)}$. In this case, T'_{BG} has no physical importance anymore.

Contribution from bulk electrons.—For temperatures $T_{\text{BG}}^{(b)} \ll T \ll T_{\text{BG}}$ and for $T \gg T_{\text{BG}}$, the bulk-bulk scattering rate $\Gamma^{(bb)}$ is given by Eqs. (3.24) and (3.26), respectively. Since these rates differ only by a numerical factor of order unity, the first estimate in Eq. (5.3) follows immediately. For ultra-low temperatures $T \ll T_{\text{BG}}^{(b)}$, the rate is instead given by Eq. (3.27). However, $\Gamma^{(bb)}$ differs from the transport rate since the momentum change $\sim k_B T/c_l$ for a single electron-phonon scattering event is much less than the momentum change $\sim 2\mu/v = T_{\text{BG}}^{(b)}/c_l$ required for backscattering. As a result, the transport mean free time is a factor $(T_{\text{BG}}^{(b)}/T)^2$ larger than $1/\Gamma^{(bb)}$, and one obtains the standard T^5 law of the second estimate in Eq. (5.3).

Contribution from Fermi arcs.—Since all Fermi arc states at the same surface have a velocity component $v_y^{(s)}$ with the same sign, arc-arc scattering alone is not sufficient to relax the current carried by arc states. Instead, the transport mean free time $\tau_{\text{tr},y}^{(s)}$ is determined by the interplay of arc-arc, arc-bulk, and bulk-bulk scattering. The absence of backscattering of Fermi-arc surface states without arc-bulk couplings is a direct consequence of their chirality and therefore holds beyond the specific model studied here. We now separately describe this interplay for the three temperature regimes $T \gg T_{\text{BG}}$, $T_{\text{BG}}^{(b)} \ll T \ll T_{\text{BG}}$, and $T \ll T_{\text{BG}}^{(b)}$.

For $T \gg T_{\text{BG}}$, the arc-arc scattering rate is parametrically larger than the arc-bulk rate, see Eqs. (4.5) and (4.16). The fast arc-arc scattering causes equilibration of the arc states, but it does not contribute to backscattering. Instead, backscattering is possible only via arc-bulk scattering. Hence, for $T \gg T_{\text{BG}}$, we find $1/\tau_{\text{tr},y}^{(s)} \sim \Gamma^{(bs)}$. Using Eq. (4.16) for $\Gamma^{(bs)}$ then leads to the first estimate in Eq. (5.4).

We next turn to temperatures $T \ll T_{\text{BG}}$, where the arc-arc rate $\Gamma^{(ss)}$ acquires a T^3 proportionality, see Eq. (4.8), except in the immediate vicinity of the arc ends, see Eq. (4.10). Moreover, in this temperature range, the typical momentum change upon arc-phonon scattering is smaller by a factor $\sim T/T_{\text{BG}}$ than in the high-temperature regime. As a result, the rate $\Gamma_{\text{eq}}^{(ss)}$ for full equilibration of the arc states is reduced by a factor $(T/T_{\text{BG}})^2$ compared to the typical arc-arc relaxation rate obtained from Eq. (4.8),

$$\Gamma_{\text{eq}}^{(ss)} \sim \Gamma_0 \frac{T^5}{T_{\text{BG}}^5}. \quad (5.7)$$

The linear decay of $\Gamma_{\mathbf{k}_{\parallel}}^{(ss)}$ as one approaches the arc ends, see Eq. (4.10), does not affect this estimate. In fact, arc-bulk scattering takes place close to the arc ends only, within a distance such that $\Omega_{\min}(\varepsilon, k_z) \lesssim T$, see Sec. IV B. For $T_{\text{BG}}^{(b)} \ll T \ll T_{\text{BG}}$, only a fraction T/T_{BG} of all arc states are this close to the arc ends. The net arc-bulk transport scattering rate $\Gamma_{\text{tr}}^{(bs)}$ is then found by multiplying the arc-bulk decay rate $\Gamma^{(bs)}$ in Eq. (4.20) by a factor T/T_{BG} ,

$$\Gamma_{\text{tr}}^{(bs)} \sim \Gamma_0 \frac{T_{\text{BG}}^{(b)2} T^2}{T_{\text{BG}}^4}. \quad (5.8)$$

We now observe that both $\Gamma_{\text{eq}}^{(ss)}$ and $\Gamma_{\text{tr}}^{(bs)}$ are smaller than the bulk-bulk transport relaxation rate in the temperature window $T_{\text{BG}}^{(b)} \ll T \ll T_{\text{BG}}$. As a consequence, bulk scattering does not restrict the relaxation of Fermi arc states between arcs at opposing surfaces. Comparing Eqs. (5.7) and (5.8), we see that $\Gamma_{\text{tr}}^{(bs)}$ is smaller than $\Gamma_{\text{eq}}^{(ss)}$ for temperatures in the window $T'_{\text{BG}} \ll T \ll T_{\text{BG}}$. In this case, the relaxation of arc states is dominated by arc-bulk scattering, and we obtain the second estimate

in Eq. (5.4). If, on the other hand, $T_{\text{BG}}^{(b)} \ll T \ll T'_{\text{BG}}$, it is the intra-arc relaxation that limits the backscattering of arc states, and one arrives at the third estimate in Eq. (5.4). For ultra-low temperatures $T \ll T_{\text{BG}}^{(b)}$, the estimate for $\Gamma_{\text{tr}}^{(bs)}$ will change but arc-arc relaxation remains the limiting factor determining the transport relaxation time $\tau_{\text{tr},y}^{(s)}$. As a result, the third estimate in Eq. (5.4) continues to hold for $T \ll T_{\text{BG}}^{(b)}$, and therefore for all $T \ll T'_{\text{BG}}$.

Let us finally verify the condition $\Gamma_{\text{eq}}^{(ss)} \ll \Gamma_{\text{tr}}^{(bs)}$ for $T \ll T_{\text{BG}}^{(b)}$. We first note that to find $\Gamma_{\text{tr}}^{(bs)}$ in this temperature regime, we may set $\Omega_{\text{min}} \sim T$ in Eqs. (4.24) or (4.25). Making use of Eq. (4.19), the fraction of arc states that meet the condition $\Omega_{\text{min}}(\varepsilon, k_z) \lesssim T$ is thus given by $\sim \sqrt{TT_{\text{BG}}^{(b)}/T_{\text{BG}}^2}$, and we arrive at the estimate

$$\Gamma_{\text{tr}}^{(bs)} \sim \Gamma_0 \frac{T^5}{T_{\text{BG}}^5} \sqrt{\frac{T_{\text{BG}}^2}{T_{\text{BG}}^{(b)}T}}. \quad (5.9)$$

Clearly, this rate is parametrically larger than $\Gamma_{\text{eq}}^{(ss)}$ in Eq. (5.7).

B. Diagonal conductivity σ_{zz}

The current in the perpendicular direction (\hat{z}) may also be written as the sum of contributions by bulk electrons and by Fermi arc states, $\sigma_{zz} = \sigma_{zz}^{(b)} + \sigma_{zz}^{(s)}$. We again estimate the respective contributions to σ_{zz} by using the Drude formula,

$$\sigma_{zz}^{(b)} \sim \frac{e^2 \mu^2 L}{v} \tau_{\text{tr},z}^{(b)}, \quad \sigma_{zz}^{(s)} \sim e^2 v k_W \tau_{\text{tr},z}^{(s)}, \quad (5.10)$$

where $\tau_{\text{tr},z}^{(b)}$ and $\tau_{\text{tr},z}^{(s)}$ are transport relaxation times for bulk and Fermi arc electrons.

The estimate for the bulk transport mean free time $\tau_{\text{tr},z}^{(b)}$ is the same as for $\tau_{\text{tr},y}^{(b)}$ in Eq. (5.3), although the numerical coefficient may differ because of the anisotropy in the bulk dispersion if the chemical potential μ is not very close to zero. For the contribution from Fermi arcs, a key difference with the case of transport in the chiral direction in Sec. V A is that for transport along \hat{z} , arc-arc scattering contributes to the transport relaxation rate because Fermi arc states have no net velocity component $v_z^{(s)}$. This argument immediately leads to the estimates

$$\frac{1}{\tau_{\text{tr},z}^{(s)}} \sim \Gamma_0 \times \begin{cases} \frac{T}{T_{\text{BG}}} & \text{if } T \gg T_{\text{BG}}, \\ \frac{T^5}{T_{\text{BG}}^5} & \text{if } T \ll T_{\text{BG}}. \end{cases} \quad (5.11)$$

As in Sec. V A, we thus find $\sigma_{zz} \propto 1/T$ for $T \gg T_{\text{BG}}$ and $\sigma_{zz} \propto 1/T^5$ for all $T \ll T_{\text{BG}}^{(b)}$. At intermediate temperatures $T_{\text{BG}}^{(b)} \ll T \ll T_{\text{BG}}$, the surface contribution will

dominate for $L \ll L_z$ with

$$L_z = \frac{v^3 k_W^2 T_{\text{BG}}^4}{\mu^3 T^4}, \quad (5.12)$$

and hence $\sigma_{zz} \propto 1/T^5$. For $L \gg L_z$, on the other hand, we expect the bulk-dominated high-temperature law $\sigma_{yy} \propto 1/T$.

To conclude, the crossover temperature separating the low-temperature regime $\sigma_{zz} \propto 1/T^5$ from the high-temperature regime $\sigma_{zz} \propto 1/T$ is set by $T_{\text{BG}}^{(b)}$ for thick slabs ($L \gg L_z$), and by T_{BG} for thin slabs. Importantly, the intermediate temperature window with $1/T^2$ scaling found for σ_{yy} is *not* expected for σ_{zz} anymore.

C. Numerical solution

We now turn to the numerical solution of the coupled Boltzmann equations for the bulk and arc distribution functions $\varphi_{\mathbf{k}}^{(b)}$ and $\varphi_{\mathbf{k}_\parallel}^{(s)}$, respectively, for an electric field along \hat{y} or \hat{z} . Using the linearized Boltzmann equations in the quasi-elastic approximation, for fixed energy ε , we need to solve a set of Fredholm integral equations of the second kind, see Eqs. (3.16) and (3.17). For a numerical solution, we discretize those equations on a momentum-space grid of small linear step-size δ_k such that integrals over momenta become Riemann sums. At given energy ε , the coupled Boltzmann equations are thereby written as non-singular matrix inversion problem which can be numerically solved by standard routines. The conductivities σ_{yy} and σ_{zz} then follow by evaluating the energy integrals in Eq. (3.18) as Riemann sums as well. Our numerical results include the effects of all phonon modes, where convergence with respect to the step-size δ_k is typically achieved for $\delta_k \lesssim 0.002 k_W$. Below we use the conductivity reference scale

$$\sigma_0 = \frac{e^2}{2\pi\hbar} \frac{v k_W^2}{\Gamma_0}, \quad (5.13)$$

where Γ_0 in Eq. (3.25) encodes the electron-phonon coupling. While we study small μ to access the regime $T_{\text{BG}}^{(b)} \ll T \ll T_{\text{BG}}$, it is worth mentioning that the approximations behind our formalism (e.g., $T \ll \mu$) exclude the limit of extremely small μ .

Figure 5 illustrates the temperature dependence of σ_{yy} and of the ratio σ_{yy}/σ_{zz} for different boundary angles α , assuming a fixed slab width $k_W L = 1000$ and chemical potential $\mu = 0.08 v k_W$. The results for σ_{yy} in Fig. 5(a) clearly show the high-temperature $1/T$ scaling and the low-temperature $1/T^5$ law. From Eq. (5.6), we observe that the slab width taken in Fig. 5 is of the same order as the crossover length L_y . Nonetheless, our results for σ_{yy} are consistent with $1/T^2$ scaling at intermediate temperatures.

The effects of changing the boundary parameter α are best studied by using the ratio σ_{yy}/σ_{zz} , see Fig. 5(b). In

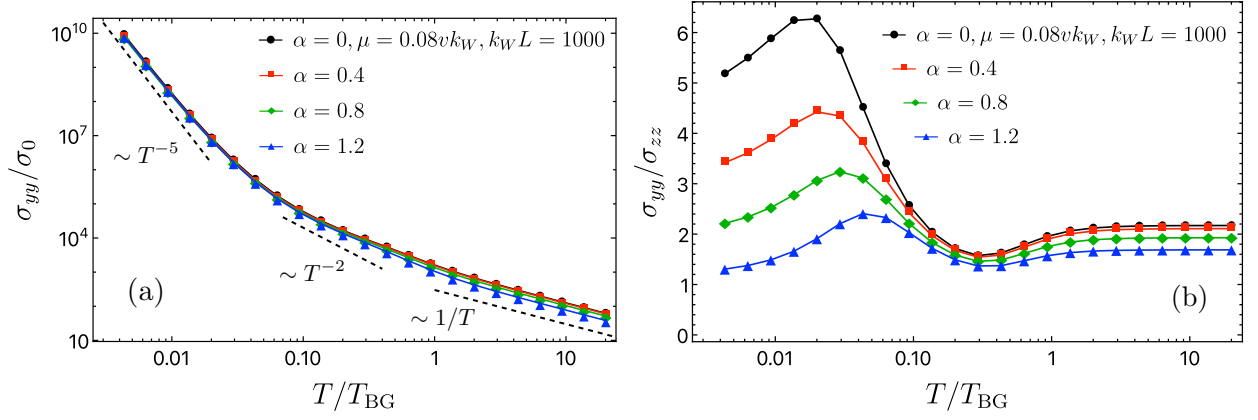


Figure 5. Temperature dependence of the conductivities σ_{yy} and σ_{zz} for different values of the boundary angle α . We take $k_W L = 1000$, and $\mu = 0.08vk_W$, where $T_{BG}^{(b)}/T_{BG} = 0.16$ and $T'_{BG}/T_{BG} \approx 0.29$. The data points have been obtained by numerical solution of the Boltzmann equation; curves are guides to the eye only. Panel (a) shows σ_{yy} in units of σ_0 , see Eq. (5.13), vs T/T_{BG} on a double-logarithmic scale. Straight dashed lines indicate the quoted power laws. Panel (b) shows σ_{yy}/σ_{zz} vs T/T_{BG} for the same parameters on a semi-logarithmic scale.

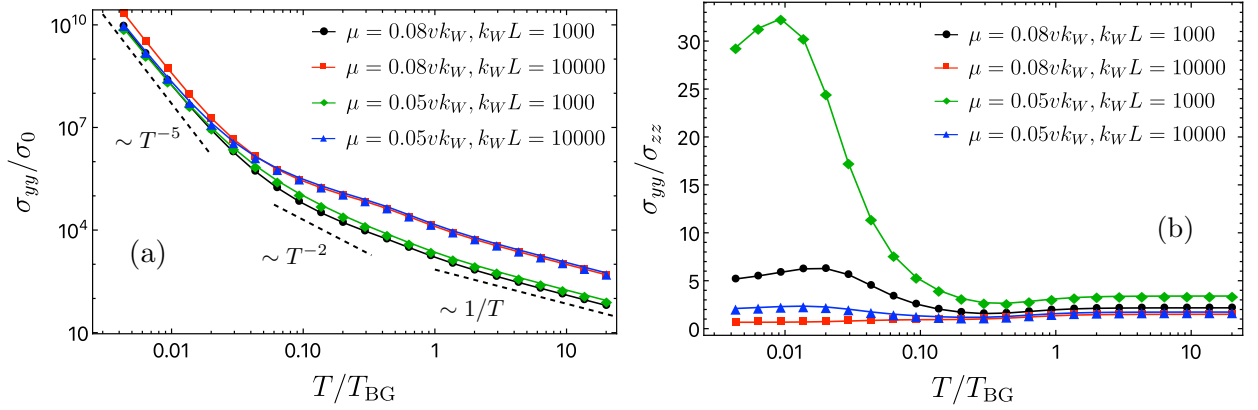


Figure 6. Temperature dependence of σ_{yy} and σ_{zz} as in Fig. 5 but for fixed boundary angle $\alpha = 0$ and with $\mu/vk_W \in (0.05, 0.08)$ and $k_W L \in (1000, 10000)$. Panel (a) shows σ_{yy}/σ_0 vs T/T_{BG} on double-logarithmic scales. Panel (b) shows σ_{yy}/σ_{zz} vs T/T_{BG} for the same parameters on a semi-logarithmic scale.

a bulk-dominated case with chemical potential near the nodal points, this ratio is expected to be close to unity. We observe from Fig. 5(b) that for these parameters, in particular for small α , the low-temperature ratio is significantly larger than unity. For instance, the conductivity along the chiral direction is larger by a factor ≈ 5 for $\alpha = 0$ and low temperatures. (We recall that $\alpha = 0$ corresponds to straight Fermi arc curves connecting the Weyl node projections in reciprocal space.) Chirality effects are then most pronounced for $\alpha = 0$, and upon increasing α , the conductivity ratio decreases and approaches values near unity, i.e., the chirality-induced anisotropy of the conductivities is washed out. We emphasize that a strong dependence on the boundary parameter α represents direct evidence for surface-dominated transport in the slab geometry.

Both at very low, $T \ll T_{BG}^{(b)}$, and at high, $T \gg T_{BG}$, temperatures, the conductivities σ_{yy} and σ_{zz} share the same power-law scaling with temperature. Up to sub-

leading terms, their ratio therefore becomes independent of T . We observe from Fig. 5(b) that the intermediate temperature regime is more interesting. Noting that for the parameters in Fig. 5, we have $L \approx L_y$ but $L \ll L_z$, see Eqs. (5.6) and (5.12), the rapid increase of σ_{yy}/σ_{zz} upon lowering temperature within this regime is in accordance with the qualitative considerations in Secs. V A and V B.

Figure 6 shows results at fixed boundary angle $\alpha = 0$. We here investigate what happens when the slab width L and/or the chemical potential μ are changed. We first note that the results for σ_{yy} in Fig. 6(a) show a qualitative difference for $k_W L = 1000$ and $k_W L = 10000$. In the latter case, we have $L \gg L_y$ for all temperatures $T_{BG}^{(b)} \ll T \ll T_{BG}$, and there is little room for an intermediate $1/T^2$ scaling law anymore. Indeed, our numerical results point towards a direct crossover from the $1/T^5$ to the $1/T$ scaling around $T \sim T_{BG}^{(b)}$. The ratio σ_{yy}/σ_{zz} in

Fig. 6(b) now reaches values ≈ 30 for $\mu = 0.05vk_W$ and $\alpha = 0$ with the same slab width as in Fig. 5. By decreasing the chemical potential, the relative importance of the Fermi arc contribution thus has increased. Similarly, for decreasing slab width, one gets a larger ratio σ_{yy}/σ_{zz} . We note that for $k_W L = 10000$ and $\mu = 0.08vk_W$, this ratio is already close to unity for all studied temperatures. Transport is then essentially isotropic as expected in the bulk-dominated case with small μ .

Our numerical results show that chirality effects associated with Fermi-arc surface states are most pronounced for small α (corresponding to straight Fermi arcs), for small to intermediate slab width (i.e., $L \ll L_y$ in Eq. (5.6)), and for small values of the chemical potential (where the bulk DoS is very small and bulk contributions to the conductivity are suppressed). We conclude that the numerical solution of the Boltzmann equation is consistent with the qualitative considerations in Secs. V A and V B. These results also suggest that a convenient way for extracting information about chirality consists of measuring the ratio of conductivities along perpendicular directions (such as \hat{y} and \hat{z}). This ratio will be maximized if the axis with the larger conductivity is parallel to the chiral direction.

VI. CONCLUSIONS AND OUTLOOK

In this paper, we have formulated and studied a low-energy theory of WSMs coupled to acoustic phonons, focusing on the quasiparticle decay rate of Fermi-arc surface states and on transport in a slab geometry. While in general the shape of the Fermi arcs in the surface Brillouin zone is non-universal, the phenomenological boundary angle α has allowed us to include such features and their impact on transport observables and on the quasiparticle decay rate. We predict transport signatures of chirality from the dependence of the conductivity tensor on key parameters, e.g., on temperature, slab width, or chemical potential. Similarly, our predictions for the quasiparticle decay rate may be tested by ARPES or STM experiments.

Experimental reality is inevitably more complex than our theory in several regards. Let us here point towards just a few of these complications, which also provide interesting perspectives for future work. (i) In known WSM materials, the band structure is more complicated than assumed in our work, usually featuring several pairs of Weyl nodes and several arcs at a given surface. Our analysis could be extended to account, e.g., for multiple arcs and the resulting scattering of surface electrons between different arc states. (ii) Disorder is typically present in available samples. We have assumed that phonon scattering dominates over disorder effects. The interplay of disorder and electron-phonon interaction effects, as well as the extension of our theory to diffusive transport along

the transverse direction and/or the inclusion of external magnetic fields remain to be addressed. (iii) The relevant acoustic phonon modes and their coupling to electrons may differ from our model. We leave studies of more general phonon models and other types of electron-phonon coupling to future work. (iv) It will be interesting to also study the effects of Coulomb interactions on the temperature-dependent decay rates and resistivities. We expect that different power laws will govern these quantities in comparison to those reported here for electron-phonon interactions.

Despite of the above potential complications, on a qualitative level our key predictions are expected to be robust, especially when they are tied to the topological nature of the Fermi surface. In particular, the various power-law or activated temperature dependences of arc-arc and arc-bulk scattering rates in the respective parameter regimes (as reported in Sec. IV) only rely on the linearity of the acoustic phonon dispersion at long wavelengths and on the existence of an arc-bulk activation gap. The latter, with its strong dependence on the geometric arc shape, is a direct consequence of energy-momentum conservation. Similarly, the chirality-induced anisotropy of the conductivity tensor in thin slabs (at low temperatures and chemical potential near the nodal points) and the intermediate $1/T^2$ scaling regime for transport along the chiral direction should allow for transport signatures of chirality. We are confident that experimental progress will soon lead to the observation of such phenomena in Weyl semimetals.

ACKNOWLEDGMENTS

We wish to thank M. Breitzkreiz and M. Burrello for discussions. We acknowledge funding by the Deutsche Forschungsgemeinschaft (DFG, German Research Foundation) under Projektnummer 277101999 - TRR 183 (project A02) and Grant No. EG 96/12-1, as well as within Germany's Excellence Strategy-Cluster of Excellence "Matter and Light for Quantum Computing" (ML4Q), EXC 2004/1-390534769. We also acknowledge funding by the Brazilian ministries MEC and MCTI and by CNPq.

Appendix A: Phonon modes

In this Appendix, we provide details about the phonon modes discussed in Sec. II B. To find an expression for the phonon reflection amplitudes s^\pm , we require that the displacement field (2.31) satisfies the boundary condition (2.26). This gives the equations

$$\begin{aligned}
(1 + s_{q_x, \mathbf{q}_{\parallel}}^{(l,l)\pm}) \frac{c_l^2(q_{\parallel}^2 + q_x^{(l,l)2}) - 2c_t^2 q_{\parallel}^2}{2c_t^2 \sqrt{q_{\parallel}^2 + q_x^{(l,l)2}}} &= \pm i s_{q_x, \mathbf{q}_{\parallel}}^{(t,l)\pm} \frac{q_x^{(t,l)} q_{\parallel}}{\sqrt{q_{\parallel}^2 + q_x^{(t,l)2}}}, \\
-i s_{q_x, \mathbf{q}_{\parallel}}^{(l,t)\pm} \frac{c_l^2(q_{\parallel}^2 + q_x^{(l,t)2}) - 2c_t^2 q_{\parallel}^2}{2c_t^2 \sqrt{q_{\parallel}^2 + q_x^{(l,t)2}}} &= \pm (s_{q_x, \mathbf{q}_{\parallel}}^{(t,t)\pm} - 1) \frac{q_x^{(t,t)} q_{\parallel}}{\sqrt{q_{\parallel}^2 + q_x^{(t,t)2}}}, \\
(1 + s_{q_x, \mathbf{q}_{\parallel}}^{(t,t)\pm}) \frac{q_{\parallel}^2 - q_x^{(t,t)2}}{2\sqrt{q_{\parallel}^2 + q_x^{(t,t)2}}} &= \mp i s_{q_x, \mathbf{q}_{\parallel}}^{(l,t)\pm} \frac{q_x^{(l,t)} q_{\parallel}}{\sqrt{q_{\parallel}^2 + q_x^{(l,t)2}}}, \\
i s_{q_x, \mathbf{q}_{\parallel}}^{(t,l)\pm} \frac{q_{\parallel}^2 - q_x^{(t,l)2}}{2\sqrt{q_{\parallel}^2 + q_x^{(t,l)2}}} &= \pm (s_{q_x, \mathbf{q}_{\parallel}}^{(l,l)\pm} - 1) \frac{q_x^{(l,l)} q_{\parallel}}{\sqrt{q_{\parallel}^2 + q_x^{(l,l)2}}}.
\end{aligned} \tag{A1}$$

For the bulk modes, the coefficients $s_{q_x, \mathbf{q}_{\parallel}}^{(\lambda', \lambda)\pm}$ are dimensionless numbers that depend on the ratio q_x/q_{\parallel} and the mode indices λ' and λ only. We find

$$\begin{aligned}
s_{q_x, \mathbf{q}_{\parallel}}^{(ll)\pm} &= -\frac{\Omega^4 - 4c_t^2 \Omega^2 q_{\parallel}^2 + 4c_t^4 q_{\parallel}^2 (q_{\parallel}^2 - q_x q_x^{(t,l)})}{\Omega^4 - 4c_t^2 \Omega^2 q_{\parallel}^2 + 4c_t^4 q_{\parallel}^2 (q_{\parallel}^2 + q_x q_x^{(t,l)})}, \\
s_{q_x, \mathbf{q}_{\parallel}}^{(tl)\pm} &= \mp i \frac{4c_l c_t q_{\parallel} q_x (\Omega^2 - 2c_t^2 q_{\parallel}^2)}{\Omega^4 - 4c_t^2 \Omega^2 q_{\parallel}^2 + 4c_t^4 q_{\parallel}^2 (q_{\parallel}^2 + q_x q_x^{(t,l)})}, \\
s_{q_x, \mathbf{q}_{\parallel}}^{(lt)\pm} &= \mp i \frac{4c_t^3 q_{\parallel} q_x (\Omega^2 - 2c_t^2 q_{\parallel}^2)/c_l}{\Omega^4 - 4c_t^2 \Omega^2 q_{\parallel}^2 + 4c_t^4 q_{\parallel}^2 (q_{\parallel}^2 + q_x q_x^{(t,l)})}, \\
s_{q_x, \mathbf{q}_{\parallel}}^{(tt)\pm} &= -\frac{\Omega^4 - 4c_t^2 \Omega^2 q_{\parallel}^2 + 4c_t^4 q_{\parallel}^2 (q_{\parallel}^2 - q_x q_x^{(l,t)})}{\Omega^4 - 4c_t^2 \Omega^2 q_{\parallel}^2 + 4c_t^4 q_{\parallel}^2 (q_{\parallel}^2 + q_x q_x^{(l,t)})},
\end{aligned} \tag{A2}$$

where we recall that the phonon frequency is given by $\Omega = c_{\lambda} \sqrt{q_x^2 + q_{\parallel}^2}$. For $\Omega > q_{\parallel} c_{\lambda}$, we have

$$c_{\lambda'} q_x^{(\lambda', \lambda)} = \sqrt{\Omega^2 - c_{\lambda'}^2 q_{\parallel}^2}. \tag{A3}$$

Similarly, for $\Omega < q_{\parallel} c_{\lambda}$,

$$c_{\lambda'} q_x^{(\lambda', \lambda)} = i \sqrt{c_{\lambda'}^2 q_{\parallel}^2 - \Omega^2}. \tag{A4}$$

The coefficient $s_{q_x, \mathbf{q}_{\parallel}}^{(ll)\pm}$ is real while $s_{q_x, \mathbf{q}_{\parallel}}^{(tl)\pm}$ is imaginary. They satisfy the flux conservation condition

$$c_l^2 q_x |s_{q_x, \mathbf{q}_{\parallel}}^{(ll)\pm}|^2 + c_t^2 q_x^{(l,t)} |s_{q_x, \mathbf{q}_{\parallel}}^{(tl)\pm}|^2 = c_l^2 q_x. \tag{A5}$$

The coefficients $s_{q_x, \mathbf{q}_{\parallel}}^{(tt)\pm}$ and $s_{q_x, \mathbf{q}_{\parallel}}^{(lt)\pm}$ are respectively real and imaginary for $\Omega > c_l q_{\parallel}$ (because $q_x^{(l,t)}$ is real for these frequencies). In that case, they satisfy the flux conservation condition

$$c_t^2 q_x |s_{q_x, \mathbf{q}_{\parallel}}^{(tt)\pm}|^2 + c_l^2 q_x^{(l,t)} |s_{q_x, \mathbf{q}_{\parallel}}^{(lt)\pm}|^2 = c_t^2 q_x.$$

For $c_t q_{\parallel} < \Omega < c_l q_{\parallel}$, the quantity $q_x^{(l,t)}$ is imaginary, so that the coefficients $s_{q_x, \mathbf{q}_{\parallel}}^{(tt)\pm}$ and $s_{q_x, \mathbf{q}_{\parallel}}^{(lt)\pm}$ are complex and satisfy the unitarity condition

$$|s_{q_x, \mathbf{q}_{\parallel}}^{(tt)\pm}|^2 = 1. \tag{A6}$$

The same set of equations, but without the inhomogeneous terms determine the frequency $\Omega_{\mathbf{q}_{\parallel}}^{(R)}$ and the coefficients $s_{\mathbf{q}_{\parallel}}^{(l,R)\pm}$ and $s_{\mathbf{q}_{\parallel}}^{(t,R)\pm}$ of the Rayleigh surface modes. In this case, one has $\Omega < c_t q_{\parallel}$ and the transverse wavenumbers $q_x^{(l,R)}$ and $q_x^{(t,R)}$ are imaginary,

$$c_{\lambda} q_x^{(\lambda, R)} = i \sqrt{c_{\lambda}^2 q_{\parallel}^2 - \Omega_{\mathbf{q}_{\parallel}}^{(R)2}}.$$

The frequency $\Omega_{\mathbf{q}_{\parallel}}^{(R)}$ and the coefficients $s_{\mathbf{q}_{\parallel}}^{(l,R)\pm}$ and $s_{\mathbf{q}_{\parallel}}^{(t,R)\pm}$ satisfy the equation

$$\Omega_{\mathbf{q}_{\parallel}}^{(R)4} - 4c_t^2 \Omega_{\mathbf{q}_{\parallel}}^{(R)2} q_{\parallel}^2 + 4c_t^4 q_{\parallel}^2 (q_{\parallel}^2 + q_x^{(l,R)} q_x^{(t,R)}) = 0, \tag{A7}$$

from which the velocity c_R of the Rayleigh modes can be determined,

$$\Omega_{\mathbf{q}_{\parallel}}^{(R)} = c_R q_{\parallel}, \tag{A8}$$

with $c_R < c_t < c_l$. The ratio c_R/c_l depends on the quotient c_l/c_t of longitudinal and transverse sound velocities only. To find the coefficients $s_{\mathbf{q}_{\parallel}}^{(l,R)\pm}$ and $s_{\mathbf{q}_{\parallel}}^{(t,R)\pm}$, we write

$$s_{\mathbf{q}_{\parallel}}^{(l,R)\pm} = \xi^{(l)} \sqrt{q_{\parallel}}, \quad s_{\mathbf{q}_{\parallel}}^{(t,R)\pm} = \pm \xi^{(t)} \sqrt{q_{\parallel}}, \tag{A9}$$

with $\xi^{(l)}$ real and positive and $\xi^{(t)}$ real. (The factors $\sqrt{q_{\parallel}}$ are necessary for normalization.) To determine the

dimensionless numbers $\xi^{(l)}$ and $\xi^{(t)}$, we note that their ratio follows from Eq. (A1) (without the inhomogeneous terms),

$$\begin{aligned}\frac{\xi^{(l)}}{\xi^{(t)}} &= \frac{2c_t^2 \sqrt{c_t^2 - c_R^2}}{c_l(2c_t^2 - c_R^2)} \\ &= \frac{2c_t^2 - c_R^2}{2c_t \sqrt{c_t^2 - c_R^2}},\end{aligned}\quad (\text{A10})$$

where the second equality makes use of Eq. (A7). Their magnitude can then be obtained from the normalization condition of the phonon mode, which gives

$$\begin{aligned}c_R^2 &= \xi^{(l)2} \frac{c_l(2c_l^2 - c_R^2)}{2\sqrt{c_l^2 - c_R^2}} + \xi^{(t)2} \frac{c_t(2c_t^2 - c_R^2)}{2\sqrt{c_t^2 - c_R^2}} \\ &\quad - 2\xi^{(l)}\xi^{(t)}c_l c_t.\end{aligned}\quad (\text{A11})$$

Although algebraic expressions for c_R , $\xi^{(l)}$ and $\xi^{(t)}$ can be obtained, these expressions are not useful for further analytical calculations, and we will work with the dimensionless coefficients c_R/c_l , $\xi^{(l)}$, and $\xi^{(t)}$ instead. For example, for $c_t/c_l = 0.571$, we obtain the numerical values $c_R/c_l \simeq 0.526$, $\xi^{(l)} \simeq 0.464$, and $\xi^{(t)}/\xi^{(l)} \simeq 2.583$.

Appendix B: Electron-phonon matrix elements for arc-arc and arc-bulk scattering

Using that the coefficients $s_{q_x, q_\parallel}^{(\lambda', \lambda)\pm}$ depend on q_x and on the magnitude $q_\parallel = |\mathbf{q}_\parallel|$ only, we may write the electron-phonon Hamiltonian near the interface at $x = \pm L/2$ as

$$\begin{aligned}H_{\text{ep}} &= i \frac{g_0}{c_l} \sum_{\lambda} \int_0^\infty dq_x \int d\mathbf{q}_\parallel \sqrt{\frac{\Omega_{\mathbf{q}}^{(\lambda)}}{2\rho_M}} e^{i\mathbf{q}_\parallel \cdot \mathbf{r}_\parallel} (e^{\pm i q_x x} \delta_{\lambda, l} + s_{q_x, q_\parallel}^{(l, \lambda)\pm} e^{\mp i q_x^{(l, \lambda)} x}) (a_{q_x, \mathbf{q}_\parallel}^{(\lambda)\pm, \text{in}} - a_{q_x, -\mathbf{q}_\parallel}^{(\lambda)\pm, \text{out}\dagger}) \\ &\quad + i \frac{g_0}{c_l} \int d\mathbf{q}_\parallel \sqrt{\frac{\Omega_{\mathbf{q}_\parallel}^{(R)}}{2\rho_M}} e^{i\mathbf{q}_\parallel \cdot \mathbf{r}_\parallel} s_{q_\parallel}^{(l, R)\pm} e^{\mp i q_x^{(l, R)} x} (a_{\mathbf{q}_\parallel}^{(R)\pm} - a_{-\mathbf{q}_\parallel}^{(R)\pm\dagger}).\end{aligned}\quad (\text{B1})$$

Taking the electron wavefunction from Eq. (2.14), we find that the arc-arc electron-phonon matrix elements of Eq. (2.41) are

$$\mathcal{G}_{\mathbf{k}'_\parallel, \mathbf{k}_\parallel, q_x}^{(ss\lambda)\pm} = i \frac{g_0}{c_l} \sqrt{\frac{2\Omega_{\mathbf{q}}^{(\lambda)} \kappa_\pm(\mathbf{k}_\parallel) \kappa_\pm(\mathbf{k}'_\parallel)}{\rho_M}} \left[\frac{\delta_{\lambda, l}}{\kappa_\pm(\mathbf{k}'_\parallel) + \kappa_\pm(\mathbf{k}_\parallel) + i q_x^{(l, \lambda)}} + \frac{s_{q_x, q_\parallel}^{(l, \lambda)\pm}}{\kappa_\pm(\mathbf{k}'_\parallel) + \kappa_\pm(\mathbf{k}_\parallel) - i q_x^{(l, \lambda)}} \right], \quad (\text{B2})$$

$$\mathcal{G}_{\mathbf{k}'_\parallel, \mathbf{k}_\parallel}^{(ssR)\pm} = i \frac{g_0}{c_l} \sqrt{\frac{2\Omega_{\mathbf{q}_\parallel}^{(R)} \kappa_\pm(\mathbf{k}_\parallel) \kappa_\pm(\mathbf{k}'_\parallel)}{\rho_M}} \frac{s_{q_\parallel}^{(l, R)\pm}}{\kappa_\pm(\mathbf{k}'_\parallel) + \kappa_\pm(\mathbf{k}_\parallel) - i q_x^{(l, R)}}, \quad (\text{B3})$$

where $\mathbf{q}_\parallel = \mathbf{k}'_\parallel - \mathbf{k}_\parallel$. Similarly, using Eq. (2.12) for the electronic bulk states, with the reflection amplitudes $r_{k_x, \mathbf{k}_\parallel}^\pm$ in Eq. (2.13), and defining

$$r_{k_x, \mathbf{k}_\parallel}'^\pm = \frac{\langle \xi_\mp(-\alpha) | \xi_{(\pm k_x, \mathbf{k}_\parallel)} \rangle}{\langle \xi_\mp(-\alpha) | \xi_{(\mp k_x, \mathbf{k}_\parallel)} \rangle}, \quad (\text{B4})$$

we find that the arc-bulk matrix elements are

$$\begin{aligned} \mathcal{G}_{\mathbf{k}'_{\parallel}, \mathbf{k}, q_x}^{(sb\lambda)\pm} &= i \frac{g_0}{c_l} \langle \xi_{\mp}(-\alpha) | \xi_{(\mp k_x, \mathbf{k}_{\parallel})} \rangle \sqrt{\frac{\Omega_{\mathbf{q}}^{(\lambda)} \kappa_{\pm}(\mathbf{k}'_{\parallel})}{\rho_M}} \\ &\times \left[\delta_{\lambda, l} \left(\frac{r'_{k_x, \mathbf{k}_{\parallel}}^{\pm}}{\kappa_{\pm}(\mathbf{k}'_{\parallel}) + i k_x + i q_x^{(l, \lambda)}} - \frac{r_{k_x, \mathbf{k}_{\parallel}}^{\pm}}{\kappa_{\pm}(\mathbf{k}'_{\parallel}) - i k_x + i q_x^{(l, \lambda)}} \right) \right. \\ &\left. + s_{q_x, \mathbf{q}_{\parallel}}^{(l, \lambda)\pm} \left(\frac{r'_{k_x, \mathbf{k}_{\parallel}}^{\pm}}{\kappa_{\pm}(\mathbf{k}'_{\parallel}) + i k_x - i q_x^{(l, \lambda)}} - \frac{r_{k_x, \mathbf{k}_{\parallel}}^{\pm}}{\kappa_{\pm}(\mathbf{k}'_{\parallel}) - i k_x - i q_x^{(l, \lambda)}} \right) \right], \end{aligned} \quad (\text{B5})$$

$$\begin{aligned} \mathcal{G}_{\mathbf{k}'_{\parallel}, \mathbf{k}}^{(sbR)\pm} &= i \frac{g_0}{c_l} \langle \xi_{\mp}(-\alpha) | \xi_{(\mp k_x, \mathbf{k}_{\parallel})} \rangle \sqrt{\frac{\Omega_{\mathbf{q}_{\parallel}}^{(R)} \kappa_{\pm}(\mathbf{k}'_{\parallel})}{\rho_M}} \\ &\times s_{q_{\parallel}}^{(l, R)\pm} \left(\frac{r'_{k_x, \mathbf{k}_{\parallel}}^{\pm}}{\kappa_{\pm}(\mathbf{k}'_{\parallel}) + i k_x - i q_x^{(l, R)}} - \frac{r_{k_x, \mathbf{k}_{\parallel}}^{\pm}}{\kappa_{\pm}(\mathbf{k}'_{\parallel}) - i k_x - i q_x^{(l, R)}} \right), \end{aligned} \quad (\text{B6})$$

and

$$\begin{aligned} \mathcal{G}_{\mathbf{k}'_{\parallel}, \mathbf{k}_{\parallel}, q_x}^{(bs\lambda)\pm} &= -r_{k'_x, \mathbf{k}'_{\parallel}}^{\pm*} \mathcal{G}_{\mathbf{k}_{\parallel}, \mathbf{k}', q_x}^{(sb\lambda)\pm}, \\ \mathcal{G}_{\mathbf{k}', \mathbf{k}_{\parallel}}^{(bsR)\pm} &= -r_{k'_x, \mathbf{k}'_{\parallel}}^{\pm*} \mathcal{G}_{\mathbf{k}_{\parallel}, \mathbf{k}'}^{(sbR)\pm}. \end{aligned} \quad (\text{B7})$$

The latter two expressions can be verified using the identities $\langle \xi_{\mp}(-\alpha) | \xi_{(k_x, \mathbf{k}_{\parallel})} \rangle = \langle \xi_{(-k_x, \mathbf{k}_{\parallel})} | \xi_{\mp}(-\alpha) \rangle$ and $|r_{k_x, \mathbf{k}_{\parallel}}^{\pm}|^2 = 1$. One further has

$$|\langle \xi_{\mp}(-\alpha) | \xi_{(\mp k_x, \mathbf{k}_{\parallel})} \rangle|^2 = \frac{1}{2} - \frac{[(\varepsilon + m(k_z))^2 - v^2(k_x^2 + k_y^2)] \sin \alpha \mp 2(\varepsilon + m(k_z)) v k_y \cos \alpha}{2[(\varepsilon + m(k_z))^2 + v^2(k_x^2 + k_y^2)]}. \quad (\text{B8})$$

We next provide matrix elements of the electron-phonon interaction. In analogy to the arc-bulk matrix element (2.41), the bulk-arc and arc-arc matrix elements are given by

$$\begin{aligned} \langle \Phi_{\mathbf{k}'_{\parallel}}^{(s)\pm} | H_{\text{ep}} | \Phi_{k_x, \mathbf{k}_{\parallel}}^{(b)\pm} \rangle &= \sum_{\lambda} \int_0^{\infty} dq_x \mathcal{G}_{\mathbf{k}'_{\parallel}, \mathbf{k}, q_x}^{(sb\lambda)\pm} \left(a_{q_x, \mathbf{q}_{\parallel}}^{(\lambda)\pm, \text{in}} - a_{q_x, -\mathbf{q}_{\parallel}}^{(\lambda)\pm, \text{out}\dagger} \right) + \mathcal{G}_{\mathbf{k}'_{\parallel}, \mathbf{k}}^{(sbR)\pm} \left(a_{\mathbf{q}_{\parallel}}^{(R)\pm} - a_{-\mathbf{q}_{\parallel}}^{(R)\pm\dagger} \right), \\ \langle \Phi_{\mathbf{k}'_{\parallel}}^{(s)\pm} | H_{\text{ep}} | \Phi_{\mathbf{k}_{\parallel}}^{(s)\pm} \rangle &= \sum_{\lambda} \int_0^{\infty} dq_x \mathcal{G}_{\mathbf{k}'_{\parallel}, \mathbf{k}_{\parallel}, q_x}^{(ss\lambda)\pm} \left(a_{q_x, \mathbf{q}_{\parallel}}^{(\lambda)\pm, \text{in}} - a_{q_x, -\mathbf{q}_{\parallel}}^{(\lambda)\pm, \text{out}\dagger} \right) + \mathcal{G}_{\mathbf{k}'_{\parallel}, \mathbf{k}_{\parallel}}^{(ssR)\pm} \left(a_{\mathbf{q}_{\parallel}}^{(R)\pm} - a_{-\mathbf{q}_{\parallel}}^{(R)\pm\dagger} \right), \end{aligned} \quad (\text{B9})$$

with $\mathbf{q}_{\parallel} = \mathbf{k}'_{\parallel} - \mathbf{k}_{\parallel}$. The corresponding transition rates follow as

$$\begin{aligned} W_{\mathbf{k}'_{\parallel}, \mathbf{k}}^{(sb)\pm} &= 2\pi \sum_{\lambda} \int_0^{\infty} \frac{dq_x}{2\pi} |\mathcal{G}_{\mathbf{k}'_{\parallel}, \mathbf{k}, q_x}^{(sb\lambda)\pm}|^2 \left\{ n_{\text{B}}(\Omega_{\mathbf{q}}^{(\lambda)}) \delta(\varepsilon_{\mathbf{k}'_{\parallel}}^{(s)\pm} - \varepsilon_{\mathbf{k}}^{(b)} - \Omega_{\mathbf{q}}^{(\lambda)}) + [n_{\text{B}}(\Omega_{\mathbf{q}}^{(\lambda)}) + 1] \delta(\varepsilon_{\mathbf{k}'_{\parallel}}^{(s)\pm} - \varepsilon_{\mathbf{k}}^{(b)} + \Omega_{\mathbf{q}}^{(\lambda)}) \right\} \\ &\quad + 2\pi |\mathcal{G}_{\mathbf{k}'_{\parallel}, \mathbf{k}}^{(sbR)\pm}|^2 \left\{ n_{\text{B}}(\Omega_{\mathbf{q}_{\parallel}}^{(R)}) \delta(\varepsilon_{\mathbf{k}'_{\parallel}}^{(s)\pm} - \varepsilon_{\mathbf{k}}^{(b)} - \Omega_{\mathbf{q}_{\parallel}}^{(R)}) + [n_{\text{B}}(\Omega_{\mathbf{q}_{\parallel}}^{(R)}) + 1] \delta(\varepsilon_{\mathbf{k}'_{\parallel}}^{(s)\pm} - \varepsilon_{\mathbf{k}}^{(b)} + \Omega_{\mathbf{q}_{\parallel}}^{(R)}) \right\}, \\ W_{\mathbf{k}'_{\parallel}, \mathbf{k}_{\parallel}}^{(ss)\pm} &= 2\pi \sum_{\lambda} \int_0^{\infty} \frac{dq_x}{2\pi} |\mathcal{G}_{\mathbf{k}'_{\parallel}, \mathbf{k}_{\parallel}, q_x}^{(ss\lambda)\pm}|^2 \left\{ n_{\text{B}}(\Omega_{\mathbf{q}}^{(\lambda)}) \delta(\varepsilon_{\mathbf{k}'_{\parallel}}^{(s)\pm} - \varepsilon_{\mathbf{k}_{\parallel}}^{(s)\pm} - \Omega_{\mathbf{q}}^{(\lambda)}) + [n_{\text{B}}(\Omega_{\mathbf{q}}^{(\lambda)}) + 1] \delta(\varepsilon_{\mathbf{k}'_{\parallel}}^{(s)\pm} - \varepsilon_{\mathbf{k}_{\parallel}}^{(s)\pm} + \Omega_{\mathbf{q}}^{(\lambda)}) \right\} \\ &\quad + 2\pi |\mathcal{G}_{\mathbf{k}'_{\parallel}, \mathbf{k}_{\parallel}}^{(ssR)\pm}|^2 \left\{ n_{\text{B}}(\Omega_{\mathbf{q}_{\parallel}}^{(R)}) \delta(\varepsilon_{\mathbf{k}'_{\parallel}}^{(s)\pm} - \varepsilon_{\mathbf{k}_{\parallel}}^{(s)\pm} - \Omega_{\mathbf{q}_{\parallel}}^{(R)}) + [n_{\text{B}}(\Omega_{\mathbf{q}_{\parallel}}^{(R)}) + 1] \delta(\varepsilon_{\mathbf{k}'_{\parallel}}^{(s)\pm} - \varepsilon_{\mathbf{k}_{\parallel}}^{(s)\pm} + \Omega_{\mathbf{q}_{\parallel}}^{(R)}) \right\}, \end{aligned} \quad (\text{B10})$$

where $\mathbf{q} = (q_x, \mathbf{q}_{\parallel})$.

Appendix C: Collision integrals

In analogy to Eq. (3.4), the collision integrals for bulk-arc and arc-arc scattering are defined as

$$\begin{aligned}\mathcal{I}_{\mathbf{k}}^{(sb)\pm} &= \int \frac{d\mathbf{k}'_{\parallel}}{(2\pi)^2} \left\{ W_{\mathbf{k},\mathbf{k}'_{\parallel}}^{(bs)\pm} f_{\mathbf{k}'_{\parallel}}^{(s)\pm} (1 - f_{\mathbf{k}}^{(b)}) - W_{\mathbf{k}'_{\parallel},\mathbf{k}}^{(sb)\pm} f_{\mathbf{k}}^{(b)} (1 - f_{\mathbf{k}'_{\parallel}}^{(s)\pm}) \right\}, \\ \mathcal{I}_{\mathbf{k}_{\parallel}}^{(ss)\pm} &= \int \frac{d\mathbf{k}'_{\parallel}}{(2\pi)^2} \left\{ W_{\mathbf{k}_{\parallel},\mathbf{k}'_{\parallel}}^{(ss)\pm} f_{\mathbf{k}'_{\parallel}}^{(s)\pm} (1 - f_{\mathbf{k}_{\parallel}}^{(s)\pm}) - W_{\mathbf{k}'_{\parallel},\mathbf{k}_{\parallel}}^{(ss)\pm} f_{\mathbf{k}_{\parallel}}^{(s)\pm} (1 - f_{\mathbf{k}'_{\parallel}}^{(s)\pm}) \right\}.\end{aligned}\quad (\text{C1})$$

For the linearized Boltzmann theory, these collision integrals are in analogy to Eq. (3.12) given by

$$\begin{aligned}\mathcal{J}_{\mathbf{k}}^{(sb)\pm} &= \int \frac{d\mathbf{k}'_{\parallel}}{(2\pi)^2} \mathcal{W}_{\mathbf{k}'_{\parallel},\mathbf{k}}^{(sb)\pm} (\varphi_{\mathbf{k}'_{\parallel}}^{(s)\pm} - \varphi_{\mathbf{k}}^{(b)}), \\ \mathcal{J}_{\mathbf{k}_{\parallel}}^{(ss)\pm} &= \int \frac{d\mathbf{k}'_{\parallel}}{(2\pi)^2} \mathcal{W}_{\mathbf{k}'_{\parallel},\mathbf{k}_{\parallel}}^{(ss)\pm} (\varphi_{\mathbf{k}'_{\parallel}}^{(s)\pm} - \varphi_{\mathbf{k}_{\parallel}}^{(s)\pm}).\end{aligned}\quad (\text{C2})$$

The bulk-arc and the arc-arc kernels appearing in these expressions read

$$\begin{aligned}\mathcal{W}_{\mathbf{k}'_{\parallel},\mathbf{k}}^{(sb)\pm} &= 2\pi \sum_{\lambda=l,t} \int_0^{\infty} \frac{dq_x}{2\pi} |\mathcal{G}_{\mathbf{k}'_{\parallel},\mathbf{k},q_x}^{(sb\lambda)\pm}|^2 \left\{ [n_{\text{B}}(\Omega_{\mathbf{q}}^{(\lambda)}) + n_{\text{F}}(\varepsilon_{\mathbf{k}}^{(b)} + \Omega_{\mathbf{q}}^{(\lambda)})] \delta(\varepsilon_{\mathbf{k}'_{\parallel}}^{(s)\pm} - \varepsilon_{\mathbf{k}}^{(b)} - \Omega_{\mathbf{q}}^{(\lambda)}) \right. \\ &\quad \left. + [n_{\text{B}}(\Omega_{\mathbf{q}}^{(\lambda)}) + 1 - n_{\text{F}}(\varepsilon_{\mathbf{k}}^{(b)} - \Omega_{\mathbf{q}}^{(\lambda)})] \delta(\varepsilon_{\mathbf{k}'_{\parallel}}^{(s)\pm} - \varepsilon_{\mathbf{k}}^{(b)} + \Omega_{\mathbf{q}}^{(\lambda)}) \right\} \\ &\quad + 2\pi |\mathcal{G}_{\mathbf{k}'_{\parallel},\mathbf{k}}^{(ssR)\pm}|^2 \left\{ [n_{\text{B}}(\Omega_{\mathbf{q}_{\parallel}}^{(R)}) + n_{\text{F}}(\varepsilon_{\mathbf{k}}^{(b)} + \Omega_{\mathbf{q}_{\parallel}}^{(R)})] \delta(\varepsilon_{\mathbf{k}'_{\parallel}}^{(s)\pm} - \varepsilon_{\mathbf{k}}^{(b)} - \Omega_{\mathbf{q}_{\parallel}}^{(R)}) \right. \\ &\quad \left. + [n_{\text{B}}(\Omega_{\mathbf{q}_{\parallel}}^{(R)}) + 1 - n_{\text{F}}(\varepsilon_{\mathbf{k}}^{(b)} - \Omega_{\mathbf{q}_{\parallel}}^{(R)})] \delta(\varepsilon_{\mathbf{k}'_{\parallel}}^{(s)\pm} - \varepsilon_{\mathbf{k}}^{(b)} + \Omega_{\mathbf{q}_{\parallel}}^{(R)}) \right\}, \\ \mathcal{W}_{\mathbf{k}'_{\parallel},\mathbf{k}_{\parallel}}^{(ss)\pm} &= 2\pi \sum_{\lambda} \int_0^{\infty} \frac{dq_x}{2\pi} |\mathcal{G}_{\mathbf{k}'_{\parallel},\mathbf{k}_{\parallel},q_x}^{(ss\lambda)\pm}|^2 \left\{ [n_{\text{B}}(\Omega_{\mathbf{q}}^{(\lambda)}) + n_{\text{F}}(\varepsilon_{\mathbf{k}_{\parallel}}^{(s)\pm} + \Omega_{\mathbf{q}}^{(\lambda)})] \delta(\varepsilon_{\mathbf{k}'_{\parallel}}^{(s)\pm} - \varepsilon_{\mathbf{k}_{\parallel}}^{(s)\pm} - \Omega_{\mathbf{q}}^{(\lambda)}) \right. \\ &\quad \left. + [n_{\text{B}}(\Omega_{\mathbf{q}}^{(\lambda)}) + 1 - n_{\text{F}}(\varepsilon_{\mathbf{k}_{\parallel}}^{(s)\pm} - \Omega_{\mathbf{q}}^{(\lambda)})] \delta(\varepsilon_{\mathbf{k}'_{\parallel}}^{(s)\pm} - \varepsilon_{\mathbf{k}_{\parallel}}^{(s)\pm} + \Omega_{\mathbf{q}}^{(\lambda)}) \right\} \\ &\quad + 2\pi |\mathcal{G}_{\mathbf{k}'_{\parallel},\mathbf{k}_{\parallel}}^{(ssR)\pm}|^2 \left\{ [n_{\text{B}}(\Omega_{\mathbf{q}_{\parallel}}^{(R)}) + n_{\text{F}}(\varepsilon_{\mathbf{k}_{\parallel}}^{(s)\pm} + \Omega_{\mathbf{q}_{\parallel}}^{(R)})] \delta(\varepsilon_{\mathbf{k}'_{\parallel}}^{(s)\pm} - \varepsilon_{\mathbf{k}_{\parallel}}^{(s)\pm} - \Omega_{\mathbf{q}_{\parallel}}^{(R)}) \right. \\ &\quad \left. + [n_{\text{B}}(\Omega_{\mathbf{q}_{\parallel}}^{(R)}) + 1 - n_{\text{F}}(\varepsilon_{\mathbf{k}_{\parallel}}^{(s)\pm} - \Omega_{\mathbf{q}_{\parallel}}^{(R)})] \delta(\varepsilon_{\mathbf{k}'_{\parallel}}^{(s)\pm} - \varepsilon_{\mathbf{k}_{\parallel}}^{(s)\pm} + \Omega_{\mathbf{q}_{\parallel}}^{(R)}) \right\}.\end{aligned}\quad (\text{C3})$$

The expressions for the bulk-bulk and for the arc-bulk kernel are specified in Eqs. (3.13) and (3.14), respectively.

We next provide explicit expressions for the collision integrals of the linearized Boltzmann theory. For the sake of simplicity, we here restrict the arc-arc, bulk-arc, and arc-bulk scattering to the contribution from the Rayleigh surface modes. However, the other phonon contributions

to the collision integrals directly follow along similar lines and have been taken into account in our numerical analysis.

The collision integrals $\mathcal{J}_{k_z}^{(ss)\pm}$ for arc-arc scattering and $\mathcal{J}_{k_z}^{(bs)\pm}$ for arc-bulk scattering (omitting the energy argument ε throughout) read

$$\mathcal{J}_{k_z}^{(ss)\pm} = \int \frac{dk'_z}{2\pi} \frac{1}{|v_y^{(s)\pm}(k'_z)|} \frac{4g_0^2 \xi^{(l)2} c_R q_{\parallel}^2 \kappa(k_z) \kappa(k'_z)}{\rho_M c_l^2 [\kappa(k'_z) + \kappa(k_z) + q_{\parallel} \sqrt{1 - (c_R/c_l)^2}]^2} \mathcal{F}(c_R q_{\parallel}) [\varphi_{k'_z}^{(s)\pm} - \varphi_{k_z}^{(s)\pm}], \quad (\text{C4})$$

$$\begin{aligned}\mathcal{J}_{k_z}^{(bs)\pm} &= \int \frac{d\mathbf{k}'_{\parallel}}{(2\pi)^2} \frac{1}{|v_x^{(b)}(\mathbf{k}'_{\parallel})|} \frac{8g_0^2 \xi^{(l)2} q_{\parallel}^2 c_R \kappa(k_z)}{c_l^2 \rho_M |\langle \xi_{\pm}(\alpha) | \xi_{(\mp k'_x, \mathbf{k}'_{\parallel})} \rangle|^2} \left| \text{Im} \frac{\langle \xi_{\mp}(-\alpha) | \xi_{(\pm k'_x, \mathbf{k}'_{\parallel})} \rangle \langle \xi_{\pm}(\alpha) | \xi_{(\mp k'_x, \mathbf{k}'_{\parallel})} \rangle}{\kappa(k_z) + i k'_x + \gamma_R q_{\parallel}} \right|^2 \\ &\quad \times \mathcal{F}(c_R q_{\parallel}) [\varphi_{\mathbf{k}'_{\parallel}}^{(b)} - \varphi_{k_z}^{(s)\pm}],\end{aligned}\quad (\text{C5})$$

where $\xi^{(l)}$ is a dimensionless number, see Eq. (A9)–(A11), c_R the velocity of the Rayleigh mode, $\gamma_R = \sqrt{1 - (c_R/c_l)^2}$, $\kappa(k_z)$ the inverse decay length of Fermi arc states, see Eq. (2.20). The function $\mathcal{F}(\Omega)$ has been defined in Eq. (4.3)

and can be written as

$$\mathcal{F}(\Omega) = \frac{1}{\sinh(\Omega/T)} + \tanh(\Omega/2T) \frac{\cosh[(\varepsilon - \mu)/T] - 1}{\cosh[(\varepsilon - \mu)/T] + \cosh(\Omega/T)}. \quad (\text{C6})$$

In Eq. (C4), $\mathbf{q}_{\parallel} = (k_y^{\pm}(k'_z) - k_y^{\pm}(k_z))\hat{y} + (k'_z - k_z)\hat{z}$, see Eq. (2.19). In Eq. (C5), $\mathbf{q}_{\parallel} = (k'_y - k_y^{\pm}(k_z))\hat{y} + (k'_z - k_z)\hat{z}$ and k'_x is the positive solution of $\varepsilon_{(k'_x, \mathbf{k}'_{\parallel})}^{(b)} = \varepsilon$. Similarly, the collision integral $\mathcal{J}_{\mathbf{k}_{\parallel}}^{(sb)\pm}$ for bulk-arc scattering reads

$$\begin{aligned} \mathcal{J}_{\mathbf{k}_{\parallel}}^{(sb)\pm} &= \int \frac{dk'_z}{2\pi} \frac{1}{|v_y^{(s)\pm}(k'_z)|} \frac{8g_0^2 \xi^{(l)2} q_{\parallel}^2 c_R \kappa(k'_z)}{c_l^2 \rho_M |\langle \xi_{\pm}(\alpha) | \xi_{(\mp k_x, \mathbf{k}_{\parallel})} \rangle|^2} \left| \text{Im} \frac{\langle \xi_{\mp}(-\alpha) | \xi_{(\pm k_x, \mathbf{k}_{\parallel})} \rangle \langle \xi_{\pm}(\alpha) | \xi_{(\mp k_x, \mathbf{k}_{\parallel})} \rangle}{\kappa(k'_z) + ik_x + \gamma_R q_{\parallel}} \right|^2 \\ &\times \mathcal{F}(c_R q_{\parallel}) [\varphi_{k'_z}^{(s)\pm} - \varphi_{\mathbf{k}_{\parallel}}^{(b)}], \end{aligned} \quad (\text{C7})$$

where k_x is the positive solution of $\varepsilon_{(k_x, \mathbf{k}_{\parallel})}^{(b)} = \varepsilon$ and $\mathbf{q}_{\parallel} = (k_y^{\pm}(k'_z) - k_y)\hat{y} + (k'_z - k_z)\hat{z}$. Finally, $\mathcal{J}_{\mathbf{k}_{\parallel}}^{(bb)}$ is given by

$$\mathcal{J}_{\mathbf{k}_{\parallel}}^{(bb)} = \int \frac{d\mathbf{k}'_{\parallel}}{(2\pi)^2} \frac{1}{|v_x^{(b)}(\mathbf{k}'_{\parallel})|} \frac{g_0^2 (q\mathcal{F}(c_l q)) |\langle \xi_{(k'_x, \mathbf{k}'_{\parallel})} | \xi_{(k_x, \mathbf{k}_{\parallel})} \rangle|^2 + \tilde{q}\mathcal{F}(c_l \tilde{q}) |\langle \xi_{(-k'_x, \mathbf{k}'_{\parallel})} | \xi_{(k_x, \mathbf{k}_{\parallel})} \rangle|^2}{2c_l \rho_M} [\varphi_{\mathbf{k}'_{\parallel}}^{(b)} - \varphi_{\mathbf{k}_{\parallel}}^{(b)}], \quad (\text{C8})$$

with k_x and k'_x the positive solutions of $\varepsilon_{(k_x, \mathbf{k}_{\parallel})}^{(b)} = \varepsilon_{(k'_x, \mathbf{k}'_{\parallel})}^{(b)} = \varepsilon$. Moreover, we use $\mathbf{q} = (k'_x - k_x)\hat{x} + \mathbf{k}'_{\parallel} - \mathbf{k}_{\parallel}$ and $\tilde{\mathbf{q}} = (-k'_x - k_x)\hat{x} + \mathbf{k}'_{\parallel} - \mathbf{k}_{\parallel}$.

We finally summarize symmetry relations of the scattering kernels which follow from the inversion symmetry of the problem. For a given energy ε , the integral equations (3.10) and (3.11) are invariant under the replacement $\mathbf{k} \rightarrow -\mathbf{k}$ combined with interchanging the surfaces at $x = \pm L/2$. This gives the symmetry relations

$$\mathcal{W}_{k'_z, k_z}^{(ss)\pm} = \mathcal{W}_{-k'_z, -k_z}^{(ss)\mp} \quad (\text{C9})$$

for the arc-arc kernel. Similarly, the bulk-bulk kernel obeys

$$\mathcal{W}_{\mathbf{k}'_{\parallel}, \mathbf{k}_{\parallel}}^{(bb)} = \mathcal{W}_{-\mathbf{k}'_{\parallel}, -\mathbf{k}_{\parallel}}^{(bb)}. \quad (\text{C10})$$

The bulk-arc and arc-bulk kernels satisfies the relations

$$\begin{aligned} \mathcal{W}_{k'_z, \mathbf{k}_{\parallel}}^{(sb)\pm} &= \mathcal{W}_{-k'_z, -\mathbf{k}_{\parallel}}^{(sb)\mp}, \\ \mathcal{W}_{\mathbf{k}'_{\parallel}, k_z}^{(bs)\pm} &= \mathcal{W}_{-\mathbf{k}'_{\parallel}, -k_z}^{(bs)\mp}. \end{aligned} \quad (\text{C11})$$

Since the velocities appearing on the left-hand side of Eqs. (3.10) and (3.11) are antisymmetric under inversion I , these symmetry relations imply that we may search for a solution of Eqs. (3.16) and (3.17) that satisfies the antisymmetry properties

$$\begin{aligned} \varphi_{\mathbf{k}_{\parallel}}^{(b)} &= -\varphi_{-\mathbf{k}_{\parallel}}^{(b)}, \\ \varphi_{k_z}^{(s)\pm} &= -\varphi_{-k_z}^{(s)\mp}. \end{aligned} \quad (\text{C12})$$

Appendix D: On the arc-bulk rate

Here we outline the derivation of the temperature dependence of the arc-bulk rate for k_z close to the arc

termination at $k_z = \bar{k}_W$, where $\Omega_{\min} \ll T_{\text{BG}}^{(b)}$. The starting point is Eq. (4.13), where we retain only the Rayleigh phonon contribution. We will omit numerical factors of order unity and neglect the differences between the phonon mode velocities, which we will all denote by the symbol c . For the Rayleigh mode we then have $iq_x^{(l)} \sim -q_{\parallel}$. Close to the arc edge, the inverse decay length is

$$\kappa \sim \bar{k}_W(\varepsilon) - k_z \sim \sqrt{\frac{\Omega_{\min} \varepsilon}{cv}}. \quad (\text{D1})$$

The integration domain in Eq. (4.13) is the projection of the bulk states in the (k'_y, k'_z) -plane, that is (in the regime $\varepsilon \ll vk_W$) the disc $k_y'^2 + (k'_z - k_W)^2 \leq \varepsilon^2/v^2$. We use a rotated coordinate system (k'_1, k'_2) with the origin on the boundary of the domain at the point closest to the initial arc momentum, so that the domain is parameterized as $0 < k'_1 < 2\varepsilon/v$, $|k'_2| \leq \sqrt{\varepsilon^2/v^2 - (\varepsilon/v - k'_1)^2}$. In this frame, the transferred phonon momentum is

$$q_{\parallel} \sim \sqrt{(k'_1 + \Omega_{\min})^2 + k_2'^2}, \quad (\text{D2})$$

while the transverse momentum k_x and the velocity v_x of the final-state bulk electron are

$$k_x \sim \sqrt{\frac{k_1' \varepsilon}{v}}, \quad v_x \sim v \sqrt{\frac{vk_1'}{\varepsilon}}. \quad (\text{D3})$$

We next estimate the matrix element $\mathcal{G}_{\mathbf{k}', \mathbf{k}_{\parallel}}^{bsR}$. We first observe that at $k'_1 = 0$, one has $k_x = 0$, hence the reflection amplitudes $r_{k_x, \mathbf{k}'_{\parallel}} = r'_{k_x, \mathbf{k}'_{\parallel}} = 1$. From Eqs. (B6) and (B7) we then see that the matrix element vanishes at the boundary of the projection of the bulk states. Upon

moving away from the boundary, the difference of the two fractions in Eq. (B6) becomes nonzero. It becomes nonzero because the denominators are different once k_x is nonzero, and because $r_{k_x, \mathbf{k}'_{\parallel}}$ and $r'_{k_x, \mathbf{k}'_{\parallel}}$ are no longer equal. Indeed, to linear order in k_x ,

$$r_{k_x, \mathbf{k}'_{\parallel}} \sim (r_{k_x, \mathbf{k}'_{\parallel}})^* \sim 1 + i \frac{v k_x}{\varepsilon}. \quad (\text{D4})$$

We first consider the case $\Omega_{\min} \ll T$. The integrand is sharply peaked for small k'_1 , but the main contribution to the integral comes from $k'_1, |k'_2| \lesssim \min(T/c, \varepsilon/v)$. The integral can be estimated by setting $k'_1, |k'_2| \sim \min(T/c, \varepsilon/v)$ in the integrand and multiplying by a factor $\sim \min(T/c, \varepsilon/v)^2$ to account for the integration volume. Then for $\Omega_{\min} \ll T_{\text{BG}}^{(b)} \ll T$, we have $T/c \gg \varepsilon/v$ and we find

$$\begin{aligned} \Gamma_{\mathbf{k}_{\parallel}}^{(bs)} &\sim \frac{g_0^2}{vc\rho_M} (\varepsilon/v)^2 \sqrt{\frac{\Omega_{\min}\varepsilon}{cv}} (\varepsilon/v)^2 \frac{Tv}{c\varepsilon} \frac{v^2}{\varepsilon^2} \\ &\sim \Gamma_0 \frac{T\Omega_{\min}^{1/2} T_{\text{BG}}^{(b)3/2}}{T_{\text{BG}}^3}. \end{aligned} \quad (\text{D6})$$

Which of the two mechanisms dominates depends on the relative magnitude of $\kappa + q_{\parallel}$ and ε/v . For $\Omega_{\min} \ll T_{\text{BG}}^{(b)}$, the estimate (D1) implies $\kappa \ll \varepsilon/v$. Since the maximum value of q_{\parallel} is of order ε/v , we conclude that we may safely restrict ourselves to the k_x -dependence arising from the k_x term in the denominators and approximate $r_{k_x, \mathbf{k}'_{\parallel}} \approx r'_{k_x, \mathbf{k}'_{\parallel}} \approx 1$. Combining all these estimates, we obtain

$$\Gamma_{\mathbf{k}_{\parallel}}^{(bs)} \sim \frac{g_0^2}{vc\rho_M} \int_0^{\varepsilon/v} dk'_1 \int_{-\varepsilon/v}^{\varepsilon/v} dk'_2 \frac{\kappa q_{\parallel}^2}{\sinh(cq_{\parallel}/T)} \sqrt{\frac{\varepsilon}{vk'_1}} \frac{k_x^2}{((\kappa + q_{\parallel})^2 + k_x^2)^2}. \quad (\text{D5})$$

Similarly, for $\Omega_{\min} \ll T \ll T_{\text{BG}}^{(b)}$, we have $T/c \ll \varepsilon/v$ and we get

$$\begin{aligned} \Gamma_{\mathbf{k}_{\parallel}}^{(bs)} &\sim \frac{g_0^2}{vc\rho_M} (T/c)^2 \sqrt{\frac{\Omega_{\min}\varepsilon}{cv}} (T/c)^2 \sqrt{\frac{c\varepsilon}{vT}} \frac{cv}{T\varepsilon} \\ &\sim \Gamma_0 \frac{T^{5/2} \Omega_{\min}^{1/2}}{T_{\text{BG}}^3}. \end{aligned} \quad (\text{D7})$$

For $T \ll \Omega_{\min}$, on the other hand, the effective integration range is $k'_1 \lesssim T/c, |k'_2| \lesssim \sqrt{T\Omega_{\min}/c^2}$. Within this range, one may approximate $(\kappa + q_{\parallel})^2 + k_x^2 \approx \kappa^2 \sim \Omega_{\min}\varepsilon/cv$. To estimate the integral, we set $k'_1 \sim T/c, k'_2 \sim \sqrt{\Omega_{\min}/c^2}, q_{\parallel} \sim \Omega_{\min}/c$, and multiply with the integration volume, which is $\sim (T/c)^{3/2} (\Omega_{\min}/c)^{1/2}$. This gives the estimate

$$\begin{aligned} \Gamma_{\mathbf{k}_{\parallel}}^{(bs)} &\sim \frac{g_0^2}{vc\rho_M} (T/c)^{3/2} (\Omega_{\min}/c)^{1/2} \sqrt{\frac{\Omega_{\min}\varepsilon}{cv}} (\Omega_{\min}/c)^2 e^{-\Omega_{\min}/T} \sqrt{\frac{c\varepsilon}{vT}} \frac{T\varepsilon}{cv} \left(\frac{cv}{\Omega_{\min}\varepsilon} \right)^2 \\ &\sim \Gamma_0 \frac{\Omega_{\min} T^2}{T_{\text{BG}}^3} e^{-\Omega_{\min}/T}. \end{aligned} \quad (\text{D8})$$

Appendix E: Hall response

We here briefly discuss the Hall response. The presence of a net current along the chiral (\hat{y}) direction carried by Fermi-arc surface states comes with a finite Hall voltage V_{\perp} . Comparing Eqs. (3.18) and (3.19), and using $n_{\text{FA}}(\varepsilon)v_y^{(s)\pm} \sim \pm k_W$, we estimate

$$eV_{\perp} \sim \frac{J^{(s)+} - J^{(s)-}}{k_W}. \quad (\text{E1})$$

As a result, the Hall voltage is given by

$$eV_{\perp} \sim \frac{\sigma_{yy}^{(s)}}{k_W} E_y. \quad (\text{E2})$$

There is no transverse response for an electric field applied along the \hat{z} direction.

[1] P. Hosur and X. Qi, C. R. Physique **14**, 857 (2013).

[2] A. A. Burkov, J. Phys.: Cond. Matt. **27**, 113201 (2015).

[3] A. A. Burkov, Nat. Materials **15**, 1145 (2016).

- [4] B. Yan and C. Felser, *Ann. Rev. Condens. Matt. Phys.* **8**, 337 (2017).
- [5] M. Z. Hasan, S. Y. Xu, I. Belopolski, and S. M. Huang, *Ann. Rev. Condens. Matt. Phys.* **8**, 289 (2017).
- [6] N. P. Armitage, E. J. Mele, and A. Vishwanath, *Rev. Mod. Phys.* **90**, 015001 (2018).
- [7] A. A. Burkov, *Ann. Rev. Condens. Matt. Phys.* **9**, 359 (2018).
- [8] H. Nielsen and M. Ninomiya, *Nucl. Phys. B* **185**, 20 (1981).
- [9] S. L. Adler, *Phys. Rev.* **177**, 2426 (1969).
- [10] J. S. Bell and R. Jackiw, *Nuovo Cim. A* **60**, 47 (1969).
- [11] A. A. Zyuzin and A. A. Burkov, *Phys. Rev. B* **86**, 115133 (2012).
- [12] P. Baireuther, J. A. Hutasoit, J. Tworzydło, and C. W. J. Beenakker, *New J. Phys.* **18**, 045009 (2016).
- [13] D. T. Son and B. Z. Spivak, *Phys. Rev. B* **88**, 104412 (2013).
- [14] A. A. Burkov, *Phys. Rev. Lett.* **113**, 187202 (2014).
- [15] E. V. Gorbar, V. A. Miransky, and I. A. Shovkovy, *Phys. Rev. B* **89**, 085126 (2014).
- [16] B. Z. Spivak and A. V. Andreev, *Phys. Rev. B* **93**, 085107 (2016).
- [17] A. V. Andreev and B. Z. Spivak, *Phys. Rev. Lett.* **120**, 026601 (2018).
- [18] H. Ishizuka and N. Nagaosa, *Phys. Rev. B* **99**, 115205 (2019).
- [19] P. Goswami and S. Tewari, *Phys. Rev. B* **88**, 245107 (2013).
- [20] M. M. Vazifeh and M. Franz, *Phys. Rev. Lett.* **111**, 027201 (2013).
- [21] X. Wan, A. M. Turner, A. Vishwanath, and S. Y. Savrasov, *Phys. Rev. B* **83**, 205101 (2011).
- [22] P. Hosur, S. A. Parameswaran, and A. Vishwanath, *Phys. Rev. Lett.* **108**, 046602 (2012).
- [23] F. D. M. Haldane, (2014), arXiv:1401.0529.
- [24] E. V. Gorbar, V. A. Miransky, I. A. Shovkovy, and P. O. Sukhachov, *Phys. Rev. B* **93**, 235127 (2016).
- [25] J. H. Wilson, J. H. Pixley, D. A. Huse, G. Refael, and S. Das Sarma, *Phys. Rev. B* **97**, 235108 (2018).
- [26] G. Resta, S.-T. Pi, X. Wan, and S. Y. Savrasov, *Phys. Rev. B* **97**, 085142 (2018).
- [27] V. Dwivedi, *Phys. Rev. B* **97**, 064201 (2018).
- [28] M. Breitzkreiz and P. W. Brouwer, *Phys. Rev. Lett.* **123**, 066804 (2019).
- [29] E. V. Gorbar, V. A. Miransky, I. A. Shovkovy, and P. O. Sukhachov, *Phys. Rev. B* **99**, 155120 (2019).
- [30] U. Chattopadhyay, L. Shi, B. Zhang, J. C. W. Song, and Y. D. Chong, *Phys. Rev. Lett.* **122**, 066602 (2019).
- [31] D. K. Mukherjee, D. Carpentier, and M. O. Goerbig, *Phys. Rev. B* **100**, 195412 (2019).
- [32] J. Behrends, S. Roy, M. H. Kolodrubetz, J. H. Bardarson, and A. G. Grushin, *Phys. Rev. B* **99**, 140201 (2019).
- [33] G. Chen, O. Zilberberg, and W. Chen, *Phys. Rev. B* **101**, 125407 (2020).
- [34] G. Murthy, H. A. Fertig, and E. Shimshoni, *Phys. Rev. Research* **2**, 013367 (2020).
- [35] H. Li, H. Liu, H. Jiang, and X. C. Xie, *Phys. Rev. Lett.* **125**, 036602 (2020).
- [36] N. Bovenzi, M. Breitzkreiz, T. E. O'Brien, J. Tworzydło, and C. W. J. Beenakker, *New J. Phys.* **20**, 023023 (2018).
- [37] K.-Y. Yang, Y.-M. Lu, and Y. Ran, *Phys. Rev. B* **84**, 075129 (2011).
- [38] L. X. Yang, Z. K. Liu, Y. Sun, H. Peng, H. F. Yang, T. Zhang, B. Zhou, Y. Zhang, Y. F. Guo, M. Rahn, D. Prabhakaran, Z. Hussain, S.-K. Mo, C. Felser, B. Yan, and Y. L. Chen, *Nat. Physics* **11**, 728 (2015).
- [39] H. Weng, C. Fang, Z. Fang, B. A. Bernevig, and X. Dai, *Phys. Rev. X* **5**, 011029 (2015).
- [40] S.-Y. Xu, I. Belopolski, N. Alidoust, M. Neupane, G. Bian, C. Zhang, R. Sankar, G. Chang, Z. Yuan, C. C. Lee, S.-M. Huang, H. Zheng, J. Ma, D. S. Sanchez, B. Wang, A. Bansil, F. Chou, P. P. Shibayev, H. Lin, S. Jia, and M. Z. Hasan, *Science* **349**, 613 (2015).
- [41] X. Huang, L. Zhao, Y. Long, P. Wang, D. Chen, Z. Yang, H. Liang, M. Xue, H. Weng, Z. Fang, X. Dai, and G. Chen, *Phys. Rev. X* **5**, 031023 (2015).
- [42] B. Q. Lv, H. M. Weng, B. B. Fu, X. P. Wang, H. Miao, J. Ma, P. Richard, X. C. Huang, L. X. Zhao, G. F. Chen, Z. Fang, X. Dai, T. Qian, and H. Ding, *Phys. Rev. X* **5**, 031013 (2015).
- [43] B. Q. Lv, N. Xu, H. M. Weng, J. Z. Ma, P. Richard, X. C. Huang, L. X. Zhao, G. F. Chen, C. E. Matt, F. Bisti, and et al., *Nat. Physics* **11**, 724 (2015).
- [44] H. Inoue, A. Gyenis, Z. Wang, J. Li, S. W. Oh, S. Jiang, N. Ni, B. A. Bernevig, and A. Yazdani, *Science* **351**, 1184 (2016).
- [45] H. F. Yang, L. X. Yang, Z. K. Liu, Y. Sun, C. Chen, H. Peng, M. Schmidt, D. Prabhakaran, B. A. Bernevig, C. Felser, B. H. Yan, and Y. L. Chen, *Nat. Comm.* **10**, 3478 (2019).
- [46] C.-H. Min, H. Bentmann, J. N. Neu, P. Eck, S. Moser, T. Figgemeier, M. Ünzelmann, K. Kissner, P. Lutz, R. J. Koch, C. Jozwiak, A. Bostwick, E. Rotenberg, R. Thomale, G. Sangiovanni, T. Siegrist, D. Di Sante, and F. Reinert, *Phys. Rev. Lett.* **122**, 116402 (2019).
- [47] D. F. Liu, A. J. Liang, E. K. Liu, Q. N. Xu, Y. W. Li, C. Chen, D. Pei, W. J. Shi, S. K. Mo, P. Dudin, T. Kim, C. Cacho, G. Li, Y. Sun, L. X. Yang, Z. K. Liu, S. S. P. Parkin, C. Felser, and Y. L. Chen, *Science* **365**, 1282 (2019).
- [48] N. Morali, R. Batabyal, P. K. Nag, E. Liu, Q. Xu, Y. Sun, B. Yan, C. Felser, N. Avraham, and H. Beidenkopf, *Science* **365**, 1286 (2019).
- [49] P. Hosur, *Phys. Rev. B* **86**, 195102 (2012).
- [50] C.-Z. Li, A.-Q. Wang, C. Li, W.-Z. Zheng, A. Brinkman, D.-P. Yu, and Z.-M. Liao, *Nat. Commun.* **11**, 1150 (2020).
- [51] A. C. Potter, I. Kimchi, and A. Vishwanath, *Nat. Commun.* **5**, 5161 (2014).
- [52] S. A. Parameswaran, T. Grover, D. A. Abanin, D. A. Pesin, and A. Vishwanath, *Phys. Rev. X* **4**, 031035 (2014).
- [53] C. Shekhar, A. K. Nayak, Y. Sun, M. Schmidt, M. Nicklas, I. Leermakers, U. Zeitler, Y. Skourski, J. Wosnitzer, Z. Liu, Y. Chen, W. Schnelle, H. Borrmann, Y. Grin, C. Felser, and B. Yan, *Nat. Physics* **11**, 645 (2015).
- [54] C. Zhang, Z. Ni, J. Zhang, X. Yuan, Y. Liu, Y. Zou, Z. Liao, Y. Du, A. Narayan, H. Zhang, T. Gu, X. Zhu, L. Pi, S. Sanvito, X. Han, J. Zou, Y. Shi, X. Wan, S. Y. Savrasov, and F. Xiu, *Nat. Materials* **18**, 482 (2019).
- [55] J. Xiang, S. Hu, Z. Song, M. Lv, J. Zhang, L. Zhao, W. Li, Z. Chen, S. Zhang, J.-T. Wang, Y.-f. Yang, X. Dai, F. Steglich, G. Chen, and P. Sun, *Phys. Rev. X* **9**, 031036 (2019).

- [56] M. Burrello, E. Guadagnini, L. Lepori, and M. Mintchev, Phys. Rev. B **100**, 155131 (2019).
- [57] A. A. Burkov and L. Balents, Phys. Rev. Lett. **107**, 127205 (2011).
- [58] E. Liu, Y. Sun, N. Kumar, L. Muechler, A. Sun, L. Jiao, S.-Y. Yang, D. Liu, A. Liang, Q. Xu, and et al., Nat. Physics **14**, 1125 (2018).
- [59] Q. Wang, Y. Xu, R. Lou, Z. Liu, M. Li, Y. Huang, D. Shen, H. Weng, S. Wang, and H. Lei, Nat. Commun. **9**, 3681 (2018).
- [60] X. Chen, M. Wang, C. Gu, S. Wang, Y. Zhou, C. An, Y. Zhou, B. Zhang, C. Chen, Y. Yuan, M. Qi, L. Zhang, H. Zhou, J. Zhou, Y. Yao, and Z. Yang, Phys. Rev. B **100**, 165145 (2019).
- [61] J. Shen, Q. Yao, Q. Zeng, H. Sun, X. Xi, G. Wu, W. Wang, B. Shen, Q. Liu, and E. Liu, Phys. Rev. Lett. **125**, 086602 (2020).
- [62] P. M. Perez-Piskunow, N. Bovenzi, A. R. Akhmerov, and M. Breitenkreiz, SciPost Phys. **11**, 46 (2021).
- [63] M. Buchhold, S. Diehl, and A. Altland, Phys. Rev. Lett. **121**, 215301 (2018).
- [64] M. Buchhold, S. Diehl, and A. Altland, Phys. Rev. B **98**, 205134 (2018).
- [65] R.-J. Slager, V. Juričić, and B. Roy, Phys. Rev. B **96**, 201401 (2017).
- [66] H. Shapourian and T. L. Hughes, Phys. Rev. B **93**, 075108 (2016).
- [67] C. Z. Chen, J. Song, H. Jiang, Q.-f. Sun, Z. Wang, and X. C. Xie, Phys. Rev. Lett. **115**, 246603 (2015).
- [68] A. Westström and T. Ojanen, Phys. Rev. X **7**, 041026 (2017).
- [69] R. Lundgren and G. A. Fiete, Phys. Rev. B **92**, 125139 (2015).
- [70] Z. Song, J. Zhao, Z. Fang, and X. Dai, Phys. Rev. B **94**, 214306 (2016).
- [71] P. Rinkel, P. L. S. Lopes, and I. Garate, Phys. Rev. Lett. **119**, 107401 (2017).
- [72] D. Liu and J. Shi, Phys. Rev. Lett. **119**, 075301 (2017).
- [73] J. S. Gordon and H. Y. Kee, Phys. Rev. B **97**, 195106 (2018).
- [74] P. Rinkel, P. L. S. Lopes, and I. Garate, Phys. Rev. B **99**, 144301 (2019).
- [75] J. Coulter, G. B. Osterhoudt, C. A. C. Garcia, Y. Wang, V. M. Plisson, B. Shen, N. Ni, K. S. Burch, and P. Narang, Phys. Rev. B **100**, 220301 (2019).
- [76] K. Zhang, X. Pang, T. Wang, F. Han, S.-L. Shang, N. T. Hung, A. R. T. Nugraha, Z.-K. Liu, M. Li, R. Saito, and S. Huang, Phys. Rev. B **101**, 014308 (2020).
- [77] P. Hein, S. Jauernik, H. Erk, L. Yang, Y. Qi, Y. Sun, C. Felser, and M. Bauer, Nat. Commun. **11**, 2613 (2020).
- [78] G. B. Osterhoudt, Y. Wang, C. A. C. Garcia, V. M. Plisson, J. Gooth, C. Felser, P. Narang, and K. S. Burch, Phys. Rev. X **11**, 011017 (2021).
- [79] S. Xue, T. Zhang, C. Yi, S. Zhang, X. Jia, L. H. Santos, C. Fang, Y. Shi, X. Zhu, and J. Guo, Phys. Rev. B **100**, 195409 (2019).
- [80] T. Nguyen, F. Han, N. Andrejevic, R. Pablo-Pedro, A. Apte, Y. Tsurimaki, Z. Ding, K. Zhang, A. Alatas, E. E. Alp, S. Chi, J. Fernandez-Baca, M. Matsuda, D. A. Tennant, Y. Zhao, Z. Xu, J. W. Lynn, S. Huang, and M. Li, Phys. Rev. Lett. **124**, 236401 (2020).
- [81] S. Yue, B. Deng, Y. Liu, Y. Quan, R. Yang, and B. Liao, Phys. Rev. B **102**, 235428 (2020).
- [82] F. Laliberté, F. Bélanger, N. L. Nair, J. G. Analytis, M.-E. Boulanger, M. Dion, L. Taillefer, and J. A. Quilliam, Phys. Rev. B **102**, 125104 (2020).
- [83] S.-B. Zhang and J. Zhou, Phys. Rev. B **101**, 085202 (2020).
- [84] S. Sengupta, M. N. Y. Lhachemi, and I. Garate, Phys. Rev. Lett. **125**, 146402 (2020).
- [85] O. Antebi, D. A. Pesin, A. V. Andreev, and R. Ilan, Phys. Rev. B **103**, 214309 (2021).
- [86] P. O. Sukhachov and L. I. Glazman, Phys. Rev. B **103**, 214310 (2021).
- [87] R. Okugawa and S. Murakami, Phys. Rev. B **89**, 235315 (2014).
- [88] L. D. Landau, E. M. Lifshitz, A. M. Kosevich, J. B. Sykes, L. P. Pitaevskii, and W. H. Reid, *Theory of Elasticity*, Course of theoretical physics (Elsevier Science, 1986).
- [89] N. Bannov, V. Mitin, and M. Stroschio, physica status solidi (b) **183**, 131 (1994).
- [90] S. Giraud, A. Kundu, and R. Egger, Phys. Rev. B **85**, 035441 (2012).
- [91] C. A. C. Garcia, D. M. Nenno, G. Varnavides, and P. Narang, Phys. Rev. Materials **5**, L091202 (2021).
- [92] J. Behrends, A. G. Grushin, T. Ojanen, and J. H. Bardarson, Phys. Rev. B **93**, 075114 (2016).
- [93] E. Witten, Nuovo Cim. Riv. Ser. **39**, 313 (2016).
- [94] M. Erementchouk and P. Mazumder, Phys. Rev. B **97**, 035429 (2018).
- [95] A. De Martino, K. Dorn, F. Buccheri, and R. Egger, Phys. Rev. B **104**, 155425 (2021).
- [96] B. Peng, H. Zhang, H. Shao, H. Lu, D. W. Zhang, and H. Zhu, Nano Energy **30**, 225 (2016).
- [97] I. Sklyadneva, R. Heid, P. M. Echenique, and E. V. Chulkov, Phys. Rev. B **103**, 024303 (2021).
- [98] N. Bannov, V. Aristov, V. Mitin, and M. A. Stroschio, Phys. Rev. B **51**, 9930 (1995).
- [99] B. A. Auld, *Acoustic fields and waves in solids*, A Wiley-Interscience publication, Vol. 2 (Wiley, 1973).
- [100] S. Giraud and R. Egger, Phys. Rev. B **83**, 245322 (2011).
- [101] M. N. Chernodub and M. A. H. Vozmediano, Phys. Rev. Res. **1**, 032040 (2019).
- [102] H. Zhu, J. Yi, M.-Y. Li, J. Xiao, L. Zhang, C.-W. Yang, R. A. Kaindl, L.-J. Li, Y. Wang, and X. Zhang, Science **359**, 579 (2018).
- [103] Z. Song and X. Dai, Phys. Rev. X **9**, 021053 (2019).
- [104] A. Cortijo, Y. Ferreirós, K. Landsteiner, and M. A. H. Vozmediano, Phys. Rev. Lett. **115**, 177202 (2015).
- [105] A. Cortijo, D. Kharzeev, K. Landsteiner, and M. A. H. Vozmediano, Phys. Rev. B **94**, 241405 (2016).
- [106] V. Arjona and M. A. H. Vozmediano, Phys. Rev. B **97**, 201404 (2018).
- [107] S. Heidari and R. Asgari, Phys. Rev. B **101**, 165309 (2020).
- [108] H. Shapourian, T. L. Hughes, and S. Ryu, Phys. Rev. B **92**, 165131 (2015).
- [109] R. G. Pereira, F. Buccheri, A. De Martino, and R. Egger, Phys. Rev. B **100**, 035106 (2019).
- [110] P. Vogl, Phys. Rev. B **13**, 694 (1976).
- [111] G. D. Mahan, *Many-Particle Physics*, Physics of Solids and Liquids (Springer US, 2000).
- [112] N. W. Ashcroft and N. D. Mermin, *Solid State Physics* (Saunders College, Philadelphia, 1976).

- [113] J. Buckeridge, D. Jevdokimovs, C. R. A. Catlow, and A. A. Sokol, Phys. Rev. B **93**, 125205 (2016).
- [114] Y. Luo, R. D. McDonald, P. F. S. Rosa, B. Scott, N. Wakeham, N. J. Ghimire, E. D. Bauer, J. D. Thompson, and F. Ronning, Sci. Rep. **6**, 27294 (2016).
- [115] N. Ramakrishnan, M. Milletari, and S. Adam, Phys. Rev. B **92**, 245120 (2015).